

Profit from the Eagle Advantage®

Specification Sheet

Short Form Specifications

Eagle Spec-Bar® Corner Workboard, model Heavy gauge type 304 stainless steel construction. Stainless steel removable perforated insert, drain and mounting clips.



inner corner workboard



Spec-Bar® **Corner Workboards**

MODELS:	
□ ICWB-19/19	□ 900CWB-19
☐ ICWB-19/24L	□ 901CWB-19
□ <i>ICWB-19/24R</i>	□ 450CWB-19
□ <i>ICWB-19/30L</i>	□ 451CWB-19
□ <i>ICWB-19/30R</i>	□ 900CWB-24
□ ICWB-24/24	□ 901CWB-24
□ <i>ICWB-24/30L</i>	□450CWB-24
□ <i>ICWB-24/30R</i>	□ 451CWB-24

Design and Construction Features

- Constructed of all type 304 stainless steel for strength and corrosion resistance.
- Backsplash, front panel, drain pans and perforated inserts are 20 gauge stainless steel.
- Includes removable stainless steel perforated insert.
- Drains are 1½" (38mm) I.P.S. threaded with nut and washer.
- Mounting clips included.
- Side and leg set available when corner workboard will not be attached to adjoining Spec-Bar® underbar equipment.



outer corner workboard

Options / Accessories

☐ Side and leg set *

* Includes leg channel and stainless steel crossbraced leg assembly. To order, add suffix "-LC". Example: ICWB-19/19-LC Two sets available to created freestanding unit. To order, add suffix "-2LC". Example: ICWB-19/19-2LC

EAGLE GROUP

100 Industrial Boulevard, Clayton, DE 19938-8903 USA Phone: 302-653-3000 • Fax: 302-653-2065

www.eaglegrp.com

Foodservice Division: Phone 800-441-8440 MHC/Retail Display Divisions: Phone 800-637-5100

For custom configuration or fabrication needs, contact our SpecFAB® Division. Phone: 302-653-3000 • Fax: 302-653-3091 • e-mail: specfab@eaglegrp.com





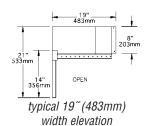


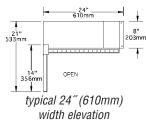
EG40.30 Rev. 10/11



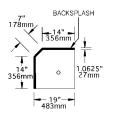
Item No.:	
Project No.:	
S.I.S. No.:	

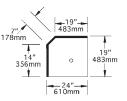
Spec-Bar® **Corner Workboards**



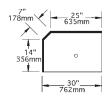


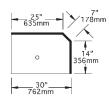
Corner Workboards to fit 19" (483mm) underbar equipment











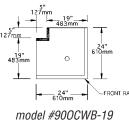
model #ICWB-19/19

model #ICWB-19/24L

model #ICWB-19/24R

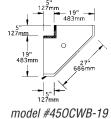
model #ICWB19/30L

model #ICWB-19/30R



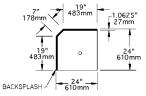


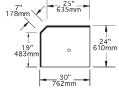
model #90ICWB-19

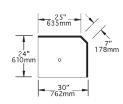


model #45ICWB-19

Corner Workboards to fit 24" (610mm) underbar equipment







model #ICWB-24/24

model #ICWB-24/30L

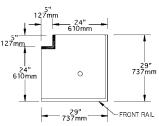
model #ICWB24/30R

5" 127mm

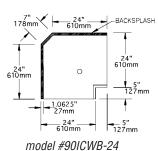
24" 610mm

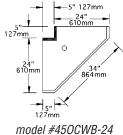
27mm

29" 737mm



model #900CWB-24





model #45ICWB-24

34" -864mm

EAGLE GROUP 100 Industrial Boulevard, Clayton, DE 19938-8903 USA

Phone: 302-653-3000 • Fax: 302-653-2065

www.eaglegrp.com

Foodservice Division: Phone 800-441-8440 MHC/Retail Display Divisions: Phone 800-637-5100

Printed in U.S.A. ©2011 by Eagle Group Rev. 10/11