

FABRICATED SERVICE & MOP SINKS

9-OP-40DF Shown



9-OP-20 Shown





Notched Out Front Allows Ease of Emptying Mop Bucket



Fabricated Bowls are Welded Together at the Seams

 Item #: ______ Qty #: _____

 Model #: ______

 Project #: ______

FLOOR UNITS

FEATURES:

Floor mounted unit eliminates the need of lifting heavy containers.

Tile edge furnished on the rear.

Bowls rectangular in design for increased capacity.

K-16 Free Flow Drain is included with each mop sink.

CONSTRUCTION:

All TIG welded.

Welded areas blended to match adjacent surfaces and to a satin finish.

MATERIAL:

- 16 Gauge type "304" series stainless steel sink bowl.
- 18 Gauge type "304" series stainless steel sink apron.

STANDING UNITS

FEATURES:

Leg mounted design. High back splash.

9-OP-40 Shown

3 1/2" Basket Drain Inlcuded

CONSTRUCTION:

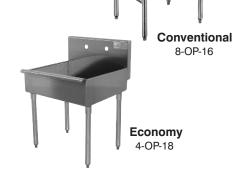
All TIG welded.

Welded areas blended to match adjacent surfaces and to a satin finish.

MATERIAL:

4-OP-18 - Heavy gauge type "304" series stainless steel.

8-OP-16 - 18 gauge type "304" series stainless steel.





16" HIGH SIDE & BACK SPLASHES FOR 9-OP SERIES MOP SINKS

16 Gauge, 300 Series Stainless Steel Available with Back & Left Side, Back & Right Side or Back & Both Sides (Mounting Hardware Included)

		Height Above
MODEL	Fits Units:	Finished Floor (A.F.F.)
K-288LorR	9-OP-20	26"
	9-OP-40	32"
K-290LorR	9-OP-28	26"
	9-OP-48	32"
Splashes Available on All 3 Sides		
K-298	9-OP-20	26"
	9-OP-40	32"
K-299	9-OP-28	26"
	9-OP-48	32"

SERVICE & MOP SINK ACCESSORIES



MOP DRAINAGE TRAY

- 16 Gauge, 300 Series Stainless Steel
- Includes Cast 1/2" Drain & Plastic Hose
- Wall Mounted (Hardware not Included)
- 2" Tray Height with 6" Rear Splash (Overall Height)

MODEL L x W x H Wt. K-243 32" x 4" x 6" 13 lbs.





K-16 FLOOR MOP SINK REPLACEMENT DRAIN







UTILITY SHELF - 8"WIDE

*Does not meet Federal Lead Free Standards as it is not intended for potable water.



Customer Service Available To Assist You 1-800-645-3166 8:30 am - 8:00 pm E.S.T.

Email Orders To: customer@advancetabco.com. For Smart Fabrication™ Quotes, Email To: smartfab@advancetabco.com or Fax To: 631-586-2933

NEW YORK Fax: (631) 242-6900 **GEORGIA** Fax: (770) 775-5625


TEXAS Fax: (972) 932-4795

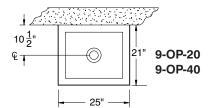
NEVADA

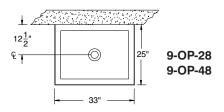
Fax: (775) 972-1578

TOL Overall: ± .500" Interior: ± .250"

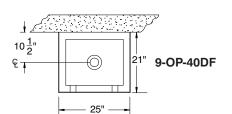
SUGGESTED INSTALLATION

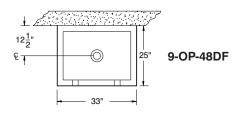






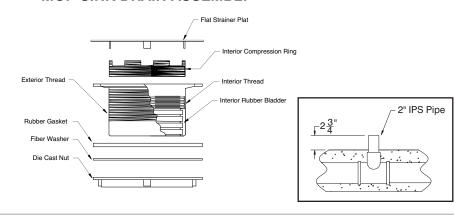
9-OP-20: 16" x 20" x 6" Bowl with 10" Overall Height. Wt. 26 lbs.
9-OP-28: 20" x 28" x 6" Bowl with 10" Overall Height. Wt. 35 lbs.
9-OP-40: 16" x 20" x12" Bowl with 16" Overall Height. Wt. 45 lbs.
9-OP-48: 20" x 28" x 12" Bowl with 16" Overall Height. Wt. 63 lbs.

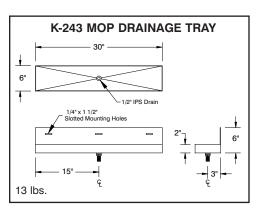


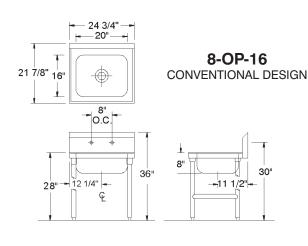


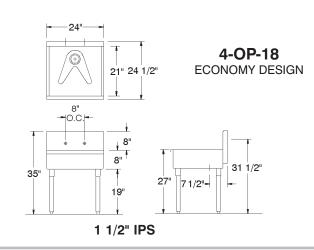
9-OP-40DF: 16" x 20" x12" Bowl with 16" Overall Height. **Wt. 45 lbs. 9-OP-48DF:** 20" x 28" x 12" Bowl with 16" Overall Height. **Wt. 63 lbs.**

MOP SINK DRAIN ASSEMBLY











ADVANCE TABCO is constantly engaged in a program of improving our products. Therefore, we reserve the right to change specifications without prior notice.