



STAINLESS STEEL ADJUSTABLE DOUBLE OVERSHELF WITH 6" OFFSET



Cantilevered Edge



CDS shelving includes adjustable hex Leg Gusset Installation

Item #:	Qty #:
<i>Model</i> #:	
Project #:	

L	18" Wide	Wt
36"	CDS-18-36	39 lbs.
48"	CDS-18-48	55 lbs.
60"	CDS-18-60	71 lbs.
72"	CDS-18-72	87 lbs.
84"	CDS-18-84	103 lbs.
96"	CDS-18-96*	119 lbs.
108"	CDS-18-108*	135 lbs.
120"	CDS-18-120*	155 lbs.
132"	CDS-18-132*	175 lbs.
144"	CDS-18-144*	195 lbs.

^{* 96&}quot; or Longer Include 3 Sets of Legs

FEATURES:

18" wide fully adjustable shelving. Includes four 1 5/8" Stainless Steel Heavy Duty Posts. Gussets feature Hex Leg Gusset Lock & Set Screw.

CONSTRUCTION:

All TIG welded.

Exposed surfaces polished to a satin finish.

MATERIAL:

All Shelves are 18 gauge type "430" stainless steel. Holes are required in Table Top.

MODIFICATIONS:

Use **TA-47** for special mounting hardware to easily add to existing tables. (for special modifications, consult factory)

Use TA-99 for 16 Gauge, 304 Stainless Steel Upgrade.



Customer Service Available To Assist You 1-800-645-3166 8:30 am - 8:00 pm E.S.T.

Email Orders To: customer@advancetabco.com. For Smart Fabrication™ Quotes, Email To: smartfab@advancetabco.com or Fax To: 631-586-2933

NEW YORK Fax: (631) 242-6900 **GEORGIA** Fax: (770) 775-5625

TEXAS

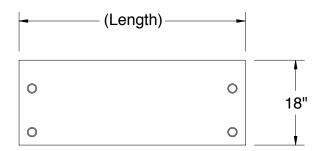
NEVADA

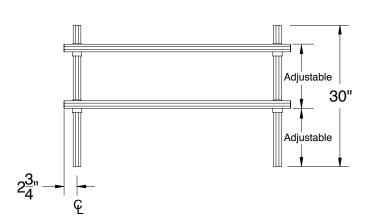
Fax: (972) 932-4795 Fax: (775) 972-1578

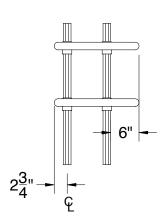
TOL ± .500" ALL DIMENSIONS ARE TYPICAL

CDS SERIES: DOUBLE DECK TABLE MOUNTED WITH 6" OFFSET

Specify location. Front, Center or Rear. Rear 1 1/2" Turn-Up is Available. Specify if Required.









Rubber Expander Table Mounting Hardware Included

