

DISHTABLE SHELVING (S)

SORTING SHELVES





TRADITIONAL DESIGN

FEATURES:

A solid die formed wall mounted rack shelf with solid end brackets.

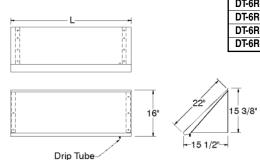
CONSTRUCTION:

TIG-welded with exposed areas blended to a satin finish.

MATERIAL:

Brackets are 16 gauge type 300 series stainless steel.

Shelf is 16 gauge type 300 series stainless steel.



MODEL #	Racks	L	Wt
DT-6R-11	1	22"	20 lbs.
DT-6R-12	2	42"	30 lbs.
DT-6R-13	3	62"	40 lbs.
DT-6R-14	4	82"	50 lbs.
15 3/8"			

KD TUBULAR DESIGN

FEATURES:

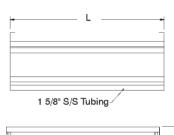
A dual purpose open tubular design wall mounted rack shelf with solid end brackets bolted in field. Unit completely knock down.

CONSTRUCTION:

No welds. Unit is supplied with assembly hardware.

MATERIAL:


Brackets are 16 gauge type 300 series stainless steel. Tubing is 1 5/8" diameter stainless steel 18 gauge tubing. Stainless steel bolts (included).



OT-6R-24	4	82"	38 lbs.
_			
	J		

1

2





MODEL#

DT-6R-21

DT-6R-22

DT-6R-23



Customer Service Available To Assist You 1-800-645-3166 8:30 am - 8:00 pm E.S.T.

Email Orders To: customer@advancetabco.com. For Smart Fabrication™ Quotes, Email To: smartfab@advancetabco.com or Fax To: 631-586-2933

NEW YORK Fax: (631) 242-6900 **GEORGIA** Fax: (770) 775-5625

TEXAS Fax: (972) 932-4795 **NEVADA** Fax: (775) 972-1578

Wt

23 lbs.

22" 15 lbs.

62" 30 lbs.

42"



DISHTABLE SHELVING (S)



DOUBLE SIDED SLANT RACK SHELF

MODEL #	Qty.
DTA-79	




TABLE MOUNTED TUBULAR RACK SHELF DOUBLE SIDED DESIGN

Mounts to backsplash and end roll of dishtable

FEATURES:

A dual purpose double sided open tubular design table mounted rack shelf with solid ends.

CONSTRUCTION:

Factory assembled for ease of Installation.

Mounts to dishtable with stainless steel bolts (included).

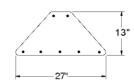
MATERIAL:

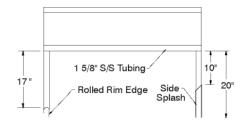
Side Plates are 14 gauge type 304 series stainless steel.

Tubing is 1 5/8" diameter 18 gauge type 300 stainless steel tubing.

DTA-79

Minimum Length 48"





9' AND LONGER HAVE CENTER SUPPORT

Shelf shipped separated from table to reduce freight costs and chance of shipping damage.

Stainless Steel Undershelves



FEATURES:

Stainless steel construction featuring the adjustable die cast leg clamp.

CONSTRUCTION:

No welds. Shelf completely die formed.

MATERIAL:

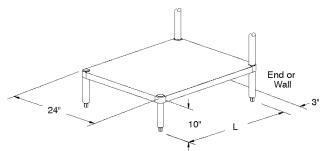
Stainless steel.

UNDERSHELVES

MODEL #	L	Wt.
DTA-SS-18	18"	15 lbs.
DTA-SS-24	24"	18 lbs.
DTA-SS-30	30"	24 lbs.
DTA-SS-42	42"	33 lbs.
DTA-SS-54	54"	42 lbs.
DTA-SS-66	66"	50 lbs.
DTA-SS-78	78"	60 lbs.

Shelving is Reversible (Left or Right)

Size Undershelf to be at least 6" shorter than dishtable.





ADVANCE TABCO is constantly engaged in a program of improving our products. Therefore, we reserve the right to change specifications without prior notice.