

STAINLESS STEEL DISHTABLES





Item #: _____ Otv #: _ Model #:____ Project #:___

14 ga. 304 Series Stainless Steel Top. **Spec-Line:**

16 ga. 304 Stainless Steel Legs Stainless Steel Legs with Welded Cross Bracing & Stainless Steel Bullet Feet.

UPGRADED! 16 ga. 304 Series Stainless Steel Top.

16 ga. 304 Stainless Steel Legs Stainless Steel Legs Standard: with Welded Cross Bracing & Stainless Steel Bullet Feet.

Super Saver: 16 ga. 304 Series Stainless Steel Top.

Galvanized Legs with Plastic Bullet Feet.

10-1/2" EXTRA LARGE **Bold Looking Backsplash** with 2" return and tile edge



FEATURES:

Tile edge for ease of installation.

STANDARD & SUPERSAVER SOIL section features 5" deep sink bowl.

SPEC-LINE SOIL section features 8" deep sink bowl.

Dishtable system consists of SOIL and CLEAN sections. Table is furnished with 10-1/2" splash with a 2" return.

CONSTRUCTION:

All TIG welded.

Welded areas blended to match adjacent surfaces and to a satin finish. Stainless Steel Gussets welded to a stainless steel support channel.

MECHANICAL:

Faucet holes in SPLASH punched on 8" centers, faucet not included. Waste drain is 1 1/2" IPS basket type and is included.

16 Gauge 304

| ACCESSORIES | Model # | Qty |
|-------------|---------|-----|
| Faucet | | |
| Wall Shelf | | |
| Undershelf | | |
| | | |

Nominal sizing on all dishtables for ease of installation.

| | | 16 Ga. Stainless Steel Legs | Stainless Steel Legs | Galvanized Legs | |
|-----------------|------|-----------------------------|----------------------|-------------------|----------------|
| Nominal Size | "L" | SPEC-LINE | STANDARD | SUPER SAVER | Approx. Wt. |
| 4 Ft. | 47" | DTS-D30-48L or R | DTS-D70-48L or R | DTS-D60-48L or R | 180 lbs. |
| 5 Ft. | 59" | DTS-D30-60L or R | DTS-D70-60L or R | DTS-D60-60L or R | 205 lbs. |
| 6 Ft. | 71" | DTS-D30-72L or R | DTS-D70-72L or R | DTS-D60-72L or R | 230 lbs. |
| 7 Ft. | 83" | DTS-D30-84L or R | DTS-D70-84L or R | DTS-D60-84L or R | 240 lbs. |
| 8 Ft. | 95" | DTS-D30-96L or R | DTS-D70-96L or R | DTS-D60-96L or R | 255 lbs. |
| 9 Ft. | 107" | DTS-D30-108L or R | DTS-D70-108L or R | DTS-D60-108L or R | 320 lbs. |
| 10 Ft. | 119" | DTS-D30-120L or R | DTS-D70-120L or R | DTS-D60-120L or R | 380 lbs. |
| 12 Ft. | 143" | DTS-D30-144L or R | DTS-D70-144L or R | DTS-D60-144L or R | 390 lbs. |

16 Gauge 304



Customer Service Available To Assist You 1-800-645-3166 8:30 am - 8:00 pm E.S.T.

Email Orders To: customer@advancetabco.com. For Smart Fabrication™ Quotes, Email To: smartfab@advancetabco.com or Fax To: 631-586-2933

NEW YORK Fax: (631) 242-6900

GEORGIA Fax: (770) 775-5625

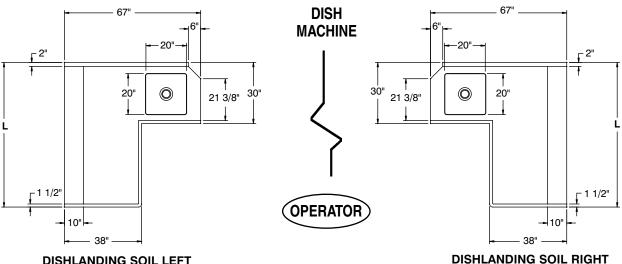
14 Gauge 304

TEXAS Fax: (972) 932-4795

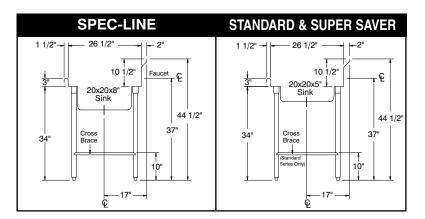
NEVADA Fax: (775) 972-1578 TOL ± .500" ALL DIMENSIONS ARE TYPICAL

MACHINE COMPATIBILITY CHART TO ENSURE PROPER FIT

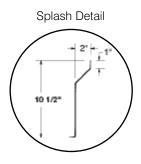
Dish Machine Compatibility Chart can be found on our website at www.advancetabco.com under "Product Support"



DISHLANDING SOIL LEFT



CUSTOMIZE YOUR OWN SYSTEM by Ordering Optional Accessories from our PRODUCT & PRICE GUIDE



| Description | SPEC-LINE | STANDARD | SUPER SAVER | |
|-----------------------|-------------------------------------|-----------------|-------------------|--|
| Material | 14 Ga. 304 Series 16 Ga. 304 Series | | 16 Ga. 304 Series | |
| 1 5/8" Dia. Legs | Stainless Steel | Stainless Steel | galvanized | |
| Gussets | Stainless Steel | Stainless Steel | Stainless steel | |
| Bullet Feet (1" adj.) | Stainless Steel | Stainless Steel | Plastic | |
| Cross Bracing | Welded | Welded | Optional | |
| Prerinse Bowl Depth | 8" | 5" | 5" | |
| Prerinse Basket | Included | Optional | Optional | |

