

ECONOMY DISHTABLES SOIL STRAIGHT

16 Gauge, 304 Stainless Steel





Stainless Steel Welded Leg Assembly with Cross Bracing (Standard on S70 Series)

 Item #: ______ Qty #: _____

 Model #: ______

 Project #: ______

FEATURES:

16 ga. 304 Series Stainless Steel Top.

Table is furnished with 10-1/2" Backsplash with a 2" return.

Tile edge for ease of installation.

SOIL section features a 5" deep bowl with 3/4" coved radius. Dishtable system consists of SOIL and CLEAN sections.

\$70 SERIES: Stainless Steel Welded Leg Assembly with Cross Bracing.

Stainless Steel Legs with Stainless Steel Bullet Feet.

\$60 SERIES: Galvanized Legs with Plastic Bullet Feet.

CONSTRUCTION:

All TIG welded.

Welded areas blended to match adjacent surfaces and to a satin finish. Stainless Steel Gussets welded to a stainless steel support channel.

MECHANICAL:

Faucet holes in BACKSPLASH punched on 8" centers, faucet not included. Waste drain is 1-1/2" IPS basket type and is included.

16 Gauge 304 TOP
Galvanized Legs
Plastic Bullet Feet

Nominal sizing for ease of installation.

Nominal Size	"L"	S70 SERIES	S60 SERIES	Approx. Wt.
3 Ft.	36"	DTS-S70-36L or R-X	DTS-S60-36L or R-X	70 lbs.
4 Ft.	48"	DTS-S70-48L or R-X	DTS-S60-48L or R-X	85 lbs.
5 Ft.	60"	DTS-S70-60L or R-X	DTS-S60-60L or R-X	100 lbs.
6 Ft.	72"	DTS-S70-72L or R-X	DTS-S60-72L or R-X	115 lbs.
8 Ft.	96"	DTS-S70-96L or R-X	DTS-S60-96L or R-X	135 lbs.



DTA-100-X
19-1/2" x 19-1/2" x 4"
PRE-RINSE BASKET WITH
WELDED SLIDE BAR



Optional Stainless Steel UNDERSHELF with Die Cast LEG CLAMP

secured to shelf eliminates unsightly nuts & bolts

ACCESSORIES	Model #	Qty
Prerinse Faucet	DTA-53-1X	
Rack Shelf		
Undershelf		
Prerinse Basket with Slide Bar	DTA-100-X	





NEW YORK

(800) 645-3166 Fax: (631) 242-6900 **GEORGIA** (800) 832-1218

(800) 832-1218 Fax: (770) 775-5625 **TEXAS** (800) 527-0353

(800) 527-0353 Fax: (972) 932-4795 NEVADA

(800) 446-8684 Fax: (775) 972-1578

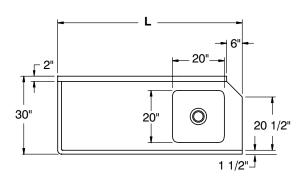
For Assistance with
Smart Modifications & Accessories Call:

1-800-498-6634 Fax: 631-586-2933 smartfab@advancetabco.com

TOL ± .500" ALL DIMENSIONS ARE TYPICAL

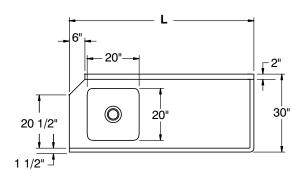
SEE <u>DISH</u> <u>MACHINE</u> <u>COMPATIBILITY</u> <u>CHART</u> TO ENSURE PROPER FIT

DISH MACHINE COMPATIBILITY CHART CAN BE FOUND IN BACK OF THE SECTION "P" INDEX



DISH

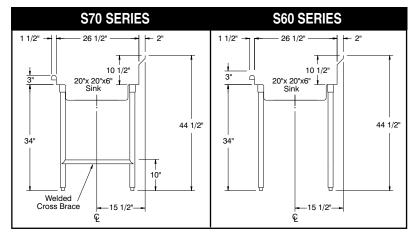




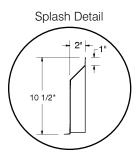
STRAIGHT SOIL LEFT



STRAIGHT SOIL RIGHT



CUSTOMIZE YOUR OWN SYSTEM by Ordering Optional Accessories from our PRODUCT & PRICE GUIDE



Description	S70 SERIES STANDARD	S60 SERIES SUPER SAVER
Material	16 Ga. 304 Series	16 Ga. 304 Series
1 5/8" Dia. Legs	Stainless Steel	Galvanized
Gussets	Stainless Steel	Stainless Steel
Bullet Feet (1" adj.)	Stainless Steel	Plastic
Cross Bracing	Welded	Optional
Prerinse Bowl Depth	5"	5"
Prerinse Basket	Optional	Optional

