



# **FLOOR TROUGHS & FLOOR DRAINS**

### **Floor Troughs**



Item #:	Qty #:
Model #:	
Project #:	





FT-1
Optional Anti-Splash Guard
(Per ft. Factory installed)

#### Floor Drain

4" Depth





Stainless Steel Strainer Basket with Handle (Included with all Floor Troughs, Water Receptacles & Floor Drains)

#### Floor Water Receptacles

2° Depth

#### **OPTIONAL ACCESSORIES**

Model #	Qty
FT-1 Anti-Splash Guard per ft.	
FT-2 Replacement Strainer Basket	
FD-1 Floor Drain Stainless Steel Grate	

#### **FEATURES:**

Waste receptacle will accommodate up to a 4" waste pipe.

Includes 4" O.D. - 3" Long Plumbing Sleeve.

Removable perforated stainless steel strainer basket with handle provided.

Pitched towards waste.

"Subway Style" grating from 3/16" x 1" solid "304" stainless steel bar or fiberglass.

Grating is spaced 9/16" (Inside clearance) between bars to prevent casters from getting trapped.

Troughs 96" or larger in length made with two (2) drains.

Custom sizes available. Consult factory.

#### **CONSTRUCTION:**

All TIG welded.

All external corners welded and polished to a satin finish.

#### **MECHANICAL:**

Creased design to ensure proper drainage.

Perimeter flange mounts directly to sub floor.

3/4" vertical step designed to accommodate floor tile installation.

#### **MATERIAL:**

14 gauge "304" type stainless steel polished stainless steel grating.

Fiberglass grating: Gray fiberglass composite. Light weight, skid and corrosion resistant.



#### **NEW YORK**

(800) 645-3166 Fax: (631) 242-6900

## GEORGIA

(800) 832-1218 Fax: (770) 775-5625

#### **TEXAS**

(800) 527-0353 Fax: (972) 932-4795

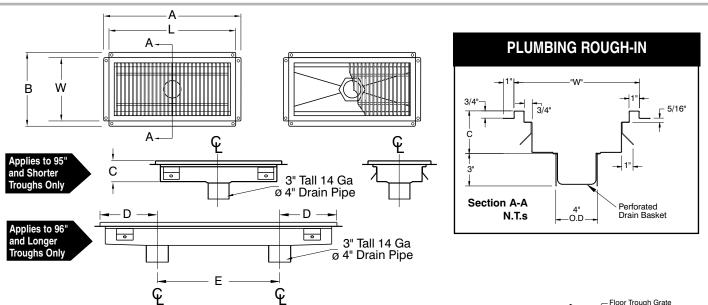
#### **NEVADA**

(800) 446-8684 Fax: (775) 972-1578

1-800-498-6634 Fax: 631-586-2933 smartfab@advancetabco.com

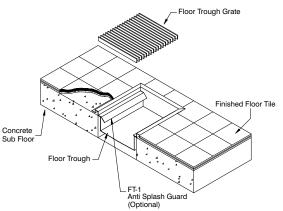
# **DIMENSIONS and SPECIFICATIONS**

ALL DIMENSIONS ARE TYPICAL TOL ± .500"



#### **FLOOR TROUGHS**

Stainless Steel Grating	Wt.	Fiberglass Grating	Wt.	L	W	Α	В	С	D	E
FTG-1224	39 lbs.	FFTG-1224	31 lbs.	24"	12"	26"	14"	4"	-	-
FTG-1230	46 lbs.	FFTG-1230	35 lbs.	30"	12"	32"	14"	4"	-	-
FTG-1236	53 lbs.	FFTG-1236	40 lbs.	36"	12"	38"	14"	4"	-	-
FTG-1242	60 lbs.	FFTG-1242	45 lbs.	42"	12"	44"	14"	4"	-	-
FTG-1248	69 lbs.	FFTG-1248	51 lbs.	48"	12"	50"	14"	4"	-	-
FTG-1254	76 lbs.	FFTG-1254	56 lbs.	54"	12"	56"	14"	4"	-	-
FTG-1260	82 lbs.	FFTG-1260	60 lbs.	60"	12"	62"	14"	4"	-	-
FTG-1272	105 lbs.	FFTG-1272	72 lbs.	72"	12"	74"	14"	4"	-	-
FTG-1284	112 lbs.	FFTG-1284	81 lbs.	84"	12"	86"	14"	4"	-	-
FTG-1296*	126 lbs.	FFTG-1296	90 lbs.	96"	12"	98"	14"	4"	32"	32"
FTG-12108*	139 lbs.	FFTG-12108	99 lbs.	108"	12"	110"	14"	4"	36"	36"
FTG-12120*	153 lbs.	FFTG-12120	108 lbs.	120"	12"	122"	14"	4"	40"	40"
FTG-1824	55 lbs.	FFTG-1824	41 lbs.	24"	18"	26"	20"	4"	-	-
FTG-1830	65 lbs.	FFTG-1830	48 lbs.	30"	18"	32"	20"	4"	-	-
FTG-1836	75 lbs.	FFTG-1836	53 lbs.	36"	18"	38"	20"	4"	-	-
FTG-1842	88 lbs.	FFTG-1842	62 lbs.	42"	18"	44"	20"	4"	-	-
FTG-1848	99 lbs.	FFTG-1848	67 lbs.	48"	18"	50"	20"	4"	-	-
FTG-1854	108 lbs.	FFTG-1854	74 lbs.	54"	18"	56"	20"	4"	-	-
FTG-1860	128 lbs.	FFTG-1860	85 lbs.	60"	18"	62"	20"	4"	-	-
FTG-1872	141 lbs.	FFTG-1872	95 lbs.	72"	18"	74"	20"	4"	-	-
FTG-1884	165 lbs.	FFTG-1884	111 lbs.	84"	18"	86"	20"	4"	-	-
FTG-1896*	187 lbs.	FFTG-1896	125 lbs.	96"	18"	98"	20"	4"	32"	32"
FTG-18108*	208 lbs.	FFTG-18108	138 lbs.	108"	18"	110"	20"	4"	36"	36"
FTG-18120*	229 lbs.	FFTG-18120	150 lbs.	120"	18"	122"	20"	4"	40"	40"
FTG-2424	69 lbs.	FFTG-2424	45 lbs.	24"	24"	26"	26"	4"	-	-
FTG-2430	81 lbs.	FFTG-2430	59 lbs.	30"	24"	32"	26"	4"	-	-
FTG-2436	104 lbs.	FFTG-2436	68 lbs.	36"	24"	38"	26"	4"	-	-
FTG-2442	118 lbs.	FFTG-2442	75 lbs.	42"	24"	44"	26"	4"	-	-
FTG-2448	131 lbs.	FFTG-2454	83 lbs.	48"	24"	50"	26"	4"	-	-
FTG-2454	145 lbs.	FFTG-2460	95 lbs.	54"	24"	56"	26"	4"	-	-
FTG-2460	162 lbs.	FFTG-2460	102 lbs.	60"	24"	62"	26"	4"	-	-
FTG-2472	195 lbs.	FFTG-2472	119 lbs.	72"	24"	74"	26"	4"	-	-
FTG-2484	218 lbs.	FFTG-2484	137 lbs.	84"	24"	86"	26"	4"	-	-
FTG-2496*	243 lbs.	FFTG-2496	153 lbs.	96"	24"	98"	26"	4"	32"	32"
FTG-24108*	274 lbs.	FFTG-24108	168 lbs.	108"	24"	110"	26"	4"	36"	36"
FTG-24120*	310 lbs.	FFTG-24120	188 lbs.	120"	24"	122"	26"	4"	40"	40"



#### **FLOOR DRAINS**

Model #	Length	Width	Α	В	С	Wt.
FDR-1212	12"	12"	14"	14"	4"	26 lbs.

#### **FLOOR WATER RECEPTACLES**

(2" Depth)

Model #	Length	Width	Α	В	С	Wt.
FRG-24	24"	12"	26"	14"	2"	40 lbs.
FRG-36	36"	12"	38"	14"	2"	60 lbs.
FRG-48	48"	12"	50"	14"	2"	80 lbs.

# CUSTOM SIZES AVAILABLE!

\*Troughs 96" or larger in length made with two (2) drains.

