

STAINLESS STEEL

CAFETERIA FOOD SHIELD

WITH STAINLESS STEEL SHELF



Maximum Glass Opening is 1-1/2" From Table to Bottom of Glass

FEATURES:

Adjustable Food Shield With Brackets. No Tools Required. 1/4" Thick Heat-Tempered Glass.

Includes Two 18" Wide x 15-3/8" High Side Glass Panels.

Stainless Steel Shelving Available In 12" or 15" Widths.

Shelves have two rolled edges on front & back and two square edges on left & right sides.

1-5/8" Stainless Steel Posts.

CONSTRUCTION:

All TIG welded.

Exposed stainless steel surfaces polished to a satin finish.

MATERIAL:

Food Shield - 1/4" Thick Heat-Tempered Glass.

Shelf - 18 Ga., Type 430 Stainless Steel.

Posts - 1-5/8" diameter, Stainless Steel.





Adjust Food Shield with Ease! No Tools Required!



Includes Glass Side Panels
Standard 18" Wide x 15-3/8" High Panel

(Panel must be a minimum width of 18" to meet NSF requirements)

	40" Wide	45" Wide	40 W:40		
Length	12" Wide (305mm)	15" Wide (381mm)	18" Wide (381mm)		
36"	SGC-12-36	SGC-15-36	SGC-18-36		
48"	SGC-12-48	SGC-15-48	SGC-18-48		
60"	SGC-12-60	SGC-15-60	SGC-18-60		
72"	SGC-12-72	SGC-15-72	SGC-18-72		
84"	SGC-12-84	SGC-15-84	SGC-18-84		
96"	SGC-12-96	SGC-15-96	SGC-18-96		
108"	SGC-12-108	SGC-15-108	SGC-18-108		
120"	SGC-12-120	SGC-15-120	SGC-18-120		
132"	SGC-12-132	SGC-15-132	SGC-18-132		
144"	SGC-12-144	SGC-15-144	SGC-18-144		

NOTE: Food Shield Glass Cannot Exceed 48" Length Per Shield. Shelves 8' or Longer Includes Center Leg Support. Standard Shelf Height is 18" From Top of Table to Top of Shelf CUSTOM HEIGHT SIZES AVAILABLE!

24" Wide Shelving Available Contact Customer Service For More Info



Customer Service Available To Assist You 1-800-645-3166 8:30 am - 8:00 pm E.S.T.

Email Orders To: customer@advancetabco.com. For Smart Fabrication™ Quotes, Email To: smartfab@advancetabco.com or Fax To: 631-586-2933

NEW YORK Fax: (631) 242-6900 **GEORGIA** Fax: (770) 775-5625

TEXAS Fax: (972) 932-4795

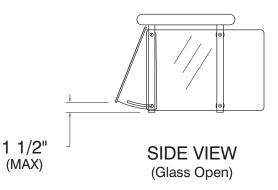
NEVADA

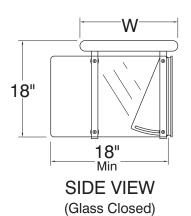
Fax: (775) 972-1578

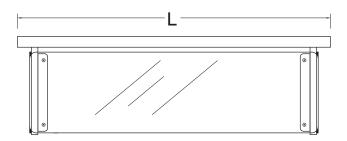
TOL ± .500" ALL DIMENSIONS ARE TYPICAL

CAFETERIA FOOD SHIELD

WITH STAINLESS STEEL SHELF







Front View

	12" Wide	∌ (W)	15" Wide	(W)	18" Wide	e (W)	
L	(305mm)	Approx. Wt.	(381mm)	Approx. Wt.	(457mm)	Approx. Wt.	Approx. Cubes
36"	SGC-12-36	35 lbs.	SGC-15-36	40 lbs.	SGC-18-36	50 lbs.	3
48"	SGC-12-48	40 lbs.	SGC-15-48	45 lbs.	SGC-18-48	55 lbs.	4
60"	SGC-12-60	45 lbs.	SGC-15-60	50 lbs.	SGC-18-60	60 lbs.	6
72"	SGC-12-72	50 lbs.	SGC-15-72	55 lbs.	SGC-18-72	65 lbs.	7
84"	SGC-12-84	60 lbs.	SGC-15-84	65 lbs.	SGC-18-84	70 lbs.	8
96"	SGC-12-96	70 lbs.	SGC-15-96	75 lbs.	SGC-18-96	80 lbs.	9
108"	SGC-12-108	80 lbs.	SGC-15-108	85 lbs.	SGC-18-108	90 lbs.	10
120"	SGC-12-120	90 lbs.	SGC-15-120	95 lbs.	SGC-18-120	100 lbs.	11
132"	SGC-12-132	100 lbs.	SGC-15-132	105 lbs.	SGC-18-132	115 lbs.	12
144"	SGC-12-144	105 lbs.	SGC-15-144	110 lbs.	SGC-18-144	120 lbs.	13

