



ECONOMY STAINLESS STEEL WORK TABLES





| Item #: | Qty #: |
|------------|--------|
| Model #: | |
| Project #: | |



FEATURES:

SLAG Top is furnished with 1 5/8" sanitary rolled rim on front and rear & square ends.

SFLAG Top is furnished with 1 5/8" sanitary rolled rim on front and square ends, and 1 1/2" backsplash on rear.

KSLAG Top is furnished with 1 5/8" sanitary rolled rim on front and square ends, and 5" backsplash on rear.

Two hat-channels stud welded under tabletop to reinforce and maintain a level work surface.

Aluminum die cast "leg-to-shelf" clamp secures shelf to leg eliminating unsightly nuts and bolts. Undershelf is fully adjustable.

CONSTRUCTION:

All TIG welded. Exposed weld areas polished to match adjacent surface.

Top is sound deadened.

Roll formed embossed galvanized hat channels are secured to top by means of structural adhesive and weld studs.

Gussets welded to support hat channels.

MATERIAL:

TOP: 16 gauge stainless steel type

"430" series.

SHELF: 18 gauge stainless steel.

LEGS: 1 5/8" diameter tubular stainless

steel. Stainless steel gussets. 1" adjustable stainless steel

bullet feet.





| | | SLA | G & SF | LAG SERIES | |
|-----|-----|---------------------------|----------|--------------------------------|----------|
| w | L | Flat Top w/ Undershelf | WT. | 1-1/2" Splash w/ Undershelf | WT. |
| | 24" | SLAG-242-X | 31 lbs. | SFLAG-242-X | 31 lbs. |
| | 30" | SLAG-240-X | 49 lbs. | SFLAG-240-X | 49 lbs. |
| | 36" | SLAG-243-X | 64 lbs. | SFLAG-243-X | 64 lbs. |
| 24" | 48" | SLAG-244-X | 69 lbs. | SFLAG-244-X | 69 lbs. |
| | 60" | SLAG-245-X | 92 lbs. | SFLAG-245-X | 92 lbs. |
| | 72" | SLAG-246-X | 109 lbs. | SFLAG-246-X | 109 lbs. |
| | 84" | SLAG-247-X | 126 lbs. | SFLAG-247-X | 126 lbs. |
| | 96" | SLAG-248-X | 145 lbs. | SFLAG-248-X | 145 lbs. |
| | 24" | SLAG-302-X | 42 lbs. | SFLAG-302-X | 42 lbs. |
| | 30" | SLAG-300-X | 50 lbs. | SFLAG-300-X | 50 lbs. |
| 30" | 36" | SLAG-303-X | 71 lbs. | SFLAG-303-X | 71 lbs. |
| | 48" | SLAG-304-X | 83 lbs. | SFLAG-304-X | 83 lbs. |
| | 60" | SLAG-305-X | 94 lbs. | SFLAG-305-X | 94 lbs. |
| | 72" | SLAG-306-X | 108 lbs. | SFLAG-306-X | 108 lbs. |
| | 84" | SLAG-307-X | 129 lbs. | SFLAG-307-X | 129 lbs. |
| | 96" | SLAG-308-X | 144 lbs. | SFLAG-308-X | 144 lbs. |

| 5" | SPL | ASH KSLAG S | ERIES |
|-----|-----|----------------------------|----------|
| w | L | 5" Splash w/ Undershelf | WT. |
| 24" | 24" | KSLAG-242-X | 30 lbs. |
| | 30" | KSLAG-240-X | 38 lbs. |
| | 36" | KSLAG-243-X | 54 lbs. |
| | 48" | KSLAG-244-X | 65 lbs. |
| | 60" | KSLAG-245-X | 76 lbs. |
| | 72" | KSLAG-246-X | 89 lbs. |
| | 84" | KSLAG-247-X | 105 lbs. |
| | 96" | KSLAG-248-X | 123 lbs. |
| 30" | 24" | KSLAG-302-X | 43 lbs. |
| | 30" | KSLAG-300-X | 52 lbs. |
| | 36" | KSLAG-303-X | 73 lbs. |
| | 48" | KSLAG-304-X | 86 lbs. |
| | 60" | KSLAG-305-X | 98 lbs. |
| | 72" | KSLAG-306-X | 112 lbs. |
| | 84" | KSLAG-307-X | 134 lbs. |
| | 96" | KSLAG-308-X | 149 lbs. |

Stainless Steel Bullet Feet standard on SLAG, MSLAG, SFLAG & KSLAG Series

All 8 ft. Tables Provided With 6 Legs



Customer Service Available To Assist You 1-800-645-3166 8:30 am - 8:00 pm E.S.T.

Email Orders To: customer@advancetabco.com. For Smart Fabrication™ Quotes, Email To: smartfab@advancetabco.com or Fax To: 631-586-2933

NEW YORK Fax: (631) 242-6900 **GEORGIA** Fax: (770) 775-5625

TEXAS Fax: (972) 932-4795


NEVADA

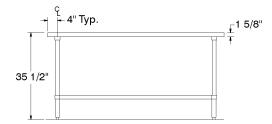
Fax: (775) 972-1578

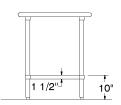
DETAILS and SPECIFICATIONS

TOL ± .500" ALL DIMENSIONS ARE TYPICAL







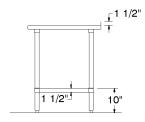




SFLAG SERIES - 1 1/2" Backsplash







KSLAG SERIES- 5" Backsplash

