Item No.

### Reliable Even-Cooking Griddle Provides Outstanding Performance for Breakfast, Lunch or Dinner Menu Items

This series of griddles features individually controlled burners every 12 inches to maintain consistent temperatures under heavy load conditions. The Standard Griddle (SG) and Chrome Griddle (SGC) models feature thermostats with exclusive plate temperature sensors which respond to temperature fluctuations quickly. Add a highly chrome plated finish (SGC) for superior cleaning and minimum heat radiation with no flavor transfer. Invest in the Anets GoldenGrill Gas Griddles and save on labor and energy costs.

### STANDARD FEATURES

- High nickel content 3/4 precision ground hot rolled steel plate(SG)
- Highly polished and plated with a hard chrome finish (SGC)
- One burner per foot: 30,000 BTUH per burner
- Snap action thermostats
- Spark ignitor
- Griddle top 1 year warranty













## Anets GoldenGrill<sup>™</sup> 30" Deep Griddles

# Golden GRILL

- Model
- Certification
- BTUH input
- Gas Pressure
- Gas Connection
- Electrical
- Plate
- Burners
- Thermostats
- Temperature Range
- Safety Pilots
- Spark ignitor
- Cabinet

### STANDARD ACCESSORIES

- Safety pilots
- Stainless steel sides
- Spark ignitor
- Pressure regulator
- 4 Adjustable chrome plated legs
- Chrome Griddle cleaning kit (SGC)
  - 4" Scraper with 10 replacement blades
  - 1 can ANETS ALLSHINE Cleanser
  - Cleaning Brush

SG: Thermostatically controlled burners SGC: Thermostatically controlled burners with hard chrome finish plate

ETL, CETL, NSF

40,000 per burner (foot), NG 3.5 WC, LP 10 WC, Pressure regulator included 3/4 NPT

None

High nickel content 3/4 precision ground hot rolled steel plate(MG, SG) Highly polished and plated with hard chrome finish(SGC)

Aluminized steel

Gas operated, snap action(SG, SGC)

200-550F (93-288C) (SG, SGC)

100% gas shut-off valve

Piezo electric

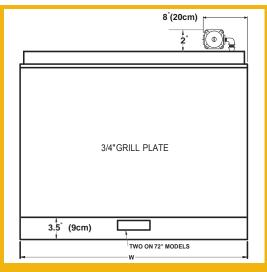
Front, sides, trough, and splashguard,

stainless steel

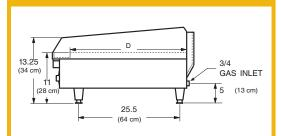
Back, aluminized steel

#### **OPTIONS AND ACCESSORIES**

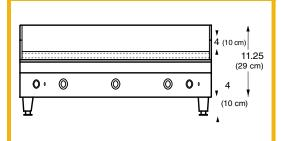
- Removable cutting board and bracket assembly
- Stainless steel stands
  Companion Griddle Stands use griddle stand model GS
- 11 High backsplash



**Top View** 



Side View



**Front View** 

### 30 MODELS MG, SG, SGC

| Overall                  | 30X24  | 30X36   | 30X48   | 30X60   | 30X72   |
|--------------------------|--------|---------|---------|---------|---------|
| (W) Width                | 27.25  | 39.25   | 51.25   | 63.25   | 73.25   |
| <ul><li>Height</li></ul> | 15.25  | 15.25   | 15.25   | 15.25   | 15.25   |
| Depth                    | 35.75  | 35.75   | 35.75   | 35.75   | 35.75   |
| Plate                    |        |         |         |         |         |
| Width                    | 24     | 36      | 48      | 60      | 72      |
| (D) Depth                | 30     | 30      | 30      | 30      | 30      |
| NG BTUH                  | 80,000 | 120,000 | 160,000 | 200,000 | 240,000 |
| LP BTUH                  | 72,000 | 108,000 | 144,000 | 180,000 | 216,000 |