Item No.

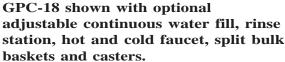
# Consistent Pasta, Batch After Batch, With The Anets Pasta Pro

Use the Pasta Pro to batch cook, cook to order, or reheat pasta or any product cooked in water. Precise controls regulate the boil for perfectly cooked product. Unique "Power Burst" feature controls the BTU input at the flip of a switch. Rapid boil or quick reheat with the full 150,000 BTU input or reduce to 75,000 BTU to maintain a gentle simmer or re-heat temperature. Control cook times with optional built in timers or automatic basket lifts. Add a rinse station and faucet for a complete pasta station.

#### STANDARD FEATURES

- Cook pot and burner tubes are special marine grade stainless steel specifically for water applications
- "Power Burst" feature allows operator to control the BTU input, providing energy saving input or quick reheat when necessary
- Built-in manual water-fill enables the operator to adjust water input for continuous refill (option). Manual water control eliminates the need for complicated floats and costly components
- Tube type design assures maximum heat input across the 18 cooking area
- Overflow area safeguards against accidental overfill
- Skimming area provides a place to continuously remove starch build up
- Front drain tray













#### **SPECIFICATIONS**

- Model
- Certification
- BTUH
- Gas Pressure
- Gas Connection
- Electrical Requirements GPC-18 GPC-18AA
- Thermostat
- Temperature Range
- Burners
- Hi-Limit
- Safety Pilot
- Pulse Ignitor
- Cookpot
- Cookpot Tubes
- Cabinet
- Water Capacity

## STANDARD ACCESSORIES

- Rack type basket support
- Front drain tray
- 6 Adjustable chrome plated legs

#### **OPTIONS AND ACCESSORIES**

- Adjoining rinse station (RSF18)
- Hot and cold water faucets
- Adjustable continuous water fill
- Fully automatic twin lifts
- 15 minute timers with buzzers
- Low temperature thermostat for rethermalizing or blanching (160°F to 212°F) (71°C-100°C)
- 6 Casters

GPC-18, Basic

GPC-18AA, Fully automatic twin lifts

NSF, ETL

Min. 75,000/Max. 150,000

NG 3.5 WC, LP 10" WC 3/4 3/4" NPT

120V, 60Hz, 1PH, 2 Amps 120V, 60Hz, 1PH, 5 Amps

Solid state

190°F to 212°F (88°C-100°C)

160°F to 212°F (71°C-100°C) (optional)

Atmospheric pre-mix

Safety control turns off main gas supply at 250°F (121°C)

100% gas shut off valve

**Battery Powered Ignitor** 

Marine grade stainless steel

Marine grade stainless steel

Stainless steel

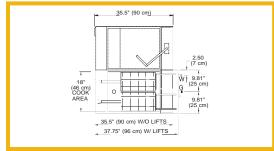
16.5 gallons

## NOTE: Baskets must be ordered seperately

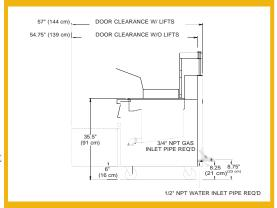
#### **BASKETS**

- Bulk
- Split bulk (Twin)
- 5<sup>3</sup>/4" Round
- Portion rack with

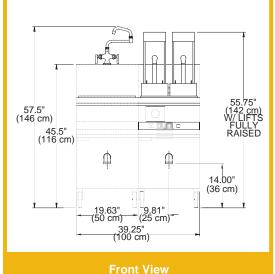
(9) 10oz plastic portion cups



### **Top View**



### **Side View**



Note: Diagrams include optional rinse station with faucet (RSF18).

Frypot has a 1 year Warranty