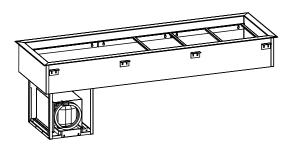




# 600-CW SERIES COLD FOOD DROP-IN WELL



- Coldwall drop-in refrigerated cold display pan.
- Meets NSF Std. #7 for cold holding at 41°F (5°C) and under.
- Exterior body is corrosion resistant steel.
- Interior fitted with drain at one end. Drain nipple with 3/4" thread supplied with gate valve.
- Insulated with CFC free, foamed in place polyurethane.
- Recessed, stainless steel ledge provided for supporting pans, adaptor bars included.
- Stainless steel top and coved corner interior.
- Dual air movement louver provided.
- Adjustable thermostat provides cold holding temperature flexibility.
- Condensing unit mounted on a swivel platform that allows for 90 degrees of rotation of intake/exhaust louver, giving the customer the option of mounting the louver on any of the counter four sides.

The 600-CW is a self-contained, wrapped coldwall drop-in refrigerated cold display pan with one piece stainless steel interior and top. 1" (25mm) drain with 3/4" thread, and gate valve provided. R-404a refrigerant, "CFC" free. Wrapped refrigeration construction, expansion valve, and adjustable thermastatic control. Entire system is mounted on corrosion resistant framework, suspended below unit body. Sliding shroud and dual air movement louver included to direct air flow.

The unit holds six (6) 6" (176mm) deep full-size pan or a combination of standard (gastronorm) pan sizes. The cold well includes seven (7) 20" (508mm) pan divider bars.

☐ <b>MODEL 600-CW</b> : refrigerated unit for cold dis	play without ice, self-contain	ined 1/4 hp compressor
--	--------------------------------	------------------------

☐ MODEL 600-CW/R: refrigerated unit for cold display without ice, for use with a remo	ote compressor
---	----------------

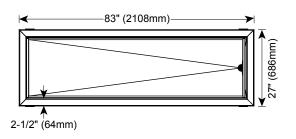


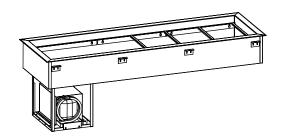


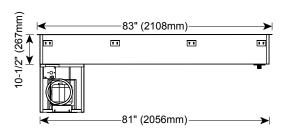


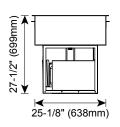


# COLD FOOD DROP-IN WELL 600-CW SERIES









OPTIONS & ACCESSORIES	
PAN DIVIDER BARS	
12" (305mm) for Half-Size / Third-Size pans	1014395
REMOTE ON/OFF SWITCH	SW-35840
8' (2438mm) Extension,	
cutout (h x w): Contact Factory	

# 600-CW DIMENSIONS: HXWXD

#### **EXTERIOR:**

27-1/2" x 83" x 27" (699mm x 2108mm x 686mm)

#### INTERIOR COLD WELL:

6-1/4" x 78-1/16" x 22" (159mm x 1983mm x 559mm)

#### COUNTER CUTOUT (L X W):

81-1/2" x 25-1/2" (2070mm x 648mm)

## DUAL AIR MOVEMENT LOUVER CUTOUT (H X W):

21" x 16" (533mm x 406mm)

PRODUCT\PAN CAPACITY (BASED ON 6" DEEP PANS)				
216 lb (97.8 kg)				
max. volume; 132 qt. (126 L)				
FULL-SIZE PANS*: Six (6) 12" x 20" x 6"				
GN 1/1 (325mm x 530mm x 176mm)				
HALF-SIZE PANS*: Twelve (12) 12" x 10" x 6"				
GN 1/2 (325mm x 265mm x 176mm)				
THIRD-SIZE PANS*: Eighteen (18) 12" x 6" x 6"				
GN 1/3 (325mm x 176mm x 176mm)				

<sup>\*</sup>WILL ALSO ACCEPT 2-1/2" (65mm) & 4" (102mm) DEEP PANS

WEIGHT	600-CW	600-CW/R		
NET WEIGHT:	Contact Factory	Contact Factory		
SHIP WEIGHT:	Contact Factory	Contact Factory		
CRATE DIMENSIONS: (L X W X H)	Contact Factory	Contact Factory		

ELECTRICAL						
VOLTAGE	PHASE	CYCLE/HZ	AMPS	кW		PLUG CONFIG.
115	1	60	5.0	.6		NEMA <b>5-15</b> P
					n	15a-125v plug
					9' (229mm) long cord	

#### **INSTALLATION REQUIREMENTS**

Counter top material must be water resistant.

Distance of 3/4" (19mm) or more between top rims of wells to ensure easy cleaning.

Must be installed level.

Must not be installed in any area where it may be directly affected by steam, grease, dripping water, high temperatures, or any other severely adverse conditions.

Must not be installed under a hood.

Avoid installation under a 4-way ceiling diffuser.

Outdoor use is not recommended.

Drain or catch basin is required.

LED lighting is recommended for overhead lighting

# **CLEARANCE REQUIREMENTS**

4" (102mm) in front of dual air movement louver

### REMOTE BTU REQUIREMENTS

Low temp compressor: -10F suction line \*\*btu load: 1376

\*\*DOES NOT INCLUDE LINE RUN FOR REMOTE COMPRESSOR



W164 N9221 Water Street • P.O. Box 450 • Menomonee Falls, Wisconsin 53052-0450 • U.S.A. PHONE: 262.251.3800 800.558.8744 U.S.A./CANADA FAX: 262.251.7067 800.329.8744 U.S.A. ONLY