

## **ITM2-72**

## ISLAND TAKEOUT MERCHANDISER



• Freestanding, self-service merchandiser designed to provide quality hot packaged foods with minimum

- Lighted display maximizes visual merchandising
   — promotes impulse sales.
- Heat source radiates from the base and the upper canopy with adjustable temperature settings.
- Concealed power and temperature switches are easily accessible to the operator.
- Angled canopy on two sides adds to the clean streamlined look.
- Bumpers on two sides of the unit provide extra protection against damage from shopping carts.
- Available as standard with stainless steel base, black side panels, and black shelving.

20 gauge stainless steel island base features bumpers on two sides, comes standard with two (2) black painted side panels and two (2) black painted adjustable shelves. An easy to clean hard coat anodized heat plate is surrounded by 2-1/2" (64mm) removable heat guards. The overhead canopy is supported by two (2) side supports, enclosing eight (8) flood lamps and is surrounded by four (4) removable tinted lexan heat guards. Two (2) toggle switches located beneath the canopy control the power (ON/OFF) and the heat plate temperature (LOW/MEDIUM/HIGH). The base is furnished with four (4) 5" (127mm) casters, 2 rigid, and 2 swivel with brake.

Deluxe model features black formica end panels and black painted canopy, four (4) wooden adjustable shelves, and two removable wooden end baskets.

- ☐ **MODEL ITM2-72/STD:** Island Take-out Merchandiser, 72" wide
- ☐ MODEL ITM2-72/DLX: Deluxe Island Take-out Merchandiser, 91" wide







## FACTORY INSTALLED OPTIONS

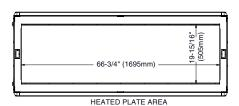
- Panel Color Choices
- **⇒** Specify color choice:
- ☐ Black, standard
- $\square$  Stainless Steel, optional
- ☐ Custom Color, optional
- Full Side Guards, Lexan

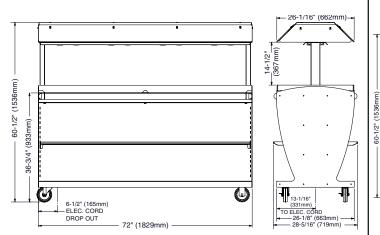


W164 N9221 Water Street • P.O. Box 450 • Menomonee Falls, Wisconsin 53052-0450 • U.S.A.

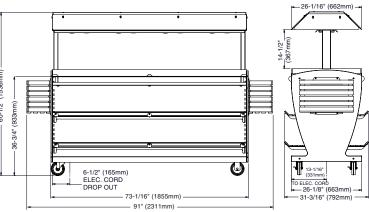


# ITM2-72 ISLAND TAKEOUT MERCHANDISER





66-3/4" (1695mm) 66-3/4" (1695mm)



ITM2-72/DLX

## ITM2-72/STD

WEIGHT							
	ITM2-72/STD	ITM2-72/DLX					
NET	355 lb (161 kg) est.	375 lb (170 kg)					
SHIP	590 lb (268 kg) EST.	610 lb (277 kg)					
CRATE DIMENSIONS: (LXWXH)							
84" x 38" x 68"							
(2134mm x 965mm x 1727mm)							

## **INSTALLATION REQUIREMENTS**

Unit must be installed level, and must not be installed in any area where it may be affected by steam, grease, dripping water, high temperatures, or any other severely adverse conditions.

## CLEARANCE REQUIREMENTS

NO CLEARANCE REQUIRED

#### **DIMENSIONS:** H x W x D

STANDARD:

60-1/2" x 72" x 28-5/16" (1536mm x 1829mm x 719mm)

DELUXE:

DUE TO ONGOING PRODUCT IMPROVEMENT, SPECIFICATIONS ARE SUBJECT TO CHANGE WITHOUT NOTICE.

60-1/2" x 91" x 31-3/16" (1536mm x 2311mm x 792mm)

**HEATED SURFACE DIMENSIONS:** (L x W)

66-3/4" x 19-15/16" (1695mm x 505mm)

ELECTRICAL							
VOLTAGE	PHASE	CYCLE/HZ	AMPS	kW		CORD & PLUG	
120	1	60	16.0	1.90	(1)	NEMA 5-20P	
					(e)	20A - 125V Plug	
230	1	50	8.7	2.00		CORD INCLUDED	
						NO PLUG	

## HEATED PRODUCT CAPACITY\*

63 lb (29 kg) MAXIMUM

Twenty-one (21) chicken boats with dome cover DOME PACKAGE SIZE: APPROX. 7" x 10" (178mm x 254mm)

\*FOR USE WITH PRE-PACKAGED ITEMS ONLY



W164 N9221 Water Street • P.O. Box 450 • Menomonee Falls, Wisconsin 53052-0450 • U.S.A. PHONE: 262.251.3800 800.558.8744 U.S.A./CANADA FAX: 262.251.7067 800.329.8744 U.S.A. ONLY