

BLUE AIR Commercial Refrigeration Inc.





223 W. Rosecrans Ave. Gardena, CA. 90248 USA

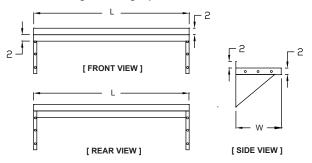
Tel: 1.866.677.8500 / 310.808.0102 Fax: 310.808.0242 / 310.808.0262

WALL SHELVES / WORK TABLES / EQUIPMENT STANDS

Commercial Wall Shelves

MODEL NAME	DIMENSION(WxL)	WEIGHT(lbs)	REMARK
WS1224	12" x 24"	12	2 Brackets
WS1236	12" x 36"	15	2 Brackets
WS1248	12" x 48"	18	2 Brackets
WS1260	12" x 60"	20	2 Brackets
WS1272	12" x 72"	24	3 Brackets
WS1296	12" x 96"	30	3 Brackets
WS1424	14" x 24"	14	2 Brackets
WS1436	14" x 36"	17	2 Brackets
WS1448	14" x 48"	20	2 Brackets
WS1460	14" x 60"	25	2 Brackets
WS1472	14" x 72"	28	3 Brackets
WS1496	14" x 96"	36	3 Brackets

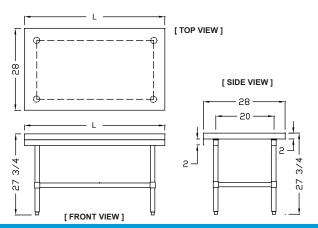
^{*} BLUE AIR has the right to change specifications without further notice.



Heavy Duty Equipment Stands

MODEL NAME	DIMENSION(WxLxH)	WEIGHT(lbs)
MODEL IVIIVE	אוויבווסוסווענייאבאווי	11213111 (123)
ES2812	28" x 12" x 27 3/4"	34
ES2824	28" x 24" x 27 3/4"	41
ES2836	28" x 36" x 27 3/4"	57
ES2848	28" x 48" x 27 3/4"	70
ES2860	28" x 60" x 27 3/4"	83

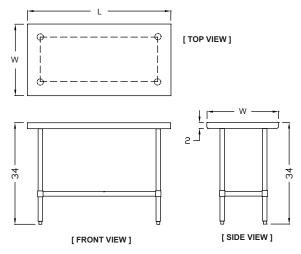
^{*} BLUE AIR has the right to change specifications without further notice.



Commercial Work Tables

MODEL NAME	DIMENSION(WxLxH)	WEIGHT(lbs)
EW2424	24" x 24" x 34"	40
EW2430	24" x 30" x 34"	46
EW2436	24" x 36" x 34"	51
EW2448	24" x 48" x 34"	62
EW2460	24" x 60" x 34"	73
EW2472	24" x 72" x 34"	82
EW2496	24" x 96" x 34"	104
EW3030	30" x 30" x 34"	52
EW3036	30" x 36" x 34"	60
EW3048	30" x 48" x 34"	69
EW3060	30" x 60" x 34"	81
EW3072	30" x 72" x 34"	92
EW3096	30" x 96" x 34"	115

* BLUE AIR has the right to change specifications without further notice.



- Top: Stainless steel with high quality.
- Legs: Stainless Steel leg Sockets, galvanized steel legs with 1" Adjustable Plastic Bullet Feet.
- Under shelf: Galvanized steel with attachable under Shelf to legs for strong durability.
- High Polish finish.
- Easy to assemble.
- Under-shelf location is adjustable.



BLUE AIR Commercial Refrigeration Inc.