

RESTAURANT SERIES GAS BAKERY DEPTH CONVECTION OVENS



Standard Features

The Restaurant Series Bakery Depth Convection Ovens feature stainless steel exterior, porcelain interior, interior lights, two-speed, high-low fan, 4-second cycle hot spark ignition system and cool to the touch knobs.

Options include Cook-n-Hold Feature offered if digital controls are ordered; stainless steel solid doors available; stainless steel bottom shelf & rack supports; extra oven rack

Design Features

- Design Engineered Snorkel Style System with Anti-Static thermal Features.
- 90,000 BTU for high performance cooking and production.
- Porcelainized interior for easy maintenance.
- Twelve rack positions with five racks.
- Durable ½ H.P. 2 speed motor.
- Dual Pane thermal glass for easy viewing.
- 50/50 doors, one hand opens both doors.
- Stainless steel front, sides and top.
- Stainless steel door gasket, for long lasting services.
- Two interior lights, with momentary switch.
- Stainless steel adjustable legs.
- 60 minute time with audible buzzer.
- Available with cook-n-hold programmable controls

Options & Accessories

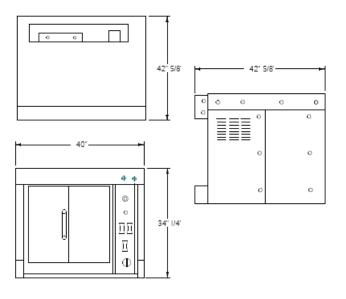
- Cook-n-Hold feature if digital controls are ordered
- One glass door each
- Stainless steel bottom shelf & rack supports
- Stainless steel shelf only
- · Extra oven racks
- Casters
- Stainless steel adjustable legs



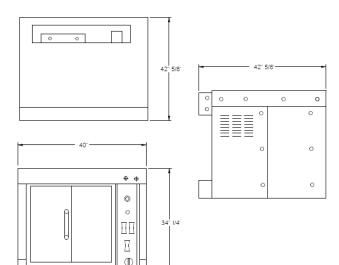


RESTAURANT SERIES BAKERY DEPTH CONVECTION OVENS

Conventional Oven



Convectional Oven



PRODUCT SPECIFICATIONS

Construction:

Heavy gauge steel construction. Stainless steel top, sides panels and front.

Clearance: For use only on non-combustible surfaces. Legs or stands are required for non-combustible floors; or 2 overhang is required when curb mounted. Provide 0" clearance from non-combustible surfaces and 4" from back, 10" from sides from combustible surfaces.

Gas Information:

Manifold pressure is 5.0"W.C. or natural gas o 10.0" for propane gas. Manifold size is ¾" NPT. ¾" pressure regulator supplied with equipment to be installed at time of connection.

Must specify type of gas and elevation if over 2000 ft. when ordering.

Electrical Requirements:

- 120 Vac, 1ph 60hz 6.5 amps max (per oven)
- Two speed motor ½ h.p. 1725/1140 RPM.

Dimensions:

BPCV-1: 40W X 34 1/4H X 42 5/8D BPCV-2: 40W X 68 1/2H X 42 5/8D

BTU:

BPCV-1: 90,000

BPCV-2: 180,000 (90,000 each oven)

Shipping:

BPCV-1: 500 lbs BPCV-2: 1000 lbs

Freight Class: 85

FOB: Standex Dock



RESTAURANT SERIES ELECTRIC BAKERY DEPTH CONVECTION OVENS



Standard Features

The Restaurant Series Electric Bakery Depth Convection Ovens feature stainless steel exterior, porcelain enamel oven interior, interior lights, two-speed fan motor and 60-minute timer.

Options include Cook-n-Hold Feature if digital controls are ordered; stainless steel solid doors available; stainless steel bottom shelf & rack supports; extra oven rack

Design Features

- •Energy efficient 11.0KW oven direct forced air heat system
- •208v, 60hz, 1 or 3 phase
- •240v, 60hz, 1 or 3 phase
- •Electronic temperature control
- •Stainless steel front, top and sides
- •Stainless steel, 50/50 split dependent doors, with single mounted handles
- Stainless steel doors
- •Double-pane thermal glass door windows
- Interior oven light
- •60-minute timer
- •150 F (65 C) to 550 F (288 C) temperature range
- •1/3 HP air-cooled two-speed fan motor
- •Cool down fan mode
- •Elements-on and temperature-ready indicator lights
- •Porcelain enamel oven interior
- •12-Position removable rack guide with 1 5/8" spacing
- •5 Heavy-duty, positive-stop, chrome-plated wire
- •Heavy-duty industrial grade insulation in top, sides, back and doors
- •Limited 1-year parts, labor and door warranty
- •Accepts five 18" x 26" sheet pans in left to right or front to back positions.

Options & Accessories

- Cook-n-Hold feature
- One glass door each
- •Stainless steel bottom shelf & rack supports
- Stainless steel shelf only
- Extra oven racks
- Casters

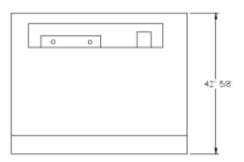
Certifications

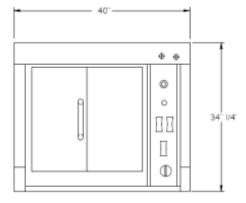







RESTAURANT SERIES ELECTRIC BAKERY DEPTH CONVECTION OVENS







PRODUCT SPECIFICATIONS

Construction:

Heavy gauge steel construction. Stainless steel top, sides panels and front.

Clearance: For use only on non-combustible surfaces. Legs or stands are required for non-combustible floors; Provide 0" clearance from non-combustible surfaces and 2" from back, 0" from sides from combustible and non-combustible surfaces.

Electrical Requirements:

208 vac, 1ph/3ph, 60hz, 55 amps max (per oven) Two speed motor 1/2 h.p. 1725/1140 RPM

240 vac, /ph/3ph, 60hz, 49 amps 208 vac, 3ph, 60hz, is L1 – 33.5Amps

L2 – 33.5Amps L3 – 30.5Amps

240 vac, 3ph, 60hz, is L1 - 29.5Amps

L2 - 29.5Amps

L3 - 26.5Amps

Dimensions:

BPCV-E1: 40W X 34 1/4H X 42 5/8D (unit only w/No legs or

casters)

BPCV-E2: 40W X 68 1/2H X 42 5/8D (unit only w/No legs or

casters)

Shipping:

BPCV-E1: 500 lbs BPCV-E2: 1000 lbs

Freight Class: 85

FOB: Standex Dock