

# HEAVY-DUTY COUNTERTOP GAS RADIANT or GLO STONES CHAR BROILER



Picture is representative only. Not actual product.

## **SPECIFICATIONS**

Countertop gas radiant and Glo-Stones char broilers with exceptionally low profile design is only 13 1/8" (333mm) to broiling surface making the HD series broilers ideal for use on refrigerated cabinets and a 21 1/2" deep broiling surface.

Exterior front is all stainless steel with unique air blanket for ventilation and cooler outer temperatures. Front grease trough, slide out stainless steel water pan/grease drawer and 4" (102mm) chrome plated adjustable legs are standard. Interior combustion chamber is fabricated of 16 gauge CRS.

The HD models feature 24" long, 20,000 BTU/HR, independently controlled, clog-proof, high efficiency burners located every 5" (127mm) for maximum heat.

Radiant models feature 14 Gauge, 300-series cast iron radiant heat deflectors placed directly above each burner for even heat transfer to the broiling surface, while stainless steel radiants are optional.

Glo Stones models add flame flare for a richer flavor profile and are ideal for exhibition kitchens.

Standard top grates are cast iron with channels to direct grease to front trough. Grates are 22 3/4" (578mm) long with 7/8" (22mm) rib spacing, while several grate types are optional and may be mixed and matched at no additional charge.

Each grate may be manually adjusted in any of three separate tilting positions.

One year limited parts and labor warranty.

Job	Itom #
JOD	Item #

## GAS CHAR BROILERS 6

RADIANT MODELS	GLO STONES MODELS
☐ Model HDCB-2424	☐ Model HDCRB-2424
☐ Model HDCB-2436	☐ Model HDCRB-2436
☐ Model HDCB-2448	☐ Model HDCRB-2448
☐ Model HDCB-2460	☐ Model HDCRB-2460
☐ Model HDCB-2472	☐ Model HDCRB-2472

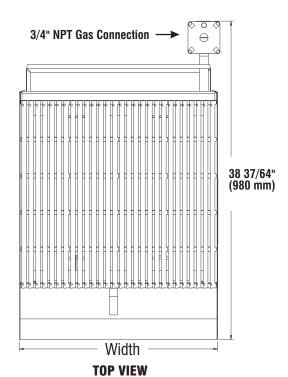
	STANDARD FEATURES
	Cast iron top grates for broiling — floating rods or meat grates available at no extra charge
	20,000 BUT/HR per burner with individually operated controlled valves located every 5"
	Stainless steel burners feature flame guards - cast iron burners optional
	Up to 240,000 BTU/HR per broiler in natural or propane gas
	All stainless exterior front
	Unitized body construction
	Low profile, countertop design — only 13 1/8" to broiling/grilling surface
	Stainless steel slide-out grease drawer/water pan and 4" leg
	Stainless steel radiant heat deflectors — cast iron radiants o Glo Stones optional
	3/4" (19mm) NPT rear gas connection and pressure regulato
	Limited one year parts & labor warranty
	OPTIONS & ACCESSORIES
	Stainless steel front-mounted work deck with or without sauce pan cut-outs
	Richlite front mounted work deck with or without sauce par cut-outs
	Condiment rail
	Flame failure safety pilots and CE approval
	Stainless radiants
	Cast iron burners
	Stainless steel equipment stand with or without casters
	Meat, floating, square rod and/or Fajita grates
	Gas connector hoses
	Removable griddle plates
$\Box$	Overhead back shelves

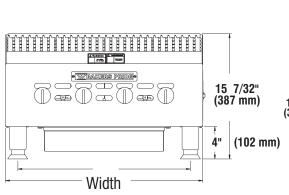
#### **CERTIFICATIONS**

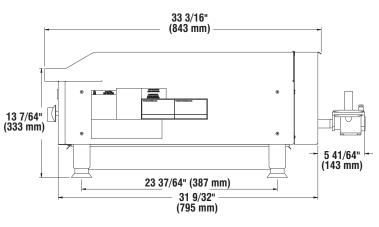


**Grate lifters** 









FRONT VIEW SIDE VIEW

### ALL DIMENSIONS NOMINAL

SHIPPING IN	NFORMATION										
			<del></del>	Weight			on Dimen				
Model		Radi Lbs.	ants Kilos	GloSi Lhs.	tones Kilos	Inches	/idth   mm	De Inches	pth mm	Heig Inches	jht <u>mm</u>
HDCB-2424	HDCRB-2424	167	76	193	88	29	736.6	38 5/16	973.1	20 1/2	521
HDCB-2436	HDCRB-2436	225	102	264	120	41	1041.4	38 5/16	973.1	20 1/2	521
HDCB-2448	HDCRB-2448	335	152	387	176	53	1346.2	38 5/16	973.1	20 1/2	521
HDCB-2460	HDCRB-2460	478	217	543	246	65	1651.0	38 5/16	973.1	20 1/2	521
HDCB-2472	HDCRB-2472	613	278	691	373	77	1955.8	38 5/16	973.1	20 1/2	521

GAS SUPPLY	<b>′</b>			
Model		ВТИН	KW	CONNECTION
HDCB-2424	HDCRB-2424	66,000	19.3	3/4"
HDCB-2436	HDCRB-2436	99,000	29.0	3/4"
HDCB-2448	HDCRB-2448	132,000	38.7	3/4"
HDCB-2460	HDCRB-2460	165,000	48.3	3/4"
HDCB-2472	HDCRB-2472	198,000	58.0	3/4"

\*Under 500 lbs = Shipping class #70 • Over 500 lbs = Shipping class #85

		Broilin	g Area	# Top	# of			Overall Di	mens	ions*	
Model		in.	mm	Grates	Burners		dth	De	pth	Heig	jht
MOUEI		III.				Inches	mm	Inches	mm	Inches	mm
HDCB-2424	HDCRB-2424	21 1/2x24	546x610	4	4	24	610	33 5/16	846	15 7/32	387
HDCB-2436	HDCRB-2436	21 1/2x36	546x914	6	6	36	915	33 5/16	846	15 7/32	387
HDCB-2448	HDCRB-2448	21 1/2x48	546x1219	8	8	48	1219	33 5/16	846	15 7/32	387
HDCB-2460	HDCRB-2460	21 1/2x60	546x1524	10	10	60	1524	33 5/16	846	15 7/32	387
HDCB-2472	HDCRB-2472	21 1/2x72	546x1829	12	12	72	1829	33 5/16	846	15 7/32	387

	Inches	mm			
Right	0	0			
Left	0	0			
Rear	0	0			