

HearthBake COUNTER TOP ELECTRIC DECK OVEN

ELECTRIC DECK OVENS







Model P18S

STANDARD FEATURES

- Two hearth baking decks
- □ 3 1/4" (83mm) deck heights
- Top and bottom heat
- □ 1800 watts @120V or 2850 watts @ 208-240V
- Stainless steel exterior
- ☐ High-heat aluminized steel baking chamber
- □ 1 1/2" (38 mm) thick industrial grade insulation throughout
- Continuous ring timer with manual shut-off and volume control
- ☐ 6 foot (1830 mm) line cord
- One year limited parts and labor warranty

SPECIFICATIONS

Counter top electric deck oven features two Cordierite ceramic hearth baking decks, each 17 3/4" wide (451 mm) by 17 1/2" deep (445 mm) in a single bake chamber. 3 1/4" (83mm) decks heights make these ovens ideal for pizza, pretzels, finishing sandwiches, flat breads and bakery products baked directly on the hearth deck, pans, baking sheets or screens.

Top and bottom heat is provided by three heavy duty Incoloy steel tubular heating elements total 1800 watts @ 120V or 2850 watts @ 208-240V. Thermostat ranges from 284° to 680° F (140° to 360° C). The 120V model is recommended for par baked products only.

Exterior front, sides, top and door is constructed of type 430 stainless steel and measures 22 1/4" wide (572 mm) by 17 1/2" tall (445 mm). Door handle is constructed of tubular stainless steel.

Baking chamber is fabricated of high heat aluminized steel and welded to form a single unit. Entire oven, including door, is insulated with 1 1/2" (38 mm) thick industrial grade insulation.

The P18S features a continuous ring timer with manual shut off, a 6 foot line cord (1830 mm), and limited one year parts and labor warranty.

OPTIONS & ACCESSORIES

- ☐ 4" (102 mm) adjustable legs
- Stainless steel stand with or without casters
- Stacking kit

CERTIFICATIONS

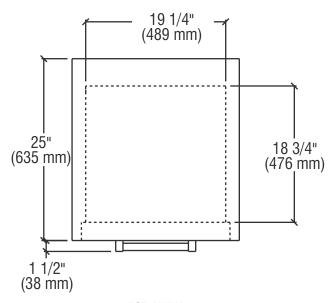




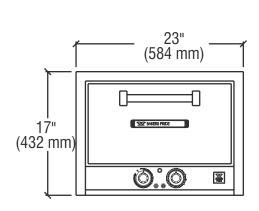


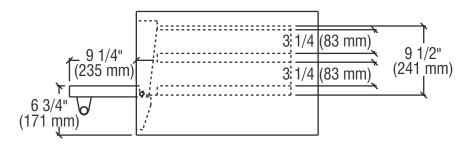






TOP VIEW





FRONT VIEW SIDE VIEW

SHIPPING INFORMATION											
	Shipping Weight Carton Dimensions Crate Size						Size				
Model	Lhs.	Kilos	Width		Depth		Height		Cubic	Cubic	•
Monei			Inches	mm	Inches	mm	Inches	mm	Feet	Meter	
P18S	125	57	27	686	29	737	22	559	10	.28	

Under 500 lbs = Shipping Class # 7	0
------------------------------------	---

	Non-Combustib	le Construction*	Combustible Construction**			
	Inches	mm	Inches	mm		
Left Side	3	76	3	76		
Right Side	3	76	3	76		
Rear	3	76	3	76		

^{*} In European Community Countries and North America. In NON-COMBUSTABLE locations only ** In European Community Countries only in COMBUSTIBLE locations. NOT for North America.

POWER SUPPLY								
Model	WATTS	VOLTAGE	PHASE	AMPS	USA	NEMA Canada	Plug # UK	Europe
P18S	1800	120	1	15	5-15P	5-20P		
P18S	2850	208-240	1	14	6-15P	6-20P	BS1363A	CEE7-VI

Each oven requires a separate electrical connection.













CEE 7-VII

6-15P 5-20P 6-20P BS 1363 A