

COUNTERTOP GAS RADIANT OF GLO STONES CHAR BROILER



Model XX-10 shown with optional condiment rail - pans not included

SPECIFICATIONS

Countertop gas radiant and Glo-Stones char broilers with exceptionally low profile design is only 13 1/4" (337mm) to broiling surface making the XX series broilers ideal for use on refrigerated cabinets while a 24" deep broiling surface provides the largest broiling area and production capacity in its class.

Exterior is all stainless steel with unique air blanket for ventilation and cooler outer temperatures. Front grease trough, slide out stainless steel water pan/grease drawer and 4" (102mm) chrome plated adjustable legs are standard. Interior combustion chamber is fabricated of 11 gauge and 16 gauge HRS and hand welded to form a single unitized body.

The XX models feature 24" long, 216,000 BTU/HR, independently controlled, clog-proof, high efficiency burners located every 4 7/8" (124mm) for maximum heat and feature flame guards attached to the underside of each burner to protect grease from direct contact with flames.

Radiant models feature 14 Gauge, 300-series stainless steel radiant heat deflectors placed directly above each burner for even heat transfer to the broiling surface, while cast iron radiants are optional.

Glo Stones models add flame flare for a richer flavor profile and are ideal for exhibition kitchens.

Standard top grates are cast iron with channels to direct grease to front trough. Grates are 24" (610mm) long with 3/4" (19mm) rib spacing, while several grate types are optional and may be mixed and matched at no additional charge.

Each grate may be manually adjusted in any of three separate tilting positions.

One year limited parts and labor warranty.

Job Item #
GAS CHAR BROILERS G
GLO STONES MODELS Model XX-4 Model XX-6 Model XX-8 Model XX-8 Model XX-10 Model XX-10 Model XX-12 Model XX-12
STANDARD FEATURES
Cast iron top grates for broiling — floating rods or meat grates available at no extra charge 18,000 BUT/HR per burner with individually operated controlled valves located every 4 7/8" Aluminized steel burners feature flame guards - cast iron burners optional Up to 216,000 BTU/HR per broiler in natural or propane gas
All stainless exterior finish Heavy plate steel unitized body construction Low profile, countertop design — only 13 1/4" to broiling/grilling surface Stainless steel slide-out grease drawer/water pan and 4" leg Stainless steel radiant heat deflectors — cast iron radiants of Glo Stones optional 3/4" (19mm) NPT rear gas connection and pressure regulator
Limited one year parts & labor warranty
OPTIONS & ACCESSORIES
Stainless steel front-mounted work deck with or without sauce pan cut-outs Richlite front mounted work deck with or without sauce pan cut-outs
Condiment rail Flame failure safety pilots and CE approval (see XXE models) Cast iron radiants Cast iron burners
Stainless steel equipment stand with or without casters Meat, fish grates, floating, square rod and/or Fajita grates Gas connector hoses Stainless steel splash guards Removable griddle plates Overhead back shelves Tilt back option

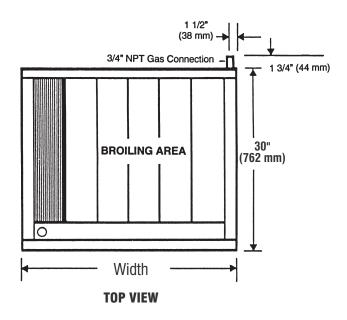
CERTIFICATIONS

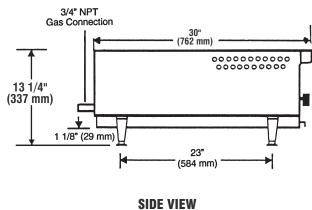


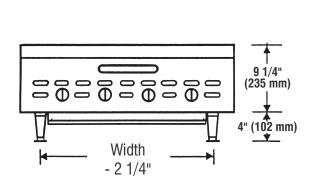
Grate lifters

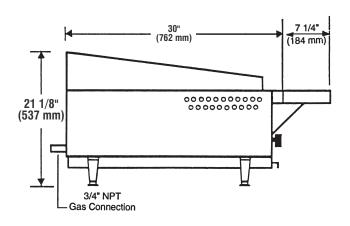












FRONT VIEW

SIDE VIEW
with S/S SPLASH GUARD
and WORK DECK OPTIONS

ALL DIMENSIONS NOMINAL

SHIPPI	NG INFORM	MATIC	N								
			Shipping	g Weight Carton Dimensions							
Model			ants	GloSt			idth		pth	Hei	ght
Model		Lhs.	Kilos	Lhs.	Kilos	Inches	mm	Inches	mm	Inches	mm
XX-4	XX-4GS	250	114	270	123	33	838	33 1/2	851	35	889
XX-6	XX-6GS	355	161	380	173	52 1/2	1335	39 1/2	1003	37	940
XX-8	XX-8GS	435	198	465	211	52 1/2	1335	39 1/2	1003	37	940
XX-10	XX-10GS	515	234	550	250	69	1753	28	711	35	889
XX-12	XX-12GS	595	270	635	289	74	1863	36	914	34	867

GAS SU	JPPLY			
Model		ВТИН	KW	CONNECTION
XX-4	XX-4GS	72,000	21.09	3/4"
XX-6	XX-6GS	108,000	31.64	3/4"
XX-8	XX-8GS	144,000	42.19	3/4"
XX-10	XX-10GS	180,000	52.74	3/4"
XX-12	XX-12GS	216,000	63.27	3/4"

*Under 500 lbs = Shipping class #70 • Over 500 lbs = Shipping class #85

SPECIF	ICATIONS										
		Broilin	g Area	# Top	# of			Overall	Dimensio	ns*	
Model		in.	mm	Grates	Burners	Wi Inches	dth mm	De Inches	pth mm	Heiq Inches	jht mm
XX-4	XX-4GS	21x24	533x610	4	4	26 1/4	667	30	762	13 1/4	337
XX-6	XX-6GS	31 1/2x24	800x610	6	6	36 3/4	933	30	762	13 1/4	337
XX-8	XX-8GS	42x24	1067x610	8	8	47 3/4	1213	30	762	13 1/4	337
XX-10	XX-10GS	52 1/2x24	1334x610	10	10	58 1/4	1480	30	762	13 1/4	337
XX-12	XX-12GS	63x24	1500x610	12	12	68	1727	30	762	13 1/4	337

	Inches	mm
Right	0	0
Left	0	0
Rear	0	0

*Height includes 4" (102 mm) standard legs

