

3779 Champion Blvd., Winston-Salem, NC 27105 1-888-845-9800 Fax# 1-336-245-6453 http://www.Beverage-Air.com

Commercial Refrigeration Equipment General Specification

3 Year Parts/Labor Warranty Additional 2 Year Compressor Warranty

BB GLASS DOOR — BACK BAR WINE REFRIGERATOR

Back bar storage cabinets come in four basic, self-contained models up to 95" wide. Overall height is 37 1/4." Depth is 27" from face of door to back of cabinet. Depth is 23 1/2" from face of door to back of cabinet on Shallow Depth models (BB48 & BB72). Handles project 1 3/4." One size self-contained, end mount model (BB78E) and two remote models (BB58R and BB78R) complete the 27" base series of back bars. Used for storage of red or white wines

CABINET CONSTRUCTION

Standard, cabinet exterior construction is a black steel finish. Stainless exterior options available. Equipped with 2" stainless steel top, BB48 and BB72 is optional. Glass doors are self-closing and include key locks. Magnetic door gaskets provide positive door sealing. Glass doors are field reversible with hinge kit accessory.

Standard interior construction utilizes galvanized steel walls and ceiling. Reinforced floor and doorsills are made from heavy-duty stainless steel to provide long lasting service. Interior, fluorescent lighting is standard.


Environmentally friendly foamed-in-place CFC and HCFC-free polyurethane insulation enhances the structural strength of the cabinet and helps increase energy efficiency.

REFRIGERATION

Refrigeration system uses R134a refrigerant, which is CFC and HCFC-free for compliance with environmental safety concerns. Remote refrigeration models include expansion valve installed. Condensate elimination is automatic and non-electric (except remotes). Provides ample capacity to chill and hold wine temperatures between 40°F to 60°F for storage of red or white wines. Adjustable thermostats standard

ELECTRICAL

Units wired at factory and ready for connection to a 115/60/1 phase, 15 amp dedicated outlet. 8' long cord and plug set included.



BEER EQUIPMENT
GLASS DOOR BACK BAR
REFRIGERATORS
BB-G WINE SERIES

MODELS: BB48G/BB48GY-WINE BB58G-WINE BB68G-WINE BB72G/BB72GY-WINE BB78G-WINE BB94G-WINE











BB68G

BB78G



SPECIAL FEATURES

BB68G has earned the ENERGY STAR®

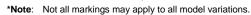












Available From:

Model Specified	Store#
Location	Quantity



BEVERAGE-AIR

Back Bar Glass Door Refrigerators

Models: BB48G-WINE, BB48GY-WINE, BB58G-WINE, BB68G-WINE, BB72G-WINE, BB72GY-WINE, BB78G-WINE, BB94G-WINE

ELECTRICAL CONNECTION

Units pre-wired at factory and include 8' long cord and plug set.



MODEL	BB48G	BB48GY	BB58G	BB68G	BB72G	BB72GY	BB78G	BB94G
EXTERNAL DIMENSIONAL DATA								
Length Overall (inches) Length Overall (mm)	48" 1219	48" 1219	59" 1499	69" 1753	72" 1829	72" 1829	79" 2007	95" 2413
Depth Overall (inches) Depth Overall (mm)	23 1/2" 597	23 1/2" 597	28 3/16" 716	28 3/16" 716	23 1/2" 597	23 1/2" 597	28 3/16" 716	28 3/16" 716
Height Overall— (inches) Height Overall—(mm)	34" 864	34" 864	37 1/4" 946	37 1/4" 946	34" 864	34" 864	37 1/4" 946	37 1/4" 946
Clear Door Width (inches)	16 7/16" x 29	16 7/16" x 29	21" x 29 15/16"	21" x 29 15/16"	17 7/8" x 29 1/4"	17 7/8" x 29 1/4"	21" x 29 15/16"	21" x 29 15/16"
Depth With Door Open 90°	41 3/8"	41 3/8"	50 1/2"	50 1/2"	42 3/4"	42 3/4"	49 5/8"	50 3/4"
Number of doors	2	2	2	2	3	3	3	3
INTERNAL DIMENSIONAL DATA								
NET Capacity (cubic ft.) NET Capacity (Liters)	12.4 351	12.4 351	23.7 671	28 793	20.6 583	20.6 583	33.3 943	39.2 1110
Internal Length Overall (inches) Internal Length Overall (mm)	36" 914	36" 914	55" 1397	65" 1651	60" 1524	60" 1524	75" 1905	91" 2311
Internal Depth Overall (inches) Internal Depth Overall (mm)	18 1/2" 470	18 1/2" 470	23" 584	23" 584	18 1/2" 470	18 1/2" 470	23" 584	23" 584
Internal Height Overall (inches) Internal Height Overall (mm)	29 1/2" 749	29 1/2" 749	32" 813	32" 813	29 1/2" 749	29 1/2" 749	32" 813	32" 813
Number of Shelves	4	4	4	4	6	6	6	6
Number of Kegs (straight wall)	2	2	2	3	3	3	4	5
ELECTRICAL DATA								
Full Load Amperes 115/60/1	6	5	7.4	7.4	6	5	7.4	7.4
ENERGY CONSUMPTION (KWH)	6.33	4.73	5.64	4.01	6.97	5.48	6.09	6.21
REFRIGERATION DATA								
Horsepower	1/4	1/4	1/3	1/3	1/4	1/4	1/3	1/3
WEIGHT DATA								
Gross Weight (Crated lbs)	288	288	378	372	370	370	475	341
Gross Weight (Crated kg)	131	131	172	169	168	168	216	155







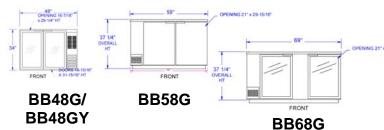


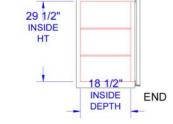




*Note: Not all markings may apply to all model variations.

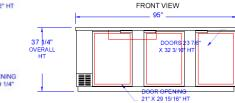
PLAN VIEWS







BB78G



BB72G/BB72GY

BB94G

BEVERAGE-AIR® CORPORATION