Item No	
Quantity_	



BEVERAGE-AIR

3779 Champion Blvd., Winston-Salem, NC 27105 1-888-845-9800 Fax# 1-336-245-6453 http://www.Beverage-Air.com

CUSTOMER'S CHOICE FOR A HOT LOCATION Tested & Certified to Ambient Class of 100°F

BEER EQUIPMENT SLIDING GLASS DOOR BACK BAR REFRIGERATORS BB SLIDING GLASS DOOR SERIES

MODELS: BB48GSY-1-B BB58GS-1-B BB72GSY-1-B

3 Year Parts/Labor Warranty Additional 2 Year Compressor Warranty

BB GLASS DOOR — BACK BAR REFRIGERATOR WITH SLIDING GLASS DOORS

Back bar storage cabinet with sliding glass doors comes in a basic, self-contained 48", 58", or 72" wide model.

CABINET CONSTRUCTION

Standard, cabinet exterior construction includes attractive, wear resistant vinyl on steel in black finish. Galvanized sub top standard on BB48GSY-1-B and BB72GSY-1-B with optional 2" stainless steel top. 2" stainless steel top standard on BB58GS-1-B. Sliding glass doors are self-closing and includes a stayopen feature and lock.

Standard interior construction utilizes galvanized steel walls and ceiling. Reinforced floor made from heavy-duty stainless steel to provide long lasting service. Interior, fluorescent lighting is standard.

Environmentally friendly foamed-in-place CFC and HCFC-free polyurethane insulation enhances the structural strength of the cabinet and helps increase energy efficiency.

REFRIGERATION

Refrigeration system uses R134a refrigerant, which is CFC and HCFC-free for compliance with environmental safety concerns.

Condensate elimination is automatic and non-electric.

ELECTRICAL

Units are wired at factory and ready for connection to a 115/60/1 phase, 15 amp dedicated outlet. 8' long cord and plug set included.

SPECIAL FEATURES

- Sliding glass doors
- Door lock
- Door hold-open feature
- 2-pane lowE door glass



BB48GSY-1-B



BB58GS-1-B











*Note: Not all markings may apply to all model variations.

Available From:

Model Specified	Store#
Location	Quantity



Back Bar Glass Door Refrigerators—Sliding Glass Doors Models: BB48GSY-1-B, BB58GS-1-B, BB72GSY-1-B

MODEL	BB48GSY-1-B	BB58GS-1-B	BB72GSY-1-B
EXTERNAL DIMENSIONAL DATA			
Length Overall (inches) Length Overall (mm)	48" 1219	59" 1499	72" 1829
Depth Overall (inches) Depth Overall (mm)	23 1/4" 591	28 3/16" 716	23 1/4" 591
Height Overall— (inches) Height Overall—(mm)	34" 864	37 1/4" 946	34" 864
Number of doors	2	2	3
INTERNAL DIMENSIONAL DATA			
NET Capacity (cubic ft.) NET Capacity (Liters)	12.1 343	23.8 672	19.4 549
Internal Length Overall (inches) Internal Length Overall (mm)	36" 914	55" 1397	60" 1524
Internal Depth Overall (inches) Internal Depth Overall (mm)	18 1/2" 470	23" 584	18 1/2" 470
Internal Height Overall (inches) Internal Height Overall (mm)	29 1/2" 749	32" 813	29 1/2" 749
Number of Shelves	4	4	6
Number of Kegs (straight wall)	2	2	3
ELECTRICAL DATA			
Full Load Amperes 115/60/1	5	7.4	5.0
REFRIGERATION DATA			
Horsepower	1/4	1/3	1/4
WEIGHT DATA			
Gross Weight (Crated lbs)	306	382	370
Gross Weight (Crated kg)	139	173	168





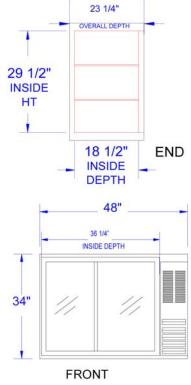




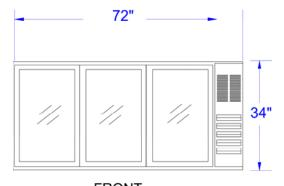


*Note: Not all markings may apply to all model variations.

PLAN VIEWS



BB48GSY-1-B

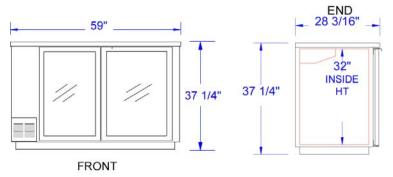


FRONT BB72GSY-1-B

ELECTRICAL CONNECTION

Units are pre-wired at factory and include 8' long cord and plug set.





BB58GS-1-B

BEVERAGE-AIR® CORPORATION