

3779 Champion Blvd., Winston-Salem, NC 27105 1-888-845-9800 Fax# 1-336-245-6453 http://www.Beverage-Air.com

Commercial Refrigeration Equipment General Specification

3 Year Parts/Labor Warranty Additional 2 Year Compressor Warranty

CR5 SERIES—COUNTERTOP REFRIGERATOR

Select from 6 standard models. Used for merchandising and storage of product. Requires minimum countertop space.

CABINET CONSTRUCTION

Heavy duty construction includes baked on white epoxy exterior finish. Stainless steel finish available. Top frame includes lighted sign panel. Door frames are constructed of anodized aluminum.

2" foamed-in-place CFC free polyurethane insulation enhances the structural strength of the cabinet and helps increase energy efficiency.

Field reversible, triple pane tempered glass doors feature heated hinged glass doors. Pass-thru models feature a door on each side for ease of product loading.

Glass end models feature one glass panel per side for enhanced product display.

REFRIGERATION

Forced-air refrigeration system uses R134a refrigerant, which is CFC free for compliance with environmental safety concerns. Operating temperatures as low as 35°F (2°C).

ELECTRICAL

Interior fluorescent lighting enhances product illumination. Units wired at factory and ready for connection to a 115/60/1 phase, 15 amp dedicated outlet. 8' long cord and plug set included.

SPECIAL FEATURES


- Door locks available
- Lighted sign panel standard
- Pass-thru models availahle

ELECTRICAL CONNECTION

Units pre-wired at factory and include 8' Glass end models enlong cord and plug hance product visibility.



115/60/1



COUNTERTOP **MERCHANDISER SERIES C SERIES REFRIGERATOR**

MODELS: CR5 CR5GE CRD5 CRD5GE

















Available From:

Model Specified	Store#
Location	Quantity

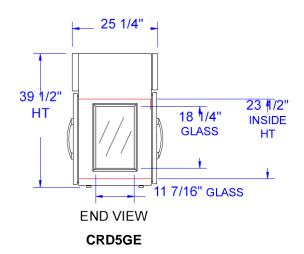


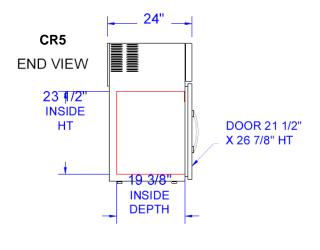
Countertop Merchandiser Series Models: CR5, CR5GE, CRD5, CRD5GE

MODEL	CR5	CR5GE	CRD5	CRD5GE
EXTERNAL DIMENSIONAL DATA				
Length Overall (inches) Length Overall (mm)	22" 559	22" 559	22 1/8" 562	22 1/8" 562
Depth Overall (inches) Depth Overall (mm)	24" 610	24" 610	25 1/4" 641	25 1/4" 641
Height Overall— (inches) Height Overall— (mm)	39 5/8" 1007	39 5/8" 1007	39 1/2" 1003	39 1/2" 1003
Number of doors	1	1	2	2
Depth with Door Open 90 °	41 1/8"	41 1/8"	65 1/2"	65 1/2"
Clear Door Opening (inches)	17 3/8" x 20 1/2"	17 3/8" x 20 1/2"	17 1/2" x 20 3/8"	17 1/2" x 20 3/8"
INTERNAL DIMENSIONAL DATA				
NET Capacity (cubic ft.) NET Capacity (Liters)	5 142	5 142	5.5 156	5.5 156
Internal Length Overall (inches) Internal Length Overall (mm)	17 3/4" 451	17 3/4" 451	17 3/4" 451	17 3/4" 451
Internal Depth Overall (inches) Internal Depth Overall (mm)	19 3/8" 492	19 3/8" 492	21 1/2" 546	21 1/2" 546
Internal Height Overall—(inches) Internal Height Overall—(mm)	23 1/2" 597	23 1/2" 597	23 1/2" 597	23 1/2" 597
Number of shelves	3	3	3	3
ELECTRICAL DATA				
Full Load Amperes 115/60/1	5.9	5.9	5.9	5.9
ENERGY CONSUMPTION (KWH)	3.25	3.25	4.74	4.74
REFRIGERATION DATA				
Horsepower	1/4	1/4	1/4	1/4
WEIGHT DATA				
Gross Weight (Crated lbs)	220	208	222	222
Gross Weight (Crated kg)	100	94	101	101

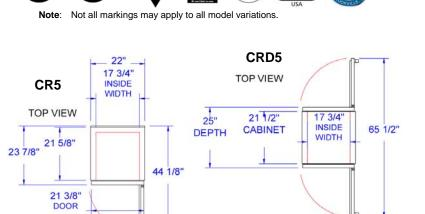
NSF.

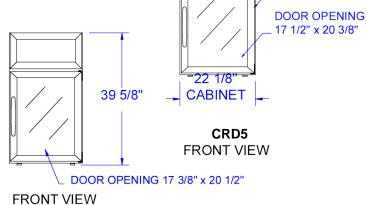
PLAN VIEWS





DOOR 21 1/2" X 26 7/8" HT





BEVERAGE-AIR® CORPORATION

CR5