



## **BEVERAGE-AIR**

3779 Champion Blvd., Winston-Salem, NC 27105 1-888-845-9800 Fax# 1-336-245-6453 http://www.Beverage-Air.com

# Commercial Refrigeration Equipment General Specification

## 3 Year Parts/Labor Warranty Additional 2 Year Compressor Warranty

#### DIRECT DRAW DISPENSERS

Direct Draw Beer Dispensers are available in 6 self-contained models up to 5 kegs capacity. Three models are available as club top (DD50C, DD58C, DD68C) for glasses, cans or bottles storage beneath an easy glide stainless steel lid. Two remote models (DD58R and DD78R) complete the series of direct draws.

#### **CABINET CONSTRUCTION**

Standard, cabinet exterior construction includes attractive, wear resistant vinyl on steel in black exterior finish. Top is made from heavyduty stainless steel including drip tray(s) for easy cleaning.

Doors are self-closing and include key locks. Magnetic gaskets provide positive door sealing.

Standard interior construction utilizes galvanized steel walls and ceiling. Reinforced floor and door sills are made from heavy-duty stainless steel to provide long lasting service.

Foamed-in-place CFC and HCFC-free polyurethane insulation enhances the structural strength of the cabinet and helps increase energy efficiency.

Three-inch (3") insulated towers are provided. Towers are adapted to have a continuous source of cold air channeled into it to keep beer at its coldest, best quality the moment it is dispensed.

Drain tube located at bottom front of cooler for connection to floor drain.

#### REFRIGERATION

Models feature forced air refrigeration to keep beer in kegs ice cold for dispensing. Refrigeration system uses R134a refrigerant, which is CFC and HCFC-free for compliance with environmental safety concerns.

#### ELECTRICAL

Units wired at factory and ready for connection to a 115/60/1 phase, 15 amp dedicated outlet. 8' long cord and plug set included.

#### SPECIAL FEATURES

- Stainless options available
- 3 Club Top models available
- Drain tube located at bottom front of cooler for connection to floor drain.



\*Note: Not all markings may apply to all model variations.

DRAFT BEER EQUIPMENT DIRECT DRAW DISPENSERS DD SERIES

MODELS: DD24 DD50/DD50C DD58/DD58C/DD58R DD68/DD68C DD78/DD78R DD94



Available From:

#### **Model Specified**

**BEVERAGE-AIR** 

Store#

Location

Quantity

### ELECTRICAL CONNECTION

115/60/1

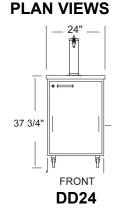
NEMA-5-15P

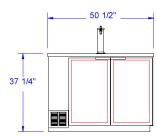
Units pre-wired at factory and include 8' long cord and plug set.



MODEL	DD24	DD50	DD50C	DD58	DD58C	DD58R	DD68	DD68C	DD78	DD78R	DD94
EXTERNAL DIMENSIONAL											
Length Overall (inches) Length Overall (mm)	24" 610	50 1/2" 1283	50 1/2" 1283	59" 1499	59" 1499	59" 1499	69" 1753	69" 1753	79" 2007	79" 2007	95" 2413
Depth Overall (inches) Depth Overall (mm)	29 1/2" 749	28 3/16" 716									
Height Overall— (inches) Height Overall—(mm)	37 3/4" 959	37 1/4" 946	38 3/4" 984	37 1/4" 946	38 3/4" 984	37 1/4" 946	37 1/4" 946	38 3/4" 984	37 1/4" 946	37 1/4" 946	37 1/4" 946
Depth with door open (inches)	46 3/4"	46 3/4"	46 3/4"	50 9/16"	50 9/16"	50 9/16"	50 9/16"	50 9/16"	50 9/16"	50 9/16"	50 9/16"
Number of doors	1	2	2	2	2	2	2	2	3	3	3
INTERNAL DIMENSIONAL											
NET Capacity (cubic ft.) NET Capacity (Liters)	7.8 221	19.8 561	19.8 561	23.8 674	23.8 674	23.8 674	28.4 804	28.4 804	34.2 968	34.2 968	39.7 1110
Internal Length Overall (inches) Internal Length Overall (mm)	19" 483	46 1/2" 1181	46 1/2" 1181	55" 1397	55" 1397	55" 1397	65" 1651	65" 1651	75" 1905	75" 1905	91" 1905
Internal Depth Overall (inches) Internal Depth Overall (mm)	23 3/4" 603	23" 584									
Internal Height Overall (inches) Internal Height Overall (mm)	29 1/2" 749	32" 813									
Number of Kegs (1/2 barrel)	1	2	2	3	3	3	3	3	4	5	5
ELECTRICAL DATA											
Full Load Amperes 115/60/1	4.0	7.4	7.4	7.4	7.4	.5	7.4	7.4	7.4	.5	7.4
ENERGY CONSUMPTION	N/A	3.69	3.69	4.37	4.37	n/a*	3.55	3.55	4.02	n/a*	4.8
REFRIGERATION DATA											
Horsepower	1/5	1/3	1/3	1/3	1/3	remote	1/3	1/3	1/3	remote	1/3
WEIGHT DATA											
Gross Weight (Crated lbs)	180	314	330	343	368	298	370	414	417	386	458
Gross Weight (Crated kg)	82	142	150	156	167	135	168	188	189	175	208

NSF





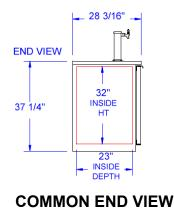




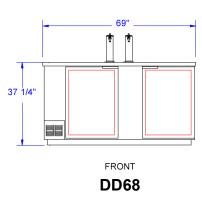
79

**DD58** 

\*Note: Not all markings may apply to all model variations. \*N/A: Not available at time of printing.

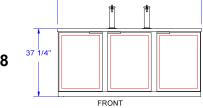


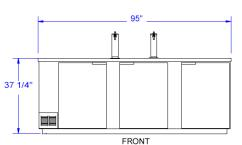
Uj



## DD78

**DD94** 





## **BEVERAGE-AIR<sup>®</sup> CORPORATION**

3779 Champion Blvd. • Winston-Salem, NC 27105 USA • (336) 245-6400 • Fax (336) 245-6453 • (888) 845-9800 • www.beverage-air.com

Specifications are subject to change without prior notice. 05/13