Item No	
Quantity	



BEVERAGE-AIR

3779 Champion Blvd., Winston-Salem, NC 27105 1-888-845-9800 Fax# 1-336-245-6453 http://www.Beverage-Air.com

Commercial Refrigeration Equipment General Specification

3 Year Parts/Labor Warranty Additional 2 Year Compressor Warranty

CABINET CONSTRUCTION

- Exterior—Stainless steel exterior.
- Interior—Stainless steel interior.
- Insulation—2" foamed-in-place CFC and HCFC-free polyurethane insulation.

DIGITAL THERMOMETER

• Exterior digital thermometer provides a digital display of cabinet temperatures.

REFRIGERATION SYSTEM

- Top mount, environmentally friendly refrigeration system maintains product temperatures of 36 38°F.
- Factory engineered, self-contained refrigeration system uses environmentally friendly (CFC and HCFC-free) R134A refrigerant.

DOORS

- Choose from solid door or half-solid door configuration.
- Anti-microbial door handles and door locks are standard.
- Field reversible doors and cam lift hinges standard. Positive seal self-closing door(s) with 120° stay open feature.
- Snap-in door gaskets of one piece construction, removable without tools for ease of cleaning.

SHELVING

- Three (3) heavy duty epoxy coated wire shelves per section standard. Four (4) shelf clips included per shelf (field installed).
- Shelves are adjustable in ½" increments. Four (4) interior pan slide kits available for field installation (see catalog).

MODEL FEATURES

- Incandescent interior lighting.
- 6" heavy-duty legs included. 3" or 6" casters are optional.
- Cord and plug pre-wired 115/60/1 phase.
- UL-EPH and CUL for open food product.



*Note: Not all markings may apply to all model variations.

TOP MOUNTED PASS-THRU REFRIGERATORS PRD SERIES SOLID AND HALF-SOLID DOORS

MODELS: PRD1-1AS PRD2-1AS PRD3-1AS

PRD1-1AHS PRD2-1AHS PRD3-1AHS



PRD1-1AS



Available From:

Location

Store#

Quantity

BEVERAGE-AIR

(UL

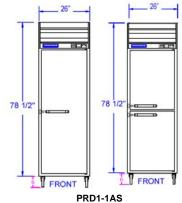
US

*Note: Not all markings may apply to all model variations.

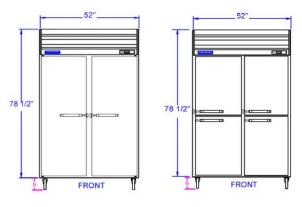
PLAN VIEWS

Top Mount, Pass-Thru Refrigerators Models: PRD1, PRD2, PRD3 (-S) Solid Door Models, (-HS) Half-Solid Door Models

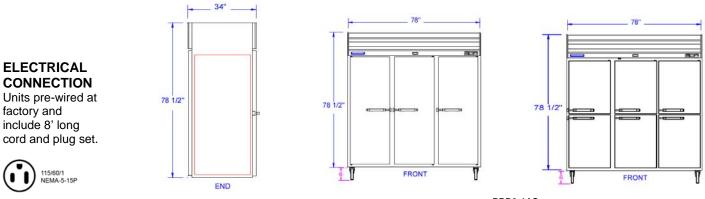
MODEL	PRD1-1AS PRD1-1AHS	PRD2-1AS PRD2-1AHS	PRD3-1AS PRD3-1AHS
EXTERNAL DIMENSIONAL DATA			
Length Overall (inches) Length Overall (mm)	26" 660	52" 1321	78" 1981
Depth Overall—(inches) less handle Depth Overall—(mm) less handle	34" 864	34" 864	34" 864
Height Overall— (inches) less casters Height Overall— (mm) less casters	78 1/2" 1994	78 1/2" 1994	78 1/2" 1994
Number of doors	2 4	4 8	6 12
INTERNAL DIMENSIONAL DATA			
NET Capacity (cubic ft.) NET Capacity (Liters)	24 680	49.7 1407	78.7 2229
Number of shelves	3	6	9
ELECTRICAL DATA			
Full Load Amperes 115/60/1	5.7	9.4	10.6
REFRIGERATION DATA			
Horsepower	1/4	1/3	1/2
WEIGHT DATA			
Gross Weight (Crated lbs)	395	660	912
Gross Weight (Crated kg)	179	299	414







PRD2-1AS PRD2-1AHS



PRD3-1AS PRD3-1AHS

BEVERAGE-AIR® CORPORATION