

3779 Champion Blvd., Winston-Salem, NC 27105 1-888-845-9800 Fax# 1-336-245-6453 http://www.Beverage-Air.com

Commercial Refrigeration Equipment General Specification

3 Year Parts/Labor Warranty Additional 2 Year Compressor Warranty

CABINET CONSTRUCTION

- Exterior—Stainless steel exterior.
- Interior—Stainless steel interior.
- Insulation—2" foamed-in-place CFC and HCFC-free polyurethane insulation.

DIGITAL THERMOMETER

 Exterior digital thermometer provides a digital display of cabinet temperatures.

REFRIGERATION SYSTEM

- Top mount, environmentally friendly refrigeration system maintains product temperatures of 36 38°F.
- Factory engineered, self-contained refrigeration system uses environmentally friendly (CFC and HCFC-free) R134A refrigerant.

DOORS

- Choose from glass door or half-glass door configuration.
- Anti-microbial door handles are standard.
- Doors feature cam lift hinges as standard. Positive seal self-closing door(s) with 120° stay open feature.
- Snap-in door gaskets of one piece construction, removable without tools for ease of cleaning.

SHELVING

- Three (3) heavy duty epoxy coated wire shelves per section standard. Four (4) shelf clips included per shelf (field installed).
- Shelves are adjustable in ½" increments. Four (4) interior pan slide kits available for field installation (see catalog).

MODEL FEATURES

- Fluorescent interior lighting.
- 6" heavy-duty legs included. 3" or 6" casters are optional.
- Cord and plug pre-wired 115/60/1 phase.
- UL-EPH and CUL for open food product.



*Note: Not all markings may apply to all model variations.

Item No. ______Quantity _____

TOP MOUNTED PASS-THRU REFRIGERATORS PRD SERIES

GLASS AND HALF-GLASS DOORS

MODELS: PRD1-1BG PRD2-1BG PRD3-1BG

PRD1-1BHG PRD2-1BHG PRD3-1BHG



PRD2-1BHG

Available From:

Model Specified	Store#
Location	Quantity



Top Mount, Pass-Thru Refrigerators Models: PRD1, PRD2, PRD3 (-BG) Glass Door Models, (-BHG) Half-Glass Door Models

MODEL	PRD1-1BG	PRD2-1BG	PRD3-1BG
	PRD1-1BHG	PRD2-1BHG	PRD3-1BHG
EXTERNAL DIMENSIONAL DATA			
Length Overall (inches)	26"	52"	78"
Length Overall (mm)	660	1321	1981
Depth Overall—(inches) less handle	34"	34"	34"
Depth Overall—(mm) less handle	864	864	864
Height Overall— (inches) less casters	78 1/2"	78 1/2"	78 1/2"
Height Overall— (mm) less casters	1994	1994	1994
Number of doors	2	4	6
	4	8	12
INTERNAL DIMENSIONAL DATA			
NET Capacity (cubic ft.)	24	49.7	78.7
NET Capacity (Liters)	680	1407	2229
Number of shelves	3	6	9
ELECTRICAL DATA			
Full Load Amperes 115/60/1	6.0	12.0	14.0
REFRIGERATION DATA			
Horsepower	1/3	3/4	1
WEIGHT DATA			
Gross Weight (Crated lbs)	471	817	1144
	471	660	1152
Gross Weight (Crated kg)	214	371	519
	214	299	523







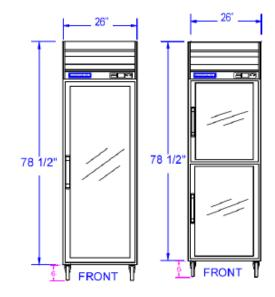




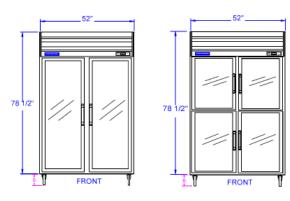


*Note: Not all markings may apply to all model variations.

PLAN VIEWS



PRD1-1BG PRD1-1BHG

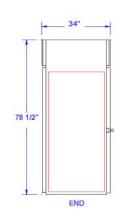


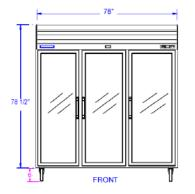
PRD2-1BG PRD2-1BHG

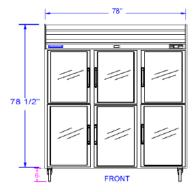
ELECTRICAL CONNECTION Units pre-wired at

factory and include 8' long cord and plug set.









PRD3-1BG PRD3-1BHG

BEVERAGE-AIR® CORPORATION