

3779 Champion Blvd., Winston-Salem, NC 27105 1-888-845-9800 Fax# 1-336-245-6453 http://www.Beverage-Air.com

CUSTOMER'S CHOICE FOR A HOT KITCHEN Tested & Certified to Ambient Class of 100°F

3 Year Parts/Labor Warranty Additional 2 Year Compressor Warranty

SPE72 ELITE SERIES — MEGA TOP

Fifty percent greater pan capacity than the all around standard prep table. Features enhanced refrigeration system. Improved airflow and less temperature gradient inside the cabinet. Better airflow management and uniform temperature distribution throughout the cabinet. Pans are cooled from the bottom, eliminating the necessity of air blanket. Airflow assures that product in open containers is kept below 41°F and above freezing. This translates into increased product shelf life, higher quality food, better food appearance, fresher product and a reduction of bacteria build-up to combat food-borne illnesses.

CABINET CONSTRUCTION

Exterior construction includes heavy-duty stainless steel finish on front, sides, top, door(s) and grille. Removable hoods and insulated lid assemblies are made of matching stainless steel. Cabinet back and bottom are constructed of galvanized steel. Interior liner is made of aluminum for superior resistance to corrosion.

Doors are mounted to face of cabinet on cartridge style hinges permitting them to self close under their own weight. Hinges also allow doors to stay open 120° and permit easy door removal for service and cleaning if required. A plug in type vinyl magnetic gasket is attached to each door for positive seal. Door handle is made from extruded aluminum with a black anodized finish. It is contoured to permit easy opening of doors with fingers from both top and bottom of handle.

Cabinet insulation is CFC free foamed-in-place polyurethane of twoinch minimum thickness. Six-inch casters, 2 with brakes, are standard. Legs are available as an option.

Cutting board supplied with cabinet is 10" wide constructed of highdensity white polyethylene plastic. It is readily removable for cleaning. Two epoxy-coated steel wire shelves per section are supplied as standard. Pans furnished are 4" deep and made of polycarbonate plastic.

REFRIGERATION

More robust refrigeration system provides added capacity and efficiency. Systems are designed using CFC free R134a refrigerant. Forced air from evaporator is moved under pans, which are recessed 2" from top of cabinet. Forced air over the condenser is drawn from back and bottom of cabinet. Automatic condensate evaporator is provided to eliminate the need of floor drains.



FOOD PREPARATION SERIES PREP TABLES SPE72 ELITE SERIES MEGA TOP

MODELS: **SPE72-12M SPE72-18M** SPE72-24M **SPE72-30M**



ELECTRICAL CONNECTION

Units pre-wired at factory and include 8' long cord and plug



Available From:









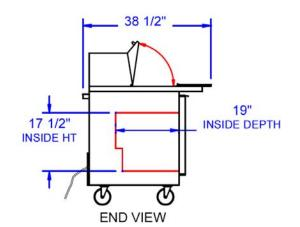


Model Specified	Store#
Location	Quantity

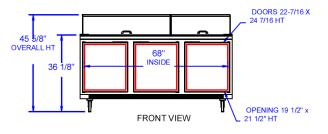


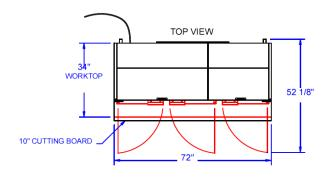
Food Preparation Table — Mega Top Models: SPE72-12M, SPE72-18M, SPE72-24M, SPE72-30M

MODEL	SPE72-12M	SPE72-18M	SPE72-24M	SPE72-30M
EXTERNAL DIMENSIONAL DATA				
Length Overall (inches) Length Overall (mm)	72" 1829	72" 1829	72" 1829	72" 1829
Depth Overall (inches) Depth Overall (mm)	36 5/8" 930	36 5/8" 930	36 5/8" 930	36 5/8" 930
Height Overall— (inches) Height Overall— (mm)	45 1/2" 1156	45 1/2" 1156	45 1/2" 1156	45 1/2" 1156
Number of doors	3	3	3	3
Depth with Door Open 90 °	50 7/8"	50 7/8"	50 7/8"	50 7/8"
Clear Door Opening (inches)	19 1/2" x 21 1/2"			
INTERNAL DIMENSIONAL DATA				
NET Capacity (cubic ft.) NET Capacity (Liters)	21.5 609	21.5 609	21.5 609	21.5 609
Internal Length Overall (inches) Internal Length Overall (mm)	68" 1727	68" 1727	68" 1727	68" 1727
Internal Depth Overall (inches) Internal Depth Overall (mm)	19 1/4" 489	19 1/4" 489	19 1/4" 489	19 1/4" 489
Internal Height Overall—(inches) Internal Height Overall—(mm)	17 1/2" 445	17 1/2" 445	17 1/2" 445	17 1/2" 445
Number of shelves	6	6	6	6
ELECTRICAL DATA				
Full Load Amperes 115/60/1	9.6	9.6	9.6	9.6
ENERGY CONSUMPTION (KWH)	4.4	4.4	4.4	4.4
REFRIGERATION DATA				
Horsepower	1/3	1/3	1/3	1/3
WEIGHT DATA			_	_
Gross Weight (Crated lbs)	406	404	404	415
Gross Weight (Crated kg)	184	183	183	188



PLAN VIEWS









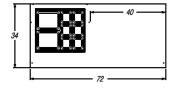




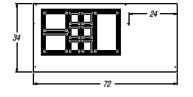




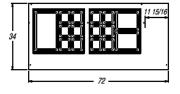
SPE72-12M TOP VIEW



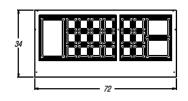
SPE72-18M TOP VIEW



SPE72-24M TOP VIEW



SPE72-30M TOP VIEW



BEVERAGE-AIR® CORPORATION