

3779 Champion Blvd., Winston-Salem, NC 27105 1-888-845-9800 Fax# 1-336-245-6453 http://www.Beverage-Air.com

# Commercial Refrigeration Equipment General Specification

# 3 Year Parts/Labor Warranty Additional 2 Year Compressor Warranty

#### WTRD36 MODEL

Versatile, compact (29" depth) model for under the counter refrigerated storage of food products. Working height is 35 5/8".

#### **CABINET CONSTRUCTION**

Heavy duty construction includes exterior stainless steel on front, sides, drawers and grille. Stainless steel 2 1/2" thick worktop with 4" high removable backsplash. Cabinet back and bottom are galvanized steel. Interior liner is made of aluminum for longer lasting corrosion protection. Interior thermometer is standard.

Cabinet insulation is CFC and HCFC-free foamed-in-place polyurethane of two-inch minimum thickness. 6" high casters are standard, 2 include brakes. 6" legs and 3" casters are available as options.

#### DRAWER CONSTRUCTION

Drawer frames are constructed of heavy-duty stainless steel and are supported on heavy-duty telescoping drawer slides for maximum support of stored food products. Slides have locking mechanism to prevent from drawers being pulled off of cabinets. Upper pull-out drawers accommodate 6" deep pans. Lower pull-out drawers accommodate two 4" deep pans. Heavy-duty pan divider supports are supplied. Foodservice pans for drawers are not included. Snap-type vinyl magnetic gasket is attached to each drawer for positive seal. Drawers extend 15 3/4" (when opened).

#### REFRIGERATION

Refrigeration system utilizes R134a refrigerant governed by a capillary tube system. Automatic (non-electric) condensate evaporator is provided. Interior forced-air system with high humidity evaporator coils, provides the ideal environment for food preservation.

#### **ELECTRICAL**

Units wired at factory and ready for connection to a 115/60/1 phase, 15 amp dedicated outlet. 8' long cord and plug set included.

\*Note: Overall heights of casters may vary with different types of casters depending upon caster manufacturer designations.












\*Note: Not all markings may apply to all model variations.



WORK TOP REFRIGERATOR WITH DRAWERS WTRD36 MODELS: WTRD36A



WTRD36A

#### SPECIAL FEATURES

- 6" casters, two with brakes standard.
- Optional 6" legs or 3" casters available

#### **ELECTRICAL CONNECTION**

Units pre-wired at factory and include 8' long cord and plug set.



115/60/1 NEMA-5-15P

Available From:

Model Specified	Store#
Location	Quantity



## Standard Worktop Refrigerator Cabinet Models: WTRD36A

MODEL	WTRD36A		
EXTERNAL DIMENSIONAL DATA			
Length Overall (inches) Length Overall (mm)	36" 914		
Depth Overall (inches) - Less handle Depth Overall (mm) - Less handle	29 1/4" 743		
Height Overall— on 6" casters (inches)* Height Overall—on 6" casters (mm)*	39 1/2" 1003		
Top Drawer Extension (when opened)	17 3/4"		
Bottom Drawer Extension (when	15 3/4"		
Number of Drawers	2		
INTERNAL DIMENSIONAL DATA			
NET Capacity (cubic ft.) NET Capacity (Liters)	8.5 241		
Internal Length Overall (inches) Internal Length Overall (mm)	32" 813		
Internal Depth Overall (inches) Internal Depth Overall (mm)	20" 508		
Internal Height Overall (inches) Internal Height Overall (mm)	23" 584		
ELECTRICAL DATA			
Full Load Amperes 115/60/1	3.3		
ENERGY CONSUMPTION (KWH)	N/A*		
REFRIGERATION DATA			
Horsepower	1/5		
WEIGHT DATA			
Gross Weight (Crated lbs)	210		
Gross Weight (Crated kg)	95		

\*Note: Overall heights of casters may vary with different types of casters depending upon caster manufacturer designations.







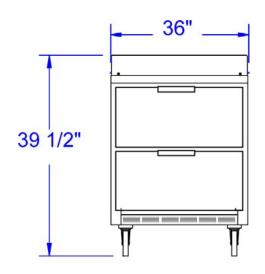




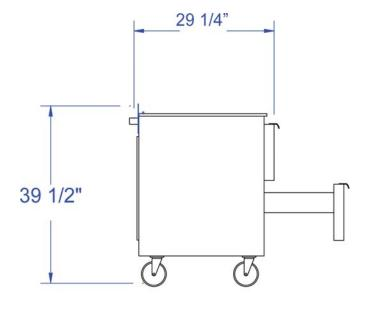
### DRAWER SUPPORT CAPACITY

MODEL	# OF PAN SUPPORTS (SUPPLIED)	POSSIBLE PAN COMBINATION
WTRD36A	1 WIDE	(4) 1/3 SIZE PANS <b>OR</b>
	and	(1) FULL SIZE PAN + (1) 1/3 SIZE PAN <b>OR</b>
	2 NARROW	(8) 1/6 SIZE PANS

## **PLAN VIEWS**



## FRONT VIEW



**END VIEW** 

## **BEVERAGE-AIR® CORPORATION**