BLODGETT



DS-KLT

Direct Steam Tri-Leg Tilting Kettle



OPTIONS AND ACCESSORIES

(AT ADDITIONAL CHARGE)

- Etched markings
 - ☐ Gallons
 - ☐ Litres
- Strainers
 - ☐ 1/8" perforated disc strainer
 - ☐ 1/4" perforated disk strainer
 - Solid disc strainer
 - Lip strainer
- Covers
 - ☐ Lift-off cover available for 20 to 80-gallon models
 - ☐ Counter-balanced cover available on 40 to 80-gallon models
- Faucets
- Single pantry
 - Double pantry
- **■** Tangent Draw Offs
 - ☐ 2" draw off
 - ☐ 3" draw off
- Basket insertsCold water cooling
- Steam trap assemblies
- ☐ Kettle brush kit
- ☐ Pan carrier for 40 and 60 gallon kettles
- Contour measuring strip

Project	
Item N	0
Quanti	ty
	odel 20DS-KLT - 20 gallon (76 litres) direct steam tri-leg tilting kettle
u IVIC	odel 40DS-KLT - 40 gallon (151 litres) direct steam tri-leg tilting kettle

- ☐ Model 60DS-KLT 60 gallon (227 litres) direct steam tri-leg tilting kettle
- ☐ Model 80DS-KLT 80 gallon (303 litres) direct steam tri-leg tilting kettle

CONSTRUCTION

- 316 stainless steel, one-piece welded construction
- 2/3 jacketed kettle
- All exposed surfaces shall be stainless steel
- Heavy, durable bar rim with a continuous seal weld on the underside to ensure maximum durability and sanitation.
- Trunnion-mounted to stainless steel yoke stand with tubular leg supports
- Self-locking gear tilt mechanism and rotary steam joint are completely enclosed in stainless steel housing, mounted on the right kettle support arm
- Large hand crank provides easy operator tilting and precise pouring control
- Heavy-duty, butterfly-shaped pouring lip welded to the top rim of kettle to ensure proper pouring control at all times
- ASME shop-inspected, stamped and registered with the National Board for operation up to a maximum working pressure of 25 PSI

STANDARD FEATURES

- Faucet bracket
- 2" sanitary tangent drawoff
- One year parts and labor warranty*
- * For all international markets, contact your local distributor.

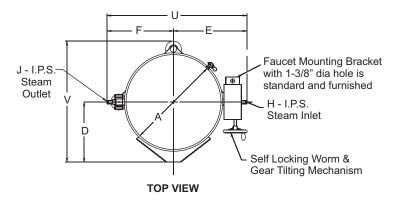


BLODGETT

www.blodgett.com
44 Lakeside Avenue, Burlington, VT 05401
Phone: (802) 658-6600 • Fax: (802) 864-0183



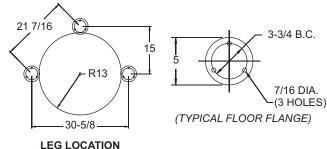
DS-KLT TRI-LEG TILTING KETTLE

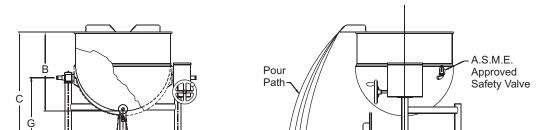




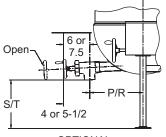
NOTES: APPROVAL/STAMP

- Approximately 5 PSI required to push condensation up drain tube.
- 2. Leg flanges must be securely anchored t the floor.
- 3. Dimensions refer to kettles with 2" drawoff valve.





Adjustable Leg Flanges (5/8")



OPTIONAL 2" or 3" compression disk type sanitary drawoff valve

CODC KLT

ONDO VI T

FRONT VIEW

SIDE VIEW

20DC VI T

Κ

Max. Pour Path

Approximate

SHORT FORM SPECIFICATIONS

Condensate

Drain Tube

Provide Blodgett model 20DS-KLT (20 gallon), 40DS-KLT (40 gallon), 60DS-KLT (60 gallon), 80DS-KLT (80 gallon) or 100DS-KLT (100 gallon) direct steam tri-leg tilting kettle. Unit shall be stainless steel, 2/3 jacketed, direct steam stationary kettle. Solid one-piece welded construction of type 316 stainless steel liner and 304 stainless steel jacket with heavy-duty reinforced bar rim and extra heavy, wide pouring lip welded to top rim of kettle. Quick-action self locking worm gear tilt mechanism standard. Kettle mounted on heavy stainless steel tubular stand with adjustable flanged feet. NSF-listed. ASME codeconstructed and National Board registered for operation up to 25 PSI. Provide options and accessories as indicated.

Jacket Drain

Petcock

MAXIMUM PRESSURE (all models):

25 PSI (173 kPa) (optional higher working pressure is available)

SHIPPING INFORMATION:

Approx. Weight:

20DS-KLT 235 lbs. (107 kg) 40DS-KLT 275 lbs. (125 kg) 60DS-KLT 309 lbs. (140 kg) 80DS-KLT 440 lbs. (200 kg)

NOTE: The company reserves the right to make substitutions of components without prior notice.

	20DS-KLT	40DS-KLT	60DS-KLT	80DS-KLT
Α	20 (508)	26 (660)	30 (762)	32 (813)
В	18.5 (470)	22 (559)	25 (635)	29 (737)
С	36 (914)	36 (914)	44 (1118)	48 (1219)
D	13 (330)	17 (432)	19 (483)	20 (508)
E	20.13 (511)	23.75 (603)	25.75 (654)	26.75 (680)
F	16.13 (410)	19.25 (489)	21.25 (540)	22.25 (565)
G	23.63 (600)	23.5 (597)	29.25 (743)	31.25 (794)
Н	0.75 (19)	0.75 (19)	0.75 (19)	0.75 (19)
J	0.75 (19)	0.75 (19)	0.75 (19)	0.75 (19)
K	10.63 (270)	6.5 (165)	10.25 (260)	11.25 (286)
L	21 (533)	32 (813)	31 (787)	31 (787)
M	12.31 (313)	15.31 (389)	17.31 (440)	18.75 (476)
N	13.38 (340)	15 (381)	16.75 (426)	16.75 (426)
Р	9.5 (241)	12.5 (317)	12 (305)	13 (330)
R	12.5 (317)	13.5 (343)	14.5 (368)	13.75 (349)
S	15 (381)	11.5 (292)	16.5 (419)	16.5 (419)
T	14.75 (375)	11.25 (286)	16.25 (413)	16.25 (413)
U	36.25 (921)	43 (1092)	47 (1194)	49 (1245)
V	28.88 (733)	34.5 (876)	38.25 (972)	39.25 (997)
W	12.38 (314)	12.5 (318)	14.75 (375)	16.75 (426)

ANDE KLT

BLODGETT