

Camdollies®

For Tray and Sheet Pan Camcarrier® With Handle

Models CD1826MTC (No photo shown), CD1826MTCHB


Features & Benefits



- Make any job easier by smoothly transporting the Tray and Sheet Pan Camcarrier, Model 1826MTC, with this rugged and reliable Camdolly!
- · Load capacity is 350 lbs. (159 Kg.).
- One-piece seamless, double-wall, high-density polyethylene construction is extremely durable. Won't dent, crack, rust, chip or break.
- Rounded corners protect walls, equipment, and furniture from damage.
- Foamed-in-place polyurethane insulation adds greater structural strength and reduces noise.
- Easy to clean can be wiped down or steam cleaned.
- Molded-in handle is sturdy and provides controlled handling and maneuvering. Won't bend or break.
- Heavy-duty casters are bolted into molded-in steel plates.
 Provides quiet service and greater durability when fully loaded

Model CD1826MTC - Four each 5" (12,7 cm) casters, 2 fixed, 2 swivel, 1 w/ brake Model CD1826MTCHB - Two each rear 10" (25,4 cm) Easy Wheels and 2 each 5" (12,7 cm) swivel casters, 1 w/ brake

- · No assembly required.
- · Available in 7 colors.





For Camcarrier 1826MTC (Camcarrier for Trays & Sheet Pans)



Approvals

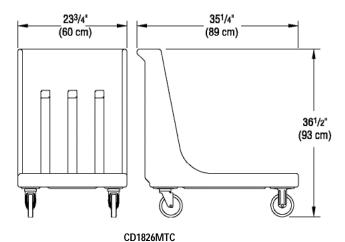




Camdollies®

For Tray and Sheet Pan Camcarrier® With Handle

Models CD1826MTC (No photo shown), CD1826MTCHB

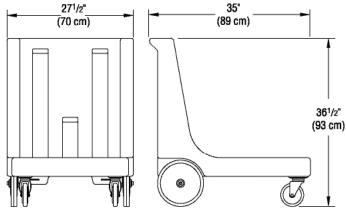


Item No.

Specifier Identification No. _____

Model No.

Quantity_



CD1826MTCHB (With Easy Wheels)

Dimension Tolerance: +/- 1/4" (0,64 cm)

Specifications

Code	Description	Load Capacity	Interior Dimensions W x L	Exterior Dimensions L x W x H	Case Ibs./cube Kg/m³
CD1826MTC	Camdolly	350 lbs. (159 Kg.)	22" x 28½" (56 x 72 cm)	351/4" x 233/4" x 361/2" (89 x 60 x 93 cm)	35 (17.40) 16 (0,49)
CD1826MTCHB	Camdolly	350 lbs. (159 Kg.)	21½" x 28½;" (56 x 73 cm)	35" x 27½" x 36½" (89 x 70 x 93 cm)	48 (20.98) 22 (0,59)

Architect Specs

The Camcarrier transport cart shall be a Camdolly, Cambro Model CD1826MTC or CD1826MTCHB manufactured by Cambro Mfg. Co., Huntington Beach, CA 92648 U.S.A. It shall be constructed of single-molded, seamless, double-wall, high-density polyethylene and thick foam injected polyurethane. It shall transport the Tray and Sheet Pan Camcarrier, Model 1826MTC. It shall be available with a load capacity up to 350 lbs. (159 Kg.). It shall have rounded corners. It shall have a molded-in handle. It shall be available with 4 each 5" (12,7 cm) swivel casters, no brake. Or it shall be available with 2 each 10" (25,4 cm) Easy Wheels and 2 each 5" (12,7 cm) swivel casters, 1 w/ brake. The casters shall be bolted into molded-in metal plates. It shall not require any assembly and shall be available in 7 colors.

Standard Colors

☐ Coffee Beige (157)

☐ Green (519)

- ☐ Dark Brown (131) ☐ Gray (180)
- ☐ Black (110)

☐ Slate Blue (401)

☐ Brick Red (402)

Approvals



