

STEAMCHEF™ BOILERLESS CONVECTION STEAMERS

Project
Item
Quantity
FCSI Section
Approval
Date

SteamChef ™ 3 & 6 Equipment Stands

OPEN TYPE STAND, ALL STAINLESS STEEL.



Cleveland Standard Features

- Preset mounting holes for positioning unit into proper location
- All stainless steel welded construction with:

 1 1/4" square tubing for UNISTAND25 and UNISTAND34

 1 1/2" square tubing ES26304066E and ES26304466G
- Level adjustable feet (rear feet are flanged for floor bolting)
- Stainless steel bottom shelf

Accessories

- POSK Pull-Out Shelf Kit (P/N 111724)*
- URK Pan Rack Kit (P/N 111726)*
- *Not available for ES26304066E and ES26304466G

Combination Units



(2) 22CET3.1

Requires field installation. This combination includes:

- 2-each 22CET3.1 SteamChef[™] Counter Top Steamers
- 1-each ChefStackIt Direct Stacking Kit and install hardware
- 1-each UNISTAND25 Equipment Stacking Stand
- · Common drain and water connection manifold



(2) 22CET6.1

Requires field installation. This combination includes:

- 2-each 22CET6.1 SteamChef[™] Counter Top Steamers
- ES26304066E Stacking Stand (PN 111467E)
- Common drain and water connection manifold



(2) 22CGT33.1

Requires field installation. This combination includes:

- 2-each 22CGT3.1 SteamChef[™] Counter Top Steamers
- 1-each ES26304433G Equipment Stacking Stand
- Common drain and water connection manifold

MODELS: UNISTAND25 ELECTRIC UNITS - two 22CET3.1 or one 22CET6.1

GAS UNITS - one 22CGT3.1 or one 22CGT6.1 or two 22CGT3.1 or two 22CGT6.1 or one 22CGT3.1 on top of one 22CGT6.1

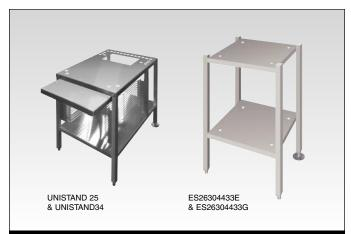
UNISTAND34 ELECTRIC UNITS - two 22CET3.1 or one 22CET6.1

GAS UNITS - one 22CGT3.1 or one 22CGT6.1

☐ ES26304066E ELECTRIC UNITS - two 22CET6.1
☐ ES26304433G GAS UNITS - two 22CGT3.1
☐ ES26304466G GAS UNITS - two 22CGT6.1 gr

one 22CGT3.1 on top of one 22CGT6.1

Additional Stacking Kits required if purchased separately, contact factory.



Short Form Specifications

Shall be CLEVELAND, ______ open type Equipment Stands for mounting one or two **SteamChef ^{\text{TM}} 3**'s or **6**'s. All Stainless Steel welded construction with; 1 1/4" square tubing for UNISTAND25 and UNISTAND34; 1 1/2" square tubing for ES263044__. Furnished with Level Adjustable Feet (rear feet are flanged for floor bolting). Preset mounting Holes for positioning unit into proper location.



(2) 22CGT63.1

Requires field installation. This combination includes:

- 1-each 22CGT6.1 & 22CGT3.1 SteamChef[™]
 Counter Top Steamers
- ES26304466G Stacking Stand (PN 113130G)
- · Common drain and water connection manifold

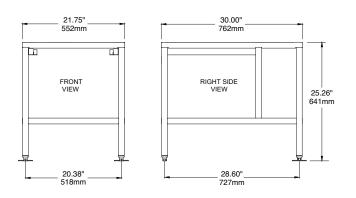
(2) 22CGT66.1

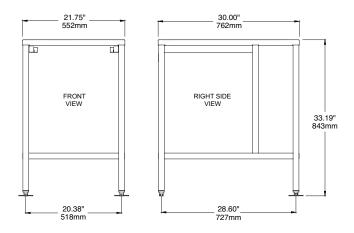
Requires field installation. This combination includes:

- 2-each 22CGT6.1 SteamChef[™] Counter Top Steamers
- ES26304466G Stacking Stand (PN 113130G)
- · Common drain and water connection manifold

SECT. B PAGE 19

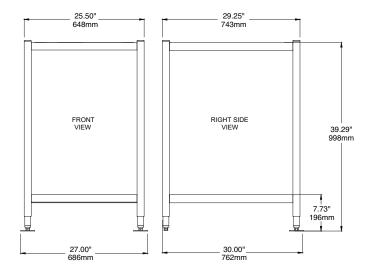




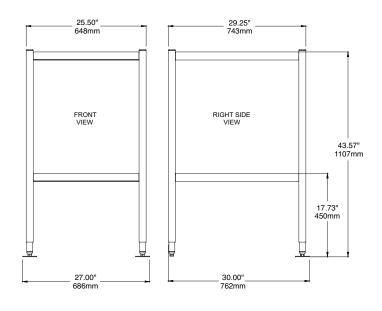


MODEL: UNISTAND25

MODEL: UNISTAND34



MODEL: ES26304066E



25.50"
648mm

743mm

FRONT
VIEW

RIGHT SIDE
VIEW

43.57"
1107mm

7.73"
196mm

30.00"
762mm

MODEL: ES26304433G MODEL: ES26304466G