

GAS KETTLES

Project
Item
Quantity
FCSI Section
Approval
Date

TABLE TOP, GAS-FIRED KETTLES

TILTING, 2/3 STEAM JACKETED "SPLASH PROOF SERIES" 6 or 12 GALLONS (23 or 45 LITERS)

Cleveland Standard Features

- Self contained gas tilting kettle is easily installed, only needs a gas connection and a 115 volt outlet.
- Precise, consistent temperature control, less than 1°C temperature variance (ideal for simmering). Operating temperature range from 145°- 260°F (63°C-127°C).
- "Splash Proof" solid state control panel for temperature, low water safety, and power "on/off" switch. Accurate L.E.D. indicators for heat cycle and low water warning.
- Kettle and all exterior surfaces are a 304 Stainless Steel with a #4 finish.
- Energy efficient (65%), high performance gas-fired heating system for fast heat up and recovery time:
 - Six gallon model with a 34,000 BTU firing rate, and 22,100 BTU directly applied to the product.
 - Twelve gallon model with a 53,000 BTU firing rate, and 34,450 BTU directly applied to the product.
- Supplied with Gas Pressure Regulator.
- Standard for natural gas operation.
- Self locking marine type tilting mechanism prevents accidental tilting. Balanced design makes it easy to tilt. The tilt handle easily mounts on left or right side. Double safety gas shut off turns off the gas when the unit is tilted.
- Large pouring lip for easier, faster pouring. Heavy duty Rolled Rim design provides strong reinforcement, prevents damages from abuse.
- "Splash Proof" pressure/vacuum gauge.
- Steam jacket permanently filled with treated distilled water, venting and / or refilling is not required.
- 50 PSI Steam Jacket Rating. Safety valve mounted toward rear of kettle to avoid tampering.
- Automatic Electronic Spark Ignition System.
- Supplied with cord and plug for 115 volt controls.
- Typical approvals include AGA, CSA, NSF and ASME.

Options & Accessories

- Stainless Steel equipment stand with sliding drain drawer and splash shield (ST-28)
- Hot and cold water faucet (DPK), or Cold Water (SPK). Requires bracket (FBKT)
- 316 Stainless Steel Liner (316G)
- Cooking Baskets (BS)

MODELS:	
	<u> </u>



Short Form Specifications

Shall be CLEVELAND, gas kettle, Table Type, self-contained, tilting, Model KGT-____T; ___gallons, natural or LP gas, 2/3 steam jacketed, type 304 Stainless Steel and supports. Jacket rated at 50 psi with Safety Valve. Complete with solid state water level, temperature, and safety low water power cut off, including LED indicators. Optional lift off cover.

- Food Strainers (FS)
- Measuring Strips (MS)
- Spray Hose (PRS-K)
- □ Lift Off Cover (CL)
- □ Propane Gas Operation (PG)
- Kettle Markings (KM)
- □ Protective Control Panel (PCE)

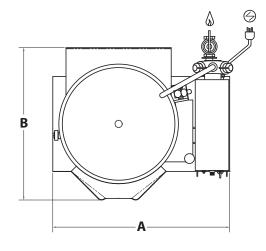
SECT. X PAGE 1A

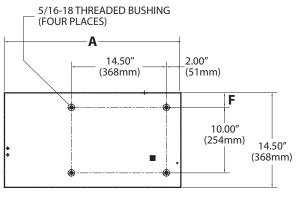


• CAPACITIES: (in 4 oz. servings, other

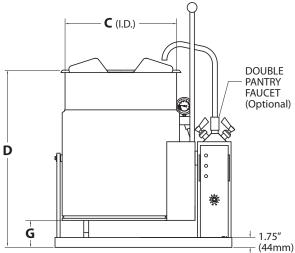
sizes may be calculated)

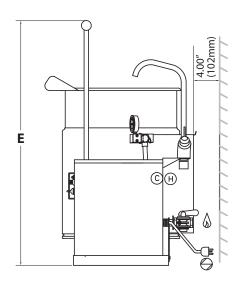
6 gallons / 23 liters 192 servings 12 gallons / 45 liters352 servings





BASE MOUNTING DETAIL





DIMENSIONS

KETTLE SIZE	Α	В	C	D	E	F	G
6 GALS	24"	19.25"	13.38"	25.25"	30.38"	2.25"	3.75"
(23 LITERS)	(610mm)	(489mm)	(340mm)	(641mm)	(772mm)	(57mm)	(95mm)
12 GALS	27"	23.25"	16.75"	27.25"	38.25"	3.25"	2.50"
(46 LITERS)	(686mm)	(591mm)	(425mm)	(692mm)	(972mm)	(83mm)	(64mm)

(C) COLD WATER (H) HOT WATER

PIPING: 1/2" NPT (DOUBLE) PIPING: 3/8" COPPER TUBE (SINGLE)

SPECIFICATIONS

MODEL	⊖ ELECTRICAL SUPPLY								
	VOLTS	PH	AMPS	FREQ	TYPE	BTU RATING	WATER COLUMN	BTU PER CU. FT.	SUPPLY PRESSURE
KGT6T	120	1	5	60	NAT	34,000	4.2	1,000	4"-14" W.C.
	120	1	5	60	LP LP	34,000	10	2,500	4"-14" W.C.
	220	1	3	60	NAT	34,000	4.2	1,000	4"-14" W.C.
	220	1	3	60	LP	34,000	10	2,500	4"-14" W.C.
KGT12T	120	1	5	60	NAT	53,000	4.2	1,000	4"-14" W.C.
	120	1	5	60	LP	53,000	10	2,500	4"-14" W.C.
	220	1	3	60	NAT	53,000	4.2	1,000	4"-14" W.C.
	220	1	3	60	LP	53,000	10	2,500	4"-14" W.C.

CLEARANCE

RIGHT: 0, LEFT: 0, REAR: 4.00" (102mm)

Allow 12.00" (305mm) space minimum on right side for service.

SHIPPING WEIGHT

KGT6T: 180 lbs. (82 kgs.) KGT12T: 195 lbs. (88 kgs.)

Manufacturer must be notified if unit will be operated above 2,000 ft. [610m] altitude.

NOTES:

(NOT TO SCALE)

Litho in U.S.A.