

MODULAR BASES

Project
Item
Quantity
FCSI Section
Approval
Date

EQUIPMENT STANDS

55" OPEN TYPE STAND TWO REMOVABLE DRAIN DRAWER with SPLASH SHIELDS ALL STAINLESS STEEL

Cleveland Standard Features

- All Stainless Steel construction with 1 1/4" square tubing
- Adjustable Feet (rear feet are flanged for Floor Bolting)
- Removable combination Drain Drawer (with Splash Shield) and Pan Support
- Ideal for mounting table type kettles, mixer kettles and skillets (models KET-3-T, KET-6-T, KET-12-T, KDT-3-T*, KDT-6-T*, KDT-12-T*, KDT-20-T*, SET-15, SET-10).
- ST-55-T for TKET-12-T only

Options & Accessories

□ Direct Steam Adaptor Top (AK)

MODEL :	☐ <i>ST-55</i>
	☐ <i>ST-55-T</i>



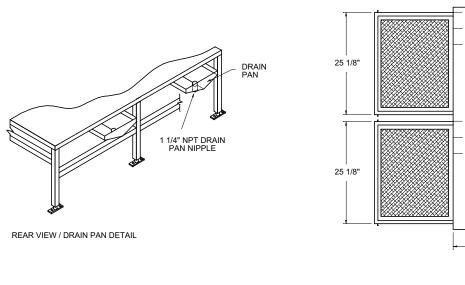
Short Form Specifications

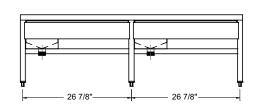
Shall be CLEVELAND, Open Type Equipment Stand with removable Drain Drawer, Splash Shield and Adaptor Top (optional), Model ST-55. All Stainless Steel construction with 11/4" square tubing. Furnished with Level Adjustable Feet (rear feet are flanged for Floor Bolting).

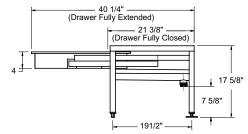
SECT. VII PAGE 15



^{*}Requires Direct Steam Adaptor Top accessory







20 3/4"

- 2 5/8"

5 1/4"

2 5/8"

22 5/8'

54 3/4"

MOUNTING OPTIONS (SELECT TWO SINGLE UNITS OR ONE TWIN UNIT PER STAND)

