REACH-IN REFRIGERATOR

Model: 2RE-HD

2-Section Extra-Wide Reach-In Refrigerator with Half Doors



ENERGY STAR® Qualified Commercial Refrigerator

2RE-HD - Stainless steel front, aluminum end panels and interior

2RE-SA-HD - Stainless steel exterior, aluminum interior

2RE-SS-HD - Stainless steel exterior and interior

Designed to maintain NSF-7 temperatures in 100°F ambient.



Options and Accessories

(upcharge and lead times may apply)

Full doors
Pass-Thru
Shallow depth
Hinged glass doors
Increased refrigeration systems
Special electrical req. (consult factory)
Correctional Facility Options
One way security screws
Locking hasp (lock not included)
Stainless steel mesh cover
Coverless hinges

Consult factory for other model configurations, options and accessories.



Toll-Free: 800-523-7138 Phone: 215-244-1400 Fax: 215-244-9579

539 Dunksferry Road Bensalem, PA 19020 www.continentalrefrigerator.com

Project	Name:
---------	-------

Model Specified:

Location:

Item No: Quantity:

AIA #: SIS #:

Standard Model Features

REFRIGERATION SYSTEM

Environmentally-safe R-134a refrigerant

Self contained, performance-rated refrigeration system

Automatic, electric condensate evaporator

CABINET ARCHITECTURE

3" non-CFC polyurethane foam insulation

Chrome-plated flow line handles

Cam action, lift off hinges

Self-closing doors

Magnetic snap-in door gaskets

Cylinder lock in door

Heavy-duty, epoxy-coated steel shelves

5" casters

MODEL FEATURES

LED interior lighting

External dial thermometer

Energy saving switch for door heaters

APPROVAL:

DIMENSIONAL DATA Net Capacity (cu. ft.) 50 (1416 cu I) 57 (1448 mm) Width, Overall (in.) Depth, Overall (in.) (incl. handles) 35 3/8 (899 mm) Depth [less doors] (in.) 32 (813 mm) Depth [doors open 90°] (in.) 58 (1473 mm) Clear Door Width (in.) 21 7/8 (556 mm) Clear Half Door Height (in.) 27 1/2 (699 mm) Height, Overall (in.) (incl. 5" casters) 82 1/4 (2089 mm) No. of Doors No. of Shelves 6 40.8 (3.8 sq m) Shelf Area (sq. ft.) Tray Slide Capacity (per half sect.) 11 ea. **REFRIGERANT DATA** Condensing Unit Size (H.P.) 1/3 Capacity (BTU/Hr)* 2560 **ELECTRICAL DATA** Voltage (int'l) 115/60/1 (220/50/1) Feed Wires (incl. ground) 3 Total Amps (int'l) 6.5(4.9)10 ft. Cord/Plug [attached] (int'l) Yes (No)

* Rating @ +25°F evaporator, 90°F ambient
Figures in parentheses reflect metric equivalents rounded to the nearest whole unit



SHIPPING DATA
Height - Crated (in.)

Width - Crated (in.)

Depth - Crated (in.)

Volume - Crated (cu. ft.)

Weight Std - Crated (lbs.)

Weight SS - Crated (lbs.)

Weight Std - Uncrated (lbs.)

Weight SS - Uncrated (lbs.)

Equipped with one NEMA-5-15P Plug (varies by country)



Toll-Free: 800-523-7138 Phone: 215-244-1400 Fax: 215-244-9579

539 Dunksferry Road Bensalem, PA 19020 www.continentalrefrigerator.com

85 1/2 (2172 mm)

64 (1626 mm)

42 (1067 mm)

133 (3766 cu l)

560 (254 kg)

600 (272 kg)

350 (159 kg)

430 (195 kg)

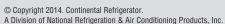
Due to our continued efforts in developing innovative products, specifications subject to change without notice.

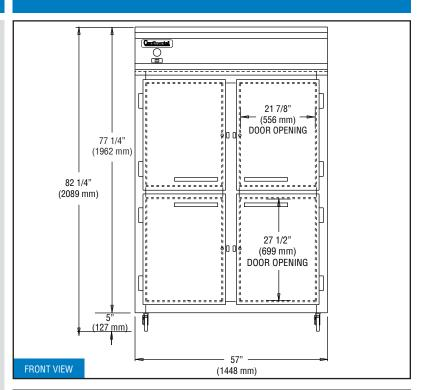


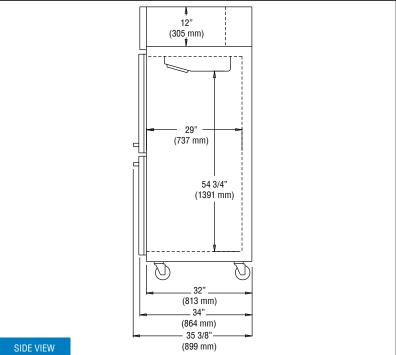












IMPORTANT NOTE: If the cabinet is located directly against a wall and/or under a low ceiling, a <u>minimum clearance of 12" is required.</u>