REACH-IN REFRIGERATOR

Model: 2RES

2-Section Extra-Wide Reach-In Refrigerator Shallow Depth

2RES - Stainless steel front, aluminum end panels and interior 2RES-SA - Stainless steel exterior, aluminum interior 2RES-SS - Stainless steel exterior and interior Designed to maintain NSF-7 temperatures in 100°F ambient.



Options and Accessories

(upcharge and lead times may apply)				
Stainless steel case back	Half doors			
Additional epoxy-coated steel shelves	Pass-Thru			
Chrome or stainless steel shelves	Standard depth			
Heavy-duty pilaster strips	Hinged glass doors			
Rehinging of doors (consult factory)	Increased refrigeration systems			
Expansion valve system	Special electrical req. (consult factory)			
Wine display	Correctional Facility Options			
Adjustable legs	One way security screws			
Digital thermometer	• Locking hasp (lock not included)			
Remote models	Stainless steel mesh cover			
Custom laminates	Coverless hinges			

Consult factory for other model configurations, options and accessories.



Toll-Free: 800-523-7138 Phone: 215-244-1400 Fax: 215-244-9579

539 Dunksferry Road Bensalem, PA 19020 www.continentalrefrigerator.com

Project Name:	
Model Specified:	
Location:	
Item No:	Quantity:
AIA #:	SIS #:

Standard Model Features

REFRIGERATION SYSTEM

Environmentally-safe R-134a refrigerant Self contained, performance-rated refrigeration system Automatic, electric condensate evaporator

CABINET ARCHITECTURE

3" non-CFC polyurethane foam insulation		
Chrome-plated flow line handles		
Cam action, lift off hinges		
Self-closing doors		
Magnetic snap-in door gaskets		
Cylinder lock in door		
Heavy-duty, epoxy-coated steel shelves		
5" casters		

MODEL FEATURES

LED interior lighting External dial thermometer Energy saving switch for door heaters

APPROVAL:

Model Specifications


Model Plan Views

		-	 	_	
DIM	EAL	СI		- n	ΓЛ
1 1 1 1 1 1	FN	21	LA I		

DIMENSIONAL DATA	
Net Capacity (cu. ft.)	40 (1133 cu l)
Width, Overall (in.)	57 (1448 mm)
Depth, Overall (incl. handles) (in.)	29 1/4 (743 mm)
Depth [less doors] (in.)	25 7/8 (657 mm)
Depth [doors open 90°] (in.)	51 1/8 (1299 mm)
Clear Door Width (in.)	21 7/8 (556 mm)
Clear Door Height (in.)	58 5/8 (1489 mm)
Height, Overall (incl. 5" casters) (in.)	82 1/4 (2089 mm)
No. of Doors	2
No. of Shelves	6
Shelf Area (sq. ft.)	40.8 (3.8 sq m)
REFRIGERANT DATA	
Condensing Unit Size (H.P.)	1/3
Capacity (BTU/Hr)*	2560
ELECTRICAL DATA	
Voltage (int'l)	115/60/1 (220/50/1)
Feed Wires (incl. ground)	3
Total Amps (int'l)	6.5 (4.9)
10 ft. Cord/Plug [attached] (int'l)	Yes (No)
SHIPPING DATA	
Height - Crated (in.)	85 1/2 (2172 mm)
Width - Crated (in.)	64 (1626 mm)
Depth - Crated (in.)	42 (1067 mm)
Volume - Crated (cu. ft.)	133 (3766 cu l)
Weight Std - Crated (lbs.)	560 (254 kg)
Weight SS - Crated (Ibs.)	600 (272 kg)
Weight Std - Uncrated (lbs.)	350 (159 kg)
Weight SS - Uncrated (lbs.)	430 (195 kg)
* Bating $@+25^{\circ}$ E evanorator 00°E ambient	

* Rating @ +25°F evaporator, 90°F ambient

Figures in parentheses reflect metric equivalents rounded to the nearest whole unit.





Toll-Free: 800-523-7138 Phone: 215-244-1400 Fax: 215-244-9579

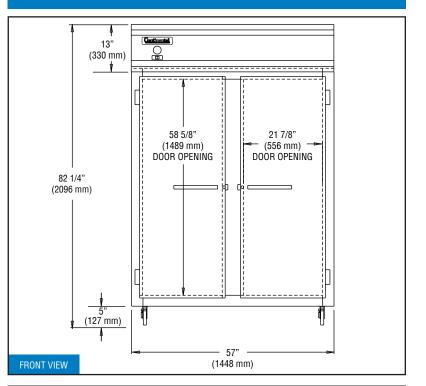
539 Dunksferry Road Bensalem, PA 19020 www.continentalrefrigerator.com

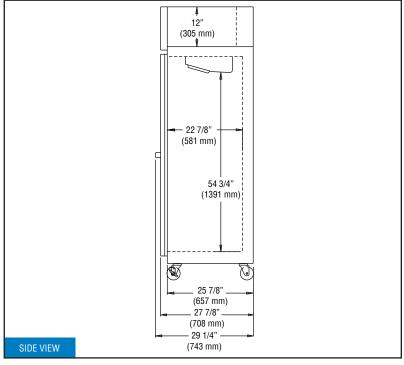
Due to our continued efforts in developing innovative products, specifications subject to change without notice.





© Copyright 2014. Continental Refrigerator. A Division of National Refrigeration & Air Conditioning Products, Inc.





IMPORTANT NOTE: If the cabinet is located directly against a wall and/or under a low ceiling, a <u>minimum</u> clearance of 12" is required.