# atinenta

## Refrigerator

### SHALLOW DEPTH **REACH-IN REFRIGERATORS**

Utilizing Environmentally Safe, CFC-free R-134a Refrigerant



#### **Standard Features**

- · Modern, State-of-the-Art Styling
- · Performance Rated Refrigeration System UtilizingEnvironmentally Safe R-134a Refrigerant
- 3" Non-CFC Polyurethane Foam Insulation
- · Chrome Plated Flow Line Handles
- · Cam-Action Lift-Off Hinges
- · Self-Closing Doors
- Automatic Interior Lighting
- · Magnetic Snap-In Door Gasket
- Cylinder Lock in Each Door
- · Automatic Electric Condensate Evaporator
- 5" Casters
- Heavy-Duty, Epoxy-Coated Steel Shelves
- External Dial Thermometer

Standard (S/S Front, Aluminum End Panels & Interior)

Suffix SA (S/S Exterior, Aluminum Interior) Suffix SS (S/S Exterior & Interior)

#### **Optional Features & Accessories**

- Stainless Steel Case Back
- Increased Refrigeration Systems
- Stainless Steel Shelves
- Digital Thermometer Rehinging of Doors
- Legs
- Half Door
- Pass-Thru
- Remote
- 351/2" Depth
- · Hinged Glass Doors

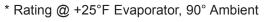






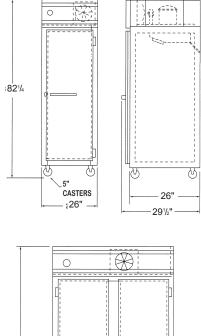
#### **SHALLOW DEPTH REFRIGERATORS**

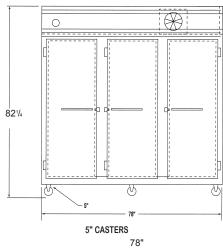
SPECIFICATIONS	1RS One Section	2RS Two Section	3RS Three Section	
CHARACTERISTICS	Reach-In	Reach-In	Reach-In	
DIMENSIONAL DATA				
Net Capacity (cu. ft.)	16	32	50	-
Width, Overall (in.)	26	52	78	
Depth, Overall (Incl. Hdls.) (in.)	291/2	<b>29</b> <sup>1</sup> / <sub>2</sub>	291/2	
Depth (Less Door(s)) (in.)	26	26	26	821/4
Depth (Doors(s) Open 90°) (in.)	49 <sup>3</sup> / <sub>8</sub>	49 <sup>3</sup> / <sub>8</sub>	493/8	
Clear Door Width (in.)	19 <sup>3</sup> / <sub>8</sub>	19³/ <sub>8</sub>	19 <sup>3</sup> / <sub>8</sub>	
Clear Full-Door Height (in.)	58 <sup>5</sup> / <sub>8</sub>	58 <sup>5</sup> / <sub>8</sub>	58 <sup>5</sup> / <sub>8</sub>	
Clear Half-Door Height (in.)	<b>27</b> <sup>1</sup> / <sub>2</sub>	<b>27</b> <sup>1</sup> / <sub>2</sub>	<b>27</b> <sup>1</sup> / <sub>2</sub>	
Height, Overall (Inc. 5" Casters)(in.)	821/4	821/4	821/4	
No. of Full Door(s)	1	2	3	
No. of Half Door(s)	2	4	6	
No. of Shelves	3	6	9	
Shelf Area (sq. ft.)	20.4	40.8	61.2	
REFRIGERATION DATA				1
Condensing Unit Size (H.P.)	1/4	1/3	1/2	
Capacity (BTU/Hr)*	1940	2560	4010	
ELECTRICAL DATA				
Cabinet Specifications	115/60/1	115/60/1	115/60/1	
Feed Wires (Incl. Ground)	3	3	3	821
Condensing Unit Specs.	115/60/1	115/60/1	115/60/1	
Total Amperes	6.9	9.1	12.0	
Cabinet Amperes	1.6	1.9	2.9	
Power Supply Cord	yes	yes	yes	
SHIPPING DATA				
Height – crated (in.)	85 <sup>1</sup> / <sub>2</sub>	85 <sup>1</sup> / <sub>2</sub>	85 <sup>1</sup> / <sub>2</sub>	-
Width – crated (in.)	31⁵/ <sub>8</sub>	64	90	
Depth – crated (in.)	42	42	42	
Volume – crated (cu.ft.)	65	133	187 T	
Weight Std – crated (lbs.)	310	520	725	
Weight SS – crated (lbs.)	370	600	840	F-
Weight Std – uncrated (lbs.)	210	350	515	[d]
Weight SS – uncrated (lbs.)	270	430	630	
				[]:



Note: All specifications subject to change without notice.

Note: If the cabinet is located directly against wall and/or under low ceiling, a minimum clearance of 12" is required.





\_5"CASTERS --- 52" ----



A Division of National Refrigeration & A/C Products, Inc. 539 Dunksferry Road Bensalem, PA 19020 (800) 523-7138 Fax: (215) 244-9579 www.continentalrefrigerator.com