SANDWICH UNIT REFRIGERATOR

Model: SW48-12C-D

48" Cutting Top Sandwich Unit **Refrigerator with Drawers - 12 Pans**

Stainless steel front and top, aluminum end panels, case back and interior. Certified under NSF-7 to maintain temperatures in 86°F ambient and designed to maintain NSF-7 temperatures in 100°F ambient.



Project Name:

Model Specified:

Options and Accessories

(upcharge and lead times may apply)	
Stainless steel exterior and interior - SS models	Expansion valve system
Stainless steel end panels - SA models	Rear-mounted cutting board
Glass doors in lieu of drawers - GD models	Flat insulated night cover
Stainless steel finished back in lieu of aluminum	Remote models
Solid doors in lieu of drawers	Drawer locks
Overshelves (single or double)	Adjustable legs
Automatic, electric condensate evaporator	Three tier drawers

Consult factory for other model configurations, options and accessories.



Toll-Free: 800-523-7138 Phone: 215-244-1400 Fax: 215-244-9579

539 Dunksferry Road Bensalem, PA 19020 www.continentalrefrigerator.com

19" deep, full length nylon cutting board Stainless steel roll-out drawers Insulated lid 5" casters

2" non-CFC polyurethane foam insulation

Magnetic snap-in drawer gaskets

Non-corrosive, plasticized fin evaporator coil Easily serviceable, back mounted compressor

Completely enclosed, vented and removable case back

MODEL FEATURES

CABINET ARCHITECTURE

(12) 1/6 size non-recessed pans, 4" deep Interior hanging thermometer

APPROVAL:

Model Specifications

DIMENSIONAL DATA	
Net Capacity (cu. ft.)	13.4 (379 cu l)
1/6 Size Pans (4" deep)	12
Width, Overall (in.)	48 (1219 mm)
Depth, Overall (in.) (incl. cutting board & bumpers)	38 1/4 (972 mm)
Depth, Body Only (less drawers) (in.)	27 1/2 (699 mm)
Depth, Cutting Board (in.)	19 (483 mm)
Height, Overall (in.) (incl. 5" casters)	42 1/4 (1073 mm)
No. of Drawers (two tier)	4
No. of Drawers (three tier)	6
REFRIGERANT DATA	
Condensing Unit Size (H.P.)	1/5
Capacity (BTU/Hr)*	1620
ELECTRICAL DATA	
Voltage (int'l)	115/60/1 (220/50/1)
Fans	3
Total Amps (int'l)	7.3 (3.6)
10 ft. Cord/Plug [attached] (int'l)	Yes (No)
SHIPPING DATA	
Weight (lbs.)	280 (127 kg)
Height - Crated (in.)	43 1/4 (1099 mm)
Width - Crated (in.)	64 (1626 mm)
Depth - Crated (in.)	46 (1168 mm)


DRAWER PAN CONFIGURATIONS

Two Tier: (1) $12 \times 18 \times 6$ pan per drawer or (1) 1/2 size $\times 6 \& (1) 1/3 \times 6$ pans per drawer

Three Tier: (1) $12 \times 18 \times 3 1/2$ pan per drawer or (1) 1/2 size $\times 4 \& (1) 1/3 \times 4$ pans per drawer

* Rating @ +25°F evaporator, 90°F ambient

Figures in parentheses reflect metric equivalents rounded to the nearest whole unit.



Continental Refrigerator

Toll-Free: 800-523-7138 Phone: 215-244-1400 Fax: 215-244-9579

539 Dunksferry Road Bensalem, PA 19020 www.continentalrefrigerator.com

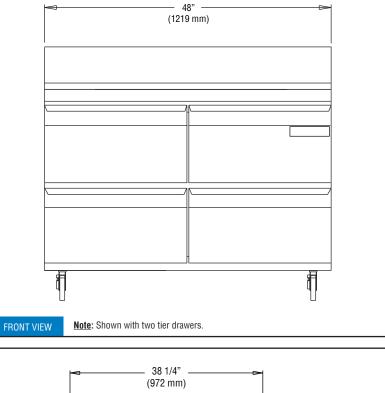
Due to our continued efforts in developing innovative products, specifications subject to change without notice.



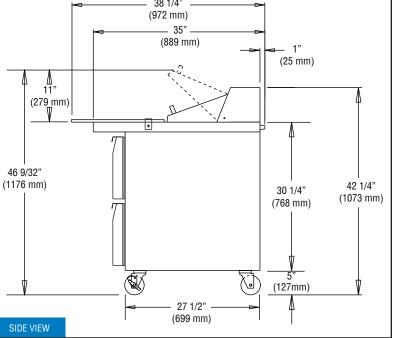




SIDE VIEW SIDE VIEW (G99 mm) (G99 mm)(G99 m



Model Plan Views



SW48-12C-D (7/22/14)

© Copyright 2014. Continental Refrigerator. A Division of National Refrigeration & Air Conditioning Products, Inc.