

ENERGY SAVER

(Extended Wrapper)

Sanitizer Alarm System is an audible alarm and

warning light feature that

gives a warning when sanitizer product is



easily removed for

Top mounted controls include built-in chemical pumps and deliming system that assures proper chemical usage.



Pump purging system improves results by eliminating soil and chemical carryover during rinse cycle.

DOUBLE RACK
MODEL B
ENERGY SAVER
(extended wrapper)

FEATURES:

- 80 racks / 320 covers per hour.
- Large 20-1/2" clearance for dishes.
- Economical to operate. Uses as little as .96 gallons of water per rack.
- All stainless steel construction assures long life and years of trouble free operation.
- Unique spray arm system features upper and lower stainless steel wash arms with reinforced end caps. Specially designed pull-pins allow wash arms to be easily removed for cleaning.
- Pump purging system improves results by eliminating soil and chemical carryover during rinse cycle.
- Top mounted controls include built-in chemical pumps and deliming system that assures proper chemical usage.
- Auto start/stop makes operation safe and easy.
- Integrated scrap accumulator prevents food soil from entering drain system.
- Water inlet comes with built-in strainer, prevents debris from clogging the water valve.
- Dishmachine comes with 2 dishracks.
- Stainless steel impeller offers extended life and service.
- Stainless steel scrap tray long lasting.

Available Options

- Solid/Powder Dual Bowl Dispenser
- CMA Temp-Sure[™] (Self contained 12kW heater)
- Sanitizer Alarm
- Alternative Cycle Times
- Alternative Voltages Available
- Stainless Steel Tables
- Stainless Steel Scrap Trap
- Slant Shelf 21"X42"

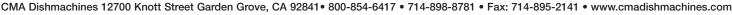












nearly empty.

Printed in the U.S.A.





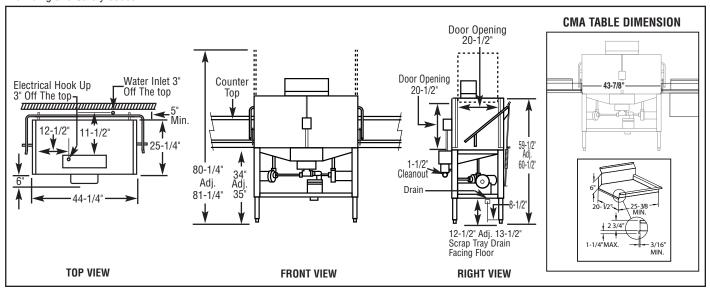








WARNING: Plumbing connections must be made by a qualified service company who will comply with all available Federal, State, and Local Health, Plumbing and Safety codes.



Specifications:

Printed in the U.S.A.

MODEL B ENERGY SA	VER USA	METRIC		USA	METRIC
OPERATING CAPACITY			WASH PUMP MOTORS HP	1	1
RACKS PER HOUR					
(NSF RATED)	80	80	DIMENSIONS		
OPERATING CYCLE			DEPTH	25-1/4"	(64cm)
WASH TIME-SEC	45	45	WIDTH	44-1/4"	(112cm)
RINSE TIME-SEC	30	30	HEIGHT	59-1/2"-60-1/2"	(151.1cm-153.7cm)
DWELL TIME-SEC	15	15	STANDARD		,
TOTAL CYCLE TIME	90	90	TABLE HEIGHT	34"	(86cm)
WASH TANK CAPACITY MIN.	1.92 GAL.	(7.27 L)	MAXIMUM CLEARANCE	0.	(000)
OPERATING TEMPERATURE			FOR DISHES	20-1/2"	(52cm)
REQUIRED	120°F	(49°C)	STANDARD DISHRACK	2	2
RECOMMENDED	140°F	(60°C)	DIMENSIONS	19-3/4"X19-3/4"	(50X50cm)
WATER CONSUMPTION			ELECTRICAL RATING	VOLTS	AMPS
PER RACK	.96 GAL.	(3.63 L)	ELECTRICAL NATING	115	30
PER HOUR	76.8 GPH	(290.7 LPH)		110	30
WATER REQUIREMENTS					
WATER INLET	3/4"	(1.9cm)	CHIRDING WEIGHT		
DRAIN-I.P.S.	2"	(5.1cm)	SHIPPING WEIGHT APPROXIMATE	352#	(160kg)
			AFFROMINIALE	332#	(Touky)

Summary Specifications: Model B Energy Saver

CMA Energy Mizer model B Energy Saver low temperature, chemical sanitizing commercial dishwasher meets NSF, UL and ETL sanitation and construction standards WITHOUT the use of BOOSTER or TANK HEATERS. The model B Energy Saver meets Energy Star rating's and uses as little as .96 gallons of water per rack. The model B Energy Saver is constructed entirely of stainless steel. Each unit automatically washes, rinses and sanitizes food service utensils in standard 19-3/4" x 19-3/4" racks. Unit comes standard with upper and lower stainless steel wash arms. The model B Energy Saver incorporates a pump purging system that improves results by eliminating soil and chemical carryover during rinse cycle. Note: This machine does not have built-in heaters, therefore produces no steam.








CMA Dishmachines 12700 Knott Street Garden Grove, CA 92841 • 800-854-6417 • 714-898-8781 • Fax: 714-895-2141 • www.cmadishmachines.com




CMA TEMP-SURE™

Hot Water Assurance System For Dump And Fill Style Dishwashers



MODEL AH WITH TEMP-SURE™ HEATER



FEATURES:

- Specifically designed to maintain proper rinse temperatures in dump and fill style dishwasher.
- 12kW industrial heater is proven to be more durable than commercial style heater.
- Fast recovery, 40° rise in 90 seconds.
- Available 208/240 volt, single or three phase for flexible applications.
- Universal mounting system fits all single tank CMA models and most competitor model dishwashers.
- Free standing units also available.



Temp-Sure $^{\text{TM}}$ shown as a free standing unit.

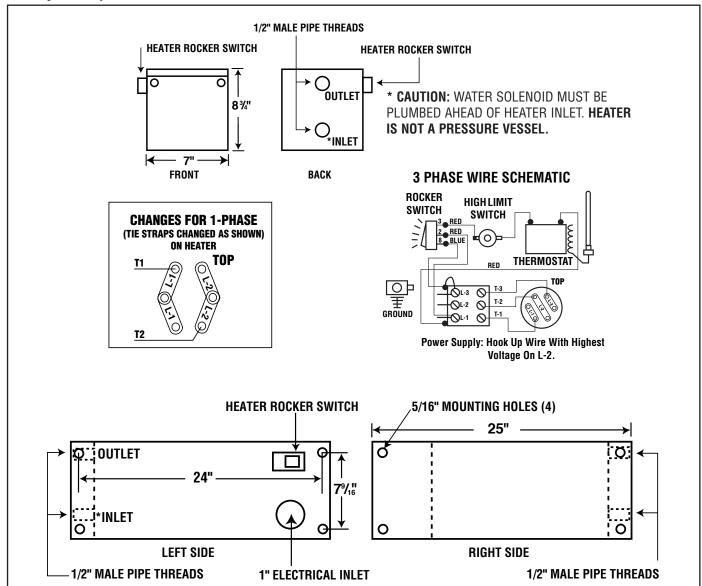




CMA TEMP-SURE™

Hot Water Assurance System For Dump And Fill Style Dishwashers

WARNING: Plumbing connections must be made by a qualified service company who will comply with all available Federal, State, and Local Health, Plumbing and Safety codes.



The CMA-Temp-Sure™ option assures a continuous supply of 140°F hot water resulting in excellent dishmachine performance. The heater is custom-designed for fill and dump CMA single tank dishwashers as a factory added option or an infield add-on. The heater will also fit most competitor's single tank dishmachines.

SPECIFICATIONS:						
MODEL: CMA TEMP-SURE™		USA	METRIC			
MIN. INCOMING WATER TEMP.		100°F	(55°C)			
RISE		40°F	(22°C)			
AVAILABLE HOT WATER		90 GPH	(341LPH)			
HEATER TANK CAPACITY		2.6 GAL	(9.8L)			
ELECTRICAL RATING	VOLTS	PHASE	AMPS			
	208	1	44			
	240	1	51			
	208	3	26			
	240	3	30			

