

Combi steamer

Project
ltem
Quantity
FCSI section
Approval
Date

Model

Convotherm 4 easyDial

- easyDial
- 11 slide rails
- Gas
- Boiler
- Right-hinged door





Key features

- ACS+ operating modes: Steam, combi-steam, hot air
- ACS+ extra functions:
 - Crisp&Tasty 5 moisture-removal settings
 - O BakePro 5 levels of traditional baking
 - HumidityPro 5 humidity settings
 - Controllable fan 5 speed settings
- easyDial: all functions are set in one operating level
- Semi-automatic cleaning system
- HygienicCare
- USB port integrated in the control panel
- TriColor indicator ring indicates the current operating status
- Steam generated by high-performance boiler outside the cooking chamber
- Right-hinged door

Standard features

- ACS+ (Advanced Closed System +) operating modes:
 - Steam (86-266°F) with guaranteed steam saturation
 - Combi-steam (86-482°F) with automatic humidity adjustment
 - O Hot air (86-482°F) with optimized heat transfer
- HygienicCare food safety provided by antibacterial surfaces:
 - easyDial control panel
 - Door handle and recoil hand shower
- easyDial user interface:
 - O Convotherm Dial (C-Dial) central control unit
 - Digital display
 - Retherming function retherm products to peak quality
 - 99 cooking profiles each containing up to 9 steps
- Multi-point core temperature probe
- Door handle with safety latch and slam function
- Data storage for HACCP and pasteurization figures
- Preheat and Cool down function

Options

- ConvoClean fully automatic cleaning system with optional single-dose dispensing
- Disappearing door more space and added safety (see page 2)
- Ethernet port (LAN)
- Available in various voltages
- Sous-vide probe, external connection
- Core temperature probe, external connection

Accessories

- ConvoLink HACCP and cooking-profile management PC software
- Signal tower indicates the operating status from a distance
- Banquet system (optionally as a package or individually): Plate rack, mobile shelf rack, transport trolley, thermal cover
- Equipment stands in various sizes and designs
- Racks for cooking and baking
- Stacking kits
- Cleaning products for the fully automatic ConvoClean cleaning system and the semi-automatic cleaning system





Manıtowoc



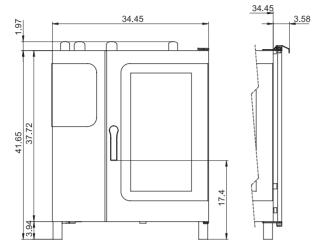
Dimensions

Weights

Views

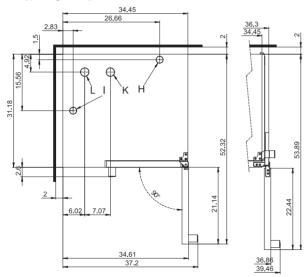
Front view

(disappearing door optional)



View from above with wall clearances

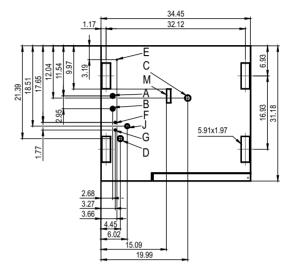
(disappearing door optional)



Installation requirements

Max. absolute appliance inclination during $$\operatorname{\textsc{max}}$.2^{\circ}$ (3.4\%) operation*$

Connection positions



- **A** Water connections (for boiler)
- **B** Water connections (for cleaning, recoil hand shower)
- C Drain connection (2" I. D.)
- **D** Electrical connection
- **E** Electrical ground
- F Rinse-aid connection
- **G** Cleaning-agent connection
- **H** Air vent (2" I. D.)
- I Ventilation port
- J Gas connection
- **K** Exhaust outlet (cooking compartment heating element)
- M Safety overflow 3.2" x 1"

Dimensions and weights

Dimensions including packaging

Weight

Net weight without options*/accessories

43.3" x 50.4" x 37"

Weight

346 lb

Net weight without options" / accessories	340 105
Packaging weight	66 lbs
Safety clearances**	
Rear	2"
Right (right-hinged door)	2"
Right (disappearing door pushed back)	5 "
Left (18" clearance recommended for service)	2"
Top***	39"

^{*} Max. weight of options: 46 lbs.

 $^{^{}st}$ Adjustable appliance feet as standard.

^{**} Minimum clearance from heat sources: 20".

^{***} Depends on the type of exhaust system and the ceiling's characteristics.



Capacity

Electrical specifications

Water

Loading capacity

3 1 ,	
Max. number of food containers	
[Unit has 11 slide rails; rail spacing 2.68"	max.]
Steam table pans (12"x20"x1")	10
Steam table pans (12"x20"x2.5")	10
Wire shelves, half size (12"x20")	10
Sheet pans, half size (12"x20")	10
Frying baskets, half size (12"x20")	10
Plates (optional plate rack)	26
Max. loading weight	
Per combi steamer	110 lbs
Per shelf level	33 lbs

Electrical supply

120V 1PH 60Hz *

Rated power consumption	0.6 kW
Rated current	7.5 A
Power supply wire gauge	14 AWG
Conductor insulation rating	194°F / 90°C

^{*} Prepared for connection to an energy optimizing system.

Water connections

Water supply	
Water supply	Two 3/4" I. D. GHT-M (garden hose adapter). The appliance is designed for a permanent hookup to the water supply that uses a connecting hose with a minimum diameter of 1/2"
Flow pressure	22 - 87 PSI / 1.5 - 6 bar
Drain	
Drain version	Permanent hookup (recommended) or funnel waste trap
Туре	2" I. D. (comes elbow-shaped as standard)
Slope for drainpipe	min. 3.5% (2°)

Water quality

Water connection A* for boiler,
Water connection B* for cleaning, recoil hand shower

Water connection B* for cleaning, recoil hand shower		
General requirements	Drinking water, typically untreated water	
TDS	70 - 360 ppm	
Hardness	70 - 360 ppm (4 - 21 gpg)	
pH value	6.5 - 8.5	
Cl ⁻ (chloride)	max. 60 ppm	
Cl ₂ (free chlorine)	max. 0.2 ppm	
SO ₄ ²⁻ (sulfate)	max. 150 ppm	
Fe (iron)	max. 0.1 ppm	
SiO ₂ (silica)	max. 13 ppm	
NH ₂ CI (monochloramine)	max. 0.4 ppm	

 $[\]ensuremath{^*}$ See connection positions diagram, p. 2.

Temperature

NOTICE: The owner/operator/purchaser must ensure that the water quality requirements are met. Otherwise the original equipment warranty is void.

max. 104°F / max. 40°C



Emissions

Water consumption

Gas

Emissions

Heat emission	
Latent	3400 BTU/h
Sensitive	3900 BTU/h
Drain temperature	max. 140°F / 60°C
Decibel rating	max. 70 dBA

Water consumption

Water connections A, B

Average consumption for cooking**	1.59 gph
Required flow rate	3.96 gpm

^{**} Incl. water required for cooling the wastewater.

NOTICE: See connection positions diagram, p. 2.

Gas specifications

Type of gas	Natural gas, propane
Gas connection	1/2" NPT
Flow pressure	
Natural gas	5.5 - 14" WC
Propane	11 - 14" WC
Heat output	For Natural gas, propane
Convection burner	68200 BTU/h
Boiler burner	61400 BTU/h

ACCESSORIES

(For more detailed information, please refer to the Accessories brochure.)

Stacking kit

If combining two gas units

Select the "stacking kit for Convotherm 4 gas units"

If combining one electrical unit and one gas unit in a stacking kit

Select the "stacking kit for Convotherm 4 electrical units" if:	
Bottom combi steamer	EB/ES
Top combi steamer	GB/GS
Select the "stacking kit for Conv	otherm 4 gas units" if:
Bottom combi steamer	GB/GS

EB/ES

Equipment stand

Top combi steamer

Standard support surface height 26.38"

Please note

- Please refer to the Installation manual for further technical data and for instructions on installation and setup.
- Convotherm reserves the right of design improvement or modification, as warranted.
- There are numerous federal, national and local laws, regulations and standards. It is the responsibility of the owner and installer to observe these laws, regulations and standards (e.g. fire regulations and health and safety standards).
- Convotherm combi steamers are built to comply with the applicable standards for manufacturers.



9758299_04 ENG_USA 05/15. © 2015 Manitowoc. Please note that the product is being continuously improved and that, as a result, these specifications are subject to change without notice