

# Combi steamer

#### Model

# Convotherm 4 easyDial



# Standard features

- ACS+ (Advanced Closed System +) operating modes:
  - Steam (86-266°F) with guaranteed steam saturation
    Combi-steam (86-482°F) with automatic humidity
  - adjustment
  - <sup>o</sup> Hot air (86-482°F) with optimized heat transfer
- HygienicCare food safety provided by antibacterial surfaces:
  - easyDial control panel
  - $^{\circ}$   $\,$  Door handle and recoil hand shower
- easyDial user interface:
- Convotherm Dial (C-Dial) central control unit
- Digital display
- ° Retherming function retherm products to peak quality
- 99 cooking profiles each containing up to 9 steps
- Multi-point core temperature probe
- Door handle with safety latch
- Integral preheat bridge
- Data storage for HACCP and pasteurization figures
- Preheat and Cool down function
- One (1) loading trolley

Project
-
ltem
Quantity
FCSI section
Approval
••

Date \_

easyDial

- Gas
- 20 slide rails
- Boiler
- Right-hinged door

# **Key features**

- ACS+ operating modes: Steam, combi-steam, hot air
- ACS+ extra functions:
  - Crisp&Tasty 5 moisture-removal settings
  - BakePro 5 levels of traditional baking
  - HumidityPro 5 humidity settings
- $^{\circ}$  Controllable fan 5 speed settings
- easyDial: all functions are set in one operating level
- Semi-automatic cleaning system
- HygienicCare
- USB port integrated in the control panel
- TriColor indicator ring indicates the current operating status
- Steam generated by high-performance boiler outside the cooking chamber
- Right-hinged door

#### Options

- ConvoClean fully automatic cleaning system with optional single-dose dispensing
- Disappearing door more space and added safety (see page 2)
- Ethernet port (LAN)
- Available in various voltages
- Sous-vide probe, external connection
- Core temperature probe, external connection

# Accessories

- ConvoLink HACCP and cooking-profile management PC software
- Signal tower indicates the operating status from a distance
- Banquet system (optionally as a package or individually): Plate loading trolley, loading trolley, thermal cover
- Cleaning products for the fully automatic ConvoClean cleaning system and the semi-automatic cleaning system



# Manıtowoc

C4eD 20.10 GE



# Dimensions

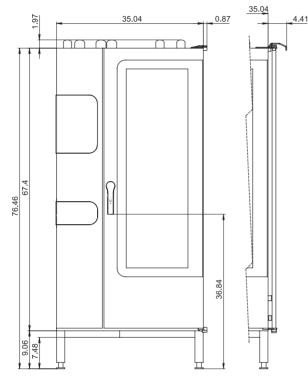
Weights

Views

# Front view

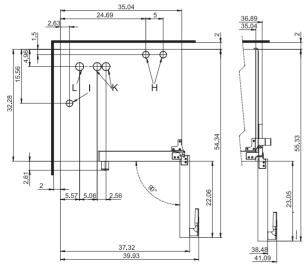
C4eD 20.10 GB

#### (disappearing door optional)



# View from above with wall clearances

(disappearing door optional)

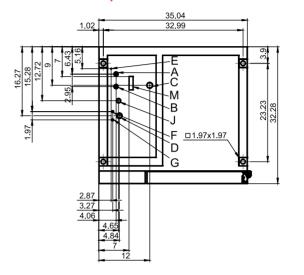


# Installation requirements

Max. absolute appliance inclination during  $$\rm max. 2^{\circ}\,(3.4\%)$ operation* $$\rm max. 2^{\circ}\,(3.4\%)$ and $$\rm max. 2^{\circ}\,(3.4\%)$ a$ 

\* Adjustable appliance feet as standard.

#### **Connection positions**



- A Water connections (for boiler)
- **B** Water connections (for cleaning, recoil hand shower)
- C Drain connection (2" I. D.)
- D Electrical connection
- E Electrical ground
- F Rinse-aid connection
- **G** Cleaning-agent connection
- H Air vent (2" I. D.)
- I Ventilation port
- J Gas connection
- **K** Exhaust outlet (cooking compartment heating element)
- M Safety overflow 3.2" x 1"

# **Dimensions and weights**

Dimensions including packaging	
Width x Height x Depth	45.9" x 84.7" x 38.2"
Weight	
Net weight without options* / accessories	664 lbs
Packaging weight	88 lbs
Safety clearances**	
Rear	2 "
Right (right-hinged door)	2 "
Right (disappearing door pushed back)	6 "
Left (18" clearance recommended for service	ce) 2 "
Top***	39"
* Max. weight of options: 59 lbs.	
** Minimum clearance from heat sources: 20".	

\*\*\* Depends on the type of exhaust system and the ceiling's characteristics.



# Capacity

# **Electrical specifications**

Water

#### Loading capacity

Max. number of food containers	
[Unit has 20 slide rails; rail spacing 2.68" max	<.]
Steam table pans (12"x20"x1")	20
Steam table pans (12"x20"x2.5")	20
Wire shelves, half size (12"x20")	20
Sheet pans, half size (12"x20")	20
Frying baskets, half size (12"x20")	20
Plates (optional plate banquet trolley)	50
Max. loading weight	
Per combi steamer	220 lbs
Per shelf level	33 lbs

# **Electrical supply**

120V 1PH 60Hz *	
Rated power consumption	1.1 kW
Rated current	8.3 A
Power supply wire gauge	14 AWG
Conductor insulation rating	194°F / 90°C

\* Prepared for connection to an energy optimizing system.

#### Water connections

Water supply	
Water supply	Two 3/4" I. D. GHT-M (garden hose adapter). The appliance is designed for a permanent hookup to the water supply that uses a connect- ing hose with a minimum diameter of 1/2"
Flow pressure	22 - 87 PSI / 1.5 - 6 bar
Drain	
Drain version	Permanent hookup (recommend- ed) or open pan or duct / channel
Туре	2" I. D. (comes elbow-shaped as standard)
Slope for drainpipe	min. 3.5% (2°)

# Water quality

#### Water connection A\* for boiler, Water connection B\* for cleaning, recoil hand shower

General requirements	Drinking water, typically untreated water
TDS	70 - 360 ppm
Hardness	70 - 360 ppm (4 - 21 gpg)
pH value	6.5 - 8.5
Cl⁻ (chloride)	max. 60 ppm
Cl <sub>2</sub> (free chlorine)	max. 0.2 ppm
SO <sub>4</sub> <sup>2-</sup> (sulfate)	max. 150 ppm
Fe (iron)	max. 0.1 ppm
SiO <sub>2</sub> (silica)	max. 13 ppm
NH <sub>2</sub> Cl (monochloramine)	max. 0.4 ppm
Temperature	max. 104°F / max. 40°C

\* See connection positions diagram, p. 2.

NOTICE: The owner/operator/purchaser must ensure that the water quality requirements are met. Otherwise the original equipment warranty is void.



#### Water consumption

Gas

# Emissions

Heat emission	
Latent	6800 BTU/h
Sensitive	7800 BTU/h
Drain temperature	max. 140°F / 60°C
Decibel rating	max. 70 dBA

# Water consumption

Water connections A, B	
Average consumption for cooking**	2.62 gph
Required flow rate	3.96 gpm
** Incl. water required for cooling the wastewater.	

NOTICE: See connection positions diagram, p. 2.

# Gas specifications

Type of gas	Natural gas, propane
Gas connection	3/4" NPT
Flow pressure	
Natural gas	5.5 - 14" WC
Propane	11 - 14" WC
Propane Heat output	11 - 14" WC For Natural gas, propane
•	

#### Please note:

- Please refer to the Installation manual for further technical data and for instructions on installation and setup.
- Convotherm reserves the right of design improvement or modification, as warranted.
- There are numerous federal, national and local laws, regulations and standards. It is the responsibility of the owner and installer to observe these laws, regulations and standards (e.g. fire regulations and health and safety standards).
- Convotherm combi steamers are built to comply with the applicable standards for manufacturers.

#### Manitowoc Foodservice 18301 St. Clair Ave. Cleveland, Ohio 44110

Phone 1-800-338-2204

