

Combi steamer

Project
-
Item
ltem
Quantity
FCSI section
Approval
••

Model

Convotherm 4 easyTouch



- easyTouch
- Gas
- 11 slide rails
- Boiler
- **Right-hinged door**

Key features

- ACS+ operating modes: Steam, combi-steam, hot air
- ACS+ extra functions:
 - Crisp&Tasty 5 moisture-removal settings

Date

- BakePro 5 levels of traditional baking
- HumidityPro 5 humidity settings
- Controllable fan 5 speed settings
- easyTouch 9" full-touch screen
- ConvoClean+ fully automatic cleaning system with eco, regular and express modes with optional single-dose dispensing
- Ethernet interface (LAN) HygienicCare
- USB port integrated in the control panel
- TriColor indicator ring indicates the current operating status
- Steam generated by high-performance boiler outside the
- cooking chamber
- Right-hinged door

Standard features

- ACS+ (Advanced Closed System +) operating modes:
 - Ο Steam (86-266°F) with guaranteed steam saturation Combi-steam (86-482°F) with automatic humidity
 - adjustment
 - Hot air (86-482°F) with optimized heat transfer
- HygienicCare food safety provided by antibacterial surfaces:
 - easyTouch control panel
 - 0 Door handle and recoil hand shower
- easyTouch user interface:
 - 0 9" full-touch screen
 - 0 Press&Go - automatic cooking with quick-select buttons
 - 0 TrayTimer - oven-load management for different products at the same time
 - 0 Regenerate+ - flexible multi-mode retherm function
 - 0 ecoCooking - energy-save function
 - 0 Low-temperature cooking / Delta-T cooking
 - 0 Cook&Hold - cook and hold in one process
 - 0 399 cooking profiles each containing up to 20 steps
 - 0 On-screen help with topic-based video function
 - 0 Start-time preset
- Multi-point core temperature probe
- Door handle with safety latch and slam function
- Data storage for HACCP and pasteurization figures
- Preheat and Cool down function

Options

- Disappearing door more space and added safety (see page 2)
- ConvoGrill with grease management function (upon request)
- ConvoSmoke built in food-smoking
- Available in various voltages
- Sous-vide probe, external connection
- Core temperature probe, external connection

Accessories

- ConvoLink HACCP and cooking-profile management PC software
- Signal tower indicates the operating status from a distance
- Banquet system (optionally as a package or individually): Plate rack, mobile shelf rack, transport trolley, thermal cover
- Equipment stands in various sizes and designs
- Racks for cooking and baking
- Stacking kits
- Cleaning products for the fully automatic ConvoClean+ cleaning system and the semi-automatic cleaning system



F 10.20



Dimensions

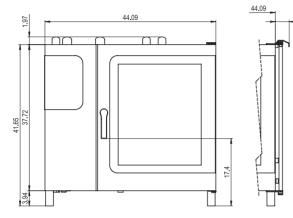
Weights

Views

Front view

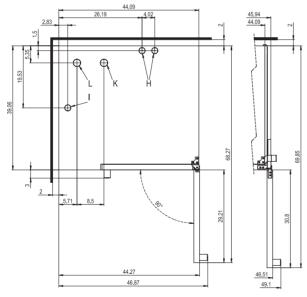
C4eT 10.20 GB

(disappearing door optional)



View from above with wall clearances

(disappearing door optional)



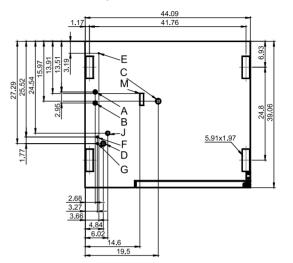
Installation requirements

Max. absolute appliance inclination during max. 2° (3.4%) operation*

* Adjustable appliance feet as standard.

Connection positions

3.58



- A Water connections (for boiler)
- B Water connections (for cleaning, recoil hand shower)
- C Drain connection (2" I. D.)
- D Electrical connection
- E Electrical ground
- F Rinse-aid connection
- **G** Cleaning-agent connection
- H Air vent (2" I. D.)
- I Ventilation port
- J Gas connection
- K Exhaust outlet (cooking compartment heating element)
- M Safety overflow 3.2" x 1"

Dimensions and weights

Dimensions including packaging

Width x Height x Depth	53" x 50.4"	x 44.9"
Weight		
Net weight without options* / accessories		492 lbs
Packaging weight		77 lbs
Safety clearances**		
Rear		2 "
Right (right-hinged door)		2 "
Right (disappearing door pushed back)		5 "
Left (18" clearance recommended for service	ce)	2 "
Top***		39"
* Max. weight of options: 46 lbs.		
** Minimum clearance from heat sources: 20".		
*** D		



Capacity

Electrical specifications

Water

Loading capacity

Max. number of food containers	
Max. number of food containers	
[Unit has 11 slide rails; rail spacing 2.68" r	max.]
Steam table pans (12"x20"x1")	20
Steam table pans (12"x20"x2.5")	20
Wire shelves, full size (20"x26")	10
Sheet pans, full size (18"x26")*	10
Sheet pans, half size (12"x20")*	20
Frying baskets, half size (12"x20")	20
Plates (optional plate rack)	48
Max. loading weight	
Per combi steamer	220 lbs
Per shelf level	33 lbs
* Wire shelves required.	

Electrical supply

120V 1PH 60Hz *	
Rated power consumption	0.6 kW
Rated current	7.5 A
Power supply wire gauge	14 AWG
Conductor insulation rating	194°F / 90°C

* Prepared for connection to an energy optimizing system.

Water connections

Water supply	
Water supply	Two 3/4" I. D. GHT-M (garden hose adapter). The appliance is designed for a permanent hookup to the water supply that uses a connect- ing hose with a minimum diameter of 1/2"
Flow pressure	22 - 87 PSI / 1.5 - 6 bar
Drain	
Drain version	Permanent hookup (recommend- ed) or funnel waste trap
Туре	2" I. D. (comes elbow-shaped as standard)
Slope for drainpipe	min. 3.5% (2°)

Water quality

Water connection A* for boiler, Water connection B* for cleaning, recoil hand shower

General requirements	Drinking water, typically untreated water
TDS	70 - 360 ppm
Hardness	70 - 360 ppm (4 - 21 gpg)
pH value	6.5 - 8.5
Cl ⁻ (chloride)	max. 60 ppm
Cl ₂ (free chlorine)	max. 0.2 ppm
SO ₄ ²⁻ (sulfate)	max. 150 ppm
Fe (iron)	max. 0.1 ppm
SiO ₂ (silica)	max. 13 ppm
NH ₂ Cl (monochloramine)	max. 0.4 ppm
Temperature	max. 104°F / max. 40°C

* See connection positions diagram, p. 2.

NOTICE: The owner/operator/purchaser must ensure that the water quality requirements are met. Otherwise the original equipment warranty is void.



Water consumption

Gas

C4eT 10.20 GB

Emissions

Heat emission	
Latent	6800 BTU/h
Sensitive	6900 BTU/h
Drain temperature	max. 140°F / 60°C
Decibel rating	max. 70 dBA

Water consumption

Water connections A, B	
Average consumption for cooking**	2.32 gph
Required flow rate	3.96 gpm
** Incl. water required for cooling the wastewa	ter.

NOTICE: See connection positions diagram, p. 2.

Gas specifications

Type of gas	Natural gas, propane
Gas connection	3/4" NPT
Flow pressure	
Natural gas	5.5 - 14" WC
Propane	11 - 14" WC
Heat output	For Natural gas, propane
Convection burner	109200 BTU/h

ACCESSORIES

(For more detailed information, please refer to the Accessories brochure.)

Stacking kit

Combination allowed	6.20 on 10.20	
If combining two gas units		
Select the "stacking kit for Convothe	erm 4 gas units″	
If combining one electrical unit an ing kit	nd one gas unit in a stack-	
Select the "stacking kit for Convothe	erm 4 electrical units" if:	
Bottom combi steamer	EB/ES	
Top combi steamer	GB/GS	
Select the "stacking kit for Convotherm 4 gas units" if:		
Bottom combi steamer	GB/GS	
Top combi steamer	EB/ES	

Equipment stand

Standard support surface height 26.38"

Please note:

- Please refer to the Installation manual for further technical data and for instructions on installation and setup.
- Convotherm reserves the right of design improvement or modification, as warranted.
- There are numerous federal, national and local laws, regulations and standards. It is the responsibility of the owner and installer to observe these laws, regulations and standards (e.g. fire regulations and health and safety standards).
- Convotherm combi steamers are built to comply with the applicable standards for manufacturers.

Manitowoc Foodservice 18301 St. Clair Ave. Cleveland, Ohio 44110 Phone 1-800-338-2204



9758251_04 ENG_USA 05/15. © 2015 Manitowoc. Please note that the product is being continuously improved and that, as a result, these specifications are subject to change without notice.