

JOB	ITEM #
00D	I Ι ΔΙVΙ π

MILK & ICE CREAM COUNTERS

Dinexpress.



Item Numbers

- DXDMC
- DXDICF





Application

These Dinex® Cold Food Counters will help you present your food. The versatile modular design allows you to custom design either a cafeteria or a buffet unit to fit your line-up choosing only the options and accessories that you want and need. DineXpress units are compatible and will interlock with other DineXpress units.

Construction

General: Units have a 16-gauge 300 series stainless steel top with 1-1/2" turn down on all sides. Front and end panels are constructed of 18-gauge stainless steel. The corner posts are constructed of 14-gauge stainless steel. The refrigerator and freezer compartments are 18-gauge stainless and features seamless copper tubing bonded to the outside surface of the inner wall for maximum cooling. 1/2 inch diameter stainless drain has removable plug. Compartments are watertight and separated from the top by means of full perimeter plastic breaker strip.

Lids: All models are furnished with removable stainless steel lids with the bi-fold hinged design

Self-leveling Platform: All models are equipped with a 20" x 20" stainless steel self-leveling dispensing platform.

Casters: The unit is mounted on 5" diameter, heavy duty, non-marking swivel casters, 2 are fitted with brakes.

Refrigeration System: The refrigeration system includes a 1/3 condensing unit. The refrigerant is type 134A. This design assures that food temperatures are always at the safe level.

Electrical: 120 volt, 1-phase with a 10' cord and NEMA 5-15P plug

Options

- Tray slide
- Work shelf
- Formica Laminate Panels
- · Lid locking device

Warranty

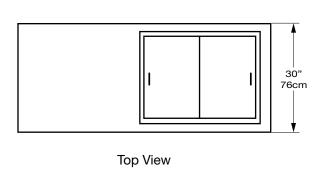
One year parts and labor.

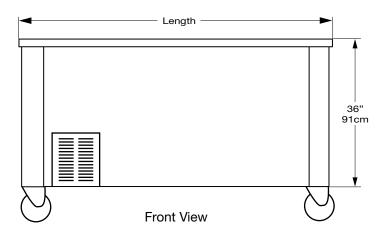
DINEX®

Building 2, Suite 106 628 Hebron Avenue Glastonbury, CT 06033 800.523.9752 Fax: 860.652.3135 www.dinex.com

MILK & ICE CREAM COUNTERS

Dinexpress.










Items and Dimensions

ITEM NUMBER	MODEL NUMBER	LENGTH	DEPTH	HEIGHT	SHIP WEIGHT	CUBIC FT. STORAGE	HP	VOLTS	CAPACITY	NEMA NUMBER
DXDMC	DMC	49" (124.5cm)	30" (76.2cm)	36" (91.4cm)	460 lb. (209kg)	5.0	1/3	120v	448-1/2 pint flat top milk cartons	5-15P
DXDICF	DICF	49" (124.5cm)	30" (76.2cm)	36" (91.4cm)	460 lb. (209kg)	5.0	1/3	120v	780 3 oz., cups	5-15P

PLUG CONFIGURATION



NEMA 5-15P



Please confirm that you have the most current specification sheet by visiting www.dinex.com.

Dinex® reserves the right to change specifications and product design without notice.

Such revisions do not entitle the buyer to corresponding changes, improvements, additions or replacements for previously purchased equipment.

DIREX
Building 2, Suite 106

Building 2, Suite 106 628 Hebron Avenue Glastonbury, CT 06033 800.523.9752 Fax: 860.652.3135

www.dinex.com