







**LMA624** 



**LMA630I** 

### Reversible sheeters

Doyon reversible dough sheeters are designed for hotels, restaurants, pastry shops and small to high production bakeries. These sheeters are suitable for sheeting and stretching any kind of dough: yeast, croissants, puffed pastries, danish, flaky pastries, savory dough, soft pastry dough as well as stiff pizza or other kinds of dough to the required thickness. These sheeters are designed to ensure the highest degree of performance and efficiency you expect from Doyon.

# LSA & LMA

"Superior quality product at an affordable price!"

# Revesible sheeters Standard Features

- Exceptional fold free reversible sheeting action
- Unique 20 digital variable speed control for the speed you really want
- Handy adjustable roller gap : from 1/32" to 1 1/2" (1-40 mm) thickness
- LMA: capacity of up to 30 pounds (14 kg) of dough
- LSA: capacity of up to 22 pounds (10 kg) of dough
- Forward reverse action is controlled by foot switch (LMA) as well as hand controls
- Polvurethane belt
- 1 HP motor with V belt transmission
- Stainless steel protective guard on each side of rollers
- LMA series : fold-up conveyors for compact storage and easy cleaning
- · Stainless steel rollers help prevent sticking
- Fast roller adjustments
- Both tables have perfectly synchronized drives. The exit conveyor is faster than entry to avoid possible dough obstruction and automatically prevents tearing of delicate dough
- 2 catch pans, one on each end
- High resistance lead-free enamel coating
- Easily removable and replaceable high efficiency dough scrapers
- Virtually maintenance free, extremely durable
- Flour reservoir above rollers
- CE & ETL listed
- One year parts and labor limited warranty

# **OPTIONAL**

- Croissant cutter for LMA630 sheeter
- Stainless steel construction sheeters (LSA616I, LSA620I, LMA620I, LMA624I, LMA630I)
- Stainless steel marine IP44 construction sheeters (LSA616M, LMA624M, LMA630M)
- Stainless steel table for LSA series sheeters

#### **DIMENSIONS**

| LSA616 | 75 1/2"W  | X 41 1/2"D | X 32"H     |
|--------|-----------|------------|------------|
|        | (1920 mm  | X 1055 mm  | X 813 mm)  |
| LSA620 | 91 1/4"W  | X 41 1/2"D | X 32"H     |
|        | (2320 mm  | X 1055 mm  | X 813 mm)  |
| LMA620 | 91 1/4"W  | X 39 1/2"D | X 45 3/4"H |
|        | (2320 mm  | X 1005 mm  | X 1160 mm) |
| LMA624 | 107"W     | X 39 1/2"D | X 45 3/4"H |
|        | (2720 mm  | X 1005 mm  | X 1160 mm) |
| LMA630 | 130 3/4"W | X 39 1/2"D | X 45 3/4"H |
|        | (3320 mm  | X 1005 mm  | X 1160 mm) |

#### CONVEYOR DIMENSIONS

| LSA616 | 23"W      | X 63"L      |
|--------|-----------|-------------|
|        | (584  mm) | X 1600 mm)  |
| LSA620 | 23"W      | X 78 3/4"L  |
|        | (584  mm) | X 2000 mm)  |
| LMA620 | 23"W      | X 78 3/4"L  |
|        | (584  mm) | X 2000 mm)  |
| LMA624 | 23"W      | X 94 1/2"L  |
|        | (584  mm) | X 2400 mm)  |
| LMA630 | 23"W      | X 118 1/8"L |
|        | (584 mm   | X 3000 mm)  |

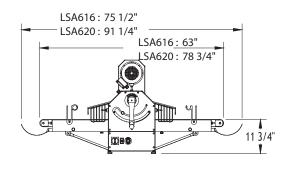
#### ELECTRICAL SYSTEM

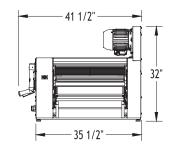
| LSA616: | 120V | 4A | 1PH NEMA 5-15P |
|---------|------|----|----------------|
| LSA620: | 120V | 4A | 1PH NEMA 5-15P |
| LMA620: | 120V | 4A | 1PH NEMA 5-15P |
| LMA624: | 120V | 4A | 1PH NEMA 5-15P |
| LMA630: | 120V | 4A | 1PH NEMA 5-15P |

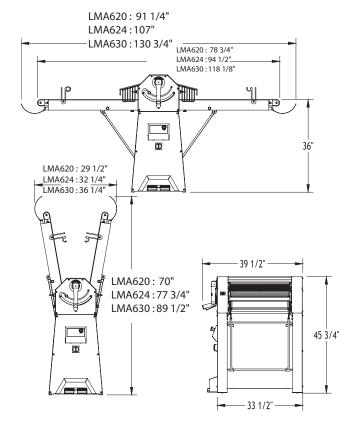
## SHIPPING WEIGHT

LSA616 525 lb (238 kg) approximately LSA620 525 lb (238 kg) approximately LMA620 750 lb (341 kg) approximately LMA624 750 lb (341 kg) approximately LMA630 750 lb (341 kg) approximately

Specifications and design subject to change without notice.









CE COUS CO

Conforms to ANSI/UL std. 763 Conforms to Certified to CSA C22.2 no.195 ANSI/NSF8

1255, rue Principale Linière, Beauce, Québec, Canada GOM 1J0

Telephone : (418) 685-3431 Fax: (418) 685-3948
Canada : (800) 463-1636 U.S.: (800) 463-4273
E-Mail : doyon@doyon.qc.ca Internet: http://www.doyon.qc.ca

Your local distributor: