



Specifications

F.O.B. Sedalia, Missouri 65301



306-25PG with optional casters, drawer lock and keys tray slide omitted

OPTIONS:

- Stainless steel drawer 306-DR
- Cylinder lock and keys 306-LK
- □ Solid tray slides SOLID-FX/HD
- Kick plates
- □ Flanged feet AC-FF
- □ 5" casters, 2 swivel w/locks AACA-SW
- Drop brackets on tray slide *AHD-BRKT-3BTS*
- $\hfill\square$ \hfill Veneered plastic laminate panels on body
- Special powder coat painted body
- Cutouts *AMOD-8*, -9, -10, -11
- Duplex outlet *ACMOD-15, -16, -17, -18*
- G' cord and plug **ACORD**
- Body latches 14695
- Special height legs *ACMOD-30*
- Dusher bar ABAR

DUKE MANUFACTURING CO. 2305 N. Broadway St. Louis, MO 63102

800.735.3853 Toll Free 314.231.1130 In Missouri 314.231.5074 Fax www.dukemfg.com Approval Stamp(s):

PROJECT INFORMATION:

PROJECT:	
ITEM:	
OUANTITY:	

MODEL:

AeroServ Serving Systems Cashier Unit

■ **306-25** 36"H x 24-1/2"W x 24-1/2"L

TOP:

- 20 gauge, 300 Series stainless steel
- Flanged down 2" at 90°

BODY:

- Paint grip or stainless steel
- Choice of (12) powder coat paint colors (must choose one):
 - 🖵 #217105 Bright White
 - □ #217150 Orange Red
 - #217107 Hollyberry Red
 - □ #217127 Fence Green

#217103 - Natural Almond

#217125 - Textured Black

□ #217154 - Racing Red

□ #217120 - Sky Blue

- #217102 Duke Silver
 #217101 Semi-Gloss Black
- Flanged or channeled edges
- Open at end or operator's side
- Mounted on stainless steel legs with adjustable feet

TRAY SLIDES:

- 18 gauge, 1" diameter stainless steel tubing
- 3-bar, mounted with concealed welds or screws
- Stainless steel fixed brackets
- Stainless steel end caps
- 34" high or less

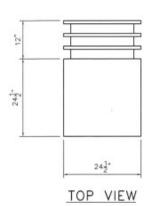
SHORT FORM SPECIFICATIONS:

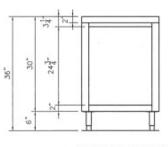
Duke AeroServ Serving Systems - Cashier Unit. Top shall be constructed of 20 gauge, 300 Series stainless steel, and flanged down 2" at 90°. Body and shelves shall be paint-grip steel with powder coat paint or stainless steel with integrally flanged or channeled edges for rigidity and structural strength. Body shall be open at end to permit knee room on operator's side. **LOCATION OF OPENING MUST BE SPECIFIED**. A three-bar tray slide, of 18 gauge, 1" diameter stainless steel tubing, shall be mounted with concealed welds or screws onto stainless steel fixed brackets, and will add 12" to overall width of unit. Ends to be finished with stainless steel closures. Unit shall be mounted on stainless steel legs with adjustable feet. Must add "*PG*" to model number for Paint Grip Bodies; "*SS*" for Stainless Steel Bodies.



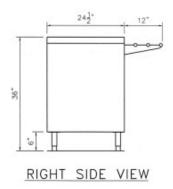
AEROSERV SERVING SYSTEMS CASHIER UNIT

306-25 - 36"H x 24-1/2"W x 24-1/2"L





FRONT VIEW



DIMENSIONS: Freight Class: 100											
	Model	Length Width		dth	Height		Cube	Weight			
		in.	cm	in.	cm	in.	cm	ft. crated	lbs.	kg	
	306-25	24-1/2	62.2	24-1/2	62.2	36	91.4	22.9	200	90.9	

A.I.A. File No. 35-C-13

Catalog No. ASC-CASH

"Your Solutions Partner"

DUKE MANUFACTURING CO. 2305 N. Broadway St. Louis, MO 63102

800.735.3853 Toll Free 314.231.1130 In Missouri 314.231.5074 Fax www.dukemfg.com