#217103 - Natural Almond

#217154 - Racing Red

#217152 - Stone Gray

#217113 - Brown Kickplate

#217125 - Textured Black

#217120 - Sky Blue



"Your Solutions Partner"

Specifications

F.O.B Sedalia, Missouri 65301



OPTIONS:

- ☐ Sliding doors A328-xPG/xSS
- Door locks
- ☐ Serving shelves w/glass protector panels A956-460 x
- ☐ Glass display shelves A98x
- ☐ Self Service Canopies TS530-xx, TS530-xx-1SN
- ☐ Buffet shelves A83x/A93x
- ☐ Adapter bars A513, A515, A516
- Adapter panels A, B, C, D, E, F, G, H
- ☐ Stainless steel carving boards A442-x-S/A445-xS
- ☐ Wood carving boards A442-xW/A445-xW
- ☐ Solid tray slides ASOLID FX/HD
- ☐ 3 bar tray slides
- ☐ Kick plates
- ☐ 5" casters, 2 swivel w/locks AACA-SW
- □ Die stamped openings 12" x 20" (Hot Food Style Top) AHFST
- ☐ Stainless steel dish shelf A441-xS
- ☐ Drop brackets on tray slide AHD-BRKT-3BTS
- ☐ False bottom perforated, stainless ACMOD-5, -6, -7
- 8" deep liner
- Open base omit undershelves
- ☐ Veneered plastic laminate panels on body
- ☐ Special powder coat painted body
- Body latches 14695

AGENCY LISTINGS:



DUKE MANUFACTURING CO. 2305 N. Broadway St. Louis, MO 63102

800.735.3853 Toll Free 314-231-1130 In Missouri 314.231.5074 Fax www.dukemfg.com

- - - -	oval Stamp	o(s):
	JCT INFORMA	
ITEM:		
QUAN	ГІТҮ:	
MODE	L:	
Aeros	Serv Serving	y Systems
Cold	Pan Units - I	ce Cooled
	313-25	46" length unit/40" length top surface
	314-25	3 1
	325-25	74" length unit/68" length top surface
TOP:	20 gauge, 3	00 Series stainless steel
_		00 Series stainless steel ged down and attached to perimeter trough
_	Cut-out, flan	ged down and attached to perimeter trough
TOP:	Cut-out, flan 18 gauge, 3	
TOP:	Cut-out, flan 18 gauge, 3 Insulated on	ged down and attached to perimeter trough 00 Series stainless steel - 5" deep
TOP:	Cut-out, flan 18 gauge, 3 Insulated on	ged down and attached to perimeter trough 00 Series stainless steel - 5" deep all four sides and bottom

Choice of (12) powder coat paint colors (must choose one)

#217105 - Designer White

#217107 - Hollyberry Red

#217127 - Fence Green

#217102 - Silver Hammer

#217101 - Semi-Gloss Black

Welded together with local reinforcements

Mounted on 6" stainless steel legs with adjustable feet

#217150 - Orange

Flanged or channeled edges

SHORT FORM SPECIFICATIONS:

Duke AeroServ Serving Systems - Cold Pan Units - Ice Cooled - Top shall be constructed of 20 gauge, 300 Series stainless steel, flanged down into heavy gauge, 300 Series stainless steel ice pan, 5" deep. Ice pan shall be 19-7/8"W x 6" shorter than length of top, insulated on all four sides and bottom and equipped with 1" cast brass drain and plug. Unit to have intermediate shelf. Body and shelves shall be formed of paint-grip steel with powder coat paint or stainless steel with integrally flanged or channeled edges for rigidity and structural strength. Each body individually welded together with local reinforcements as required. 6" polished stainless steel legs to be furnished. Must add "**PG**" to model number for Paint Grip Bodies, "**SS**" for Stainless steel bodies.

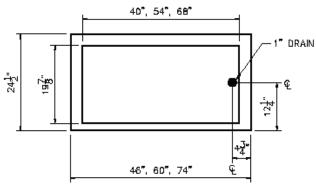


AEROSERV SERVING SYSTEMS Cold Pan Units - Ice Cooled

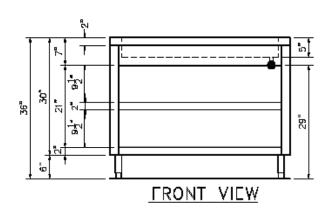
□ 313-25 46" length unit / 40" length surface □ 314-25 60" length unit / 60" length surface

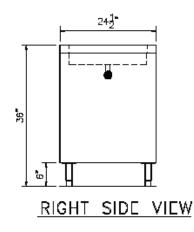
□ 325-25 74" length unit / 68" length surface

	LEGEND								
_	DDAINT OCATION	1							



TOP VIFW





FREIGHT CLASS: 150

DIMENSIONS:

	Depth		Width		Height		Cube	Weight		Cold Pan Length	
Model	in	cm	in.	cm	in.	cm	ft. crated	lbs	kg	in.	cm
313-25	46	116.8	24-1/2	62.2	36	91.4	37.7	220	100.0	40	101.6
314-25	60	152.4	24-1/2	62.2	36	91.4	47.9	284	129.1	54	137.2
325-25	74	188.0	24-1/2	62.2	36	91.4	58.1	349	158.6	68	172.7



DUKE MANUFACTURING CO. 2305 N. Broadway St. Louis, MO 63102

800.735.3853 Toll Free 314.231.5074 Fax www.dukemfg.com