

"Your Solutions Partner"

# **Specifications**

F.O.B Sedalia, Missouri 65301



### **OPTIONS:**

- Stainless steel interior
- Stainless steel back enclosure panel
- Seismic feet
- ☐ High Voltage (380/415/440/480)
- Casters
- Porcelain drip tray
- Double stack shipped assembled
- ☐ Extra oven racks standard and deep depth
- Prison package tamper proof screws, lexan hinged cover with lockable clasp
- Extended warranty

## **AGENCY LISTINGS:**







DUKE MANUFACTURING CO. 2305 N. Broadway St. Louis, MO 63102

800.735.3853 Toll Free 314-231-1130 In Missouri 314.231.5074 Fax www.dukemfg.com

Approval Stamp(s):		

PRODUCT IN	IFORMATION:	
PROJECT: _		
ITEM: _		
QUANTITY:		
_		

MODEL:

## Duke Convection Ovens Double Section - Deep Depth - Electric

□ **613-E4** Double section, deep depth

#### STANDARD FEATURES:

- 6 racks/13 rack positions
- Porcelain interior finish
- 65/35 stainless steel doors chain driven
- Double pane glass in 65 door
- 8" angular stainless steel legs/adjustable feet

#### **OVEN SECTION:**

- Stainless steel front, sides and top
- 1-1/2" insulation on bottom, sides and back
- 3" insulation on top

### **OVEN CONTROLS:**

- "V" Basic snap action thermostat (200° 500°F), 60 minute electric dial timer with continuous sound buzzer, 2-speed fan
- "XX" Solid state digital time and temperature controls, 12-hour countdown timer, Cook and Hold feature, 2-speed fan, Pulse fan capability
- "ZZ" 10 programmable menu buttons, 5-rack ID timers, computerized digital time and temperature controls, Cook and Hold feature, 2-speed fan, Pulse Fan capacity

#### SHORT FORM SPECIFICATIONS:

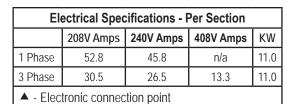
### Duke Convection Ovens - Electric - Double Section - Standard

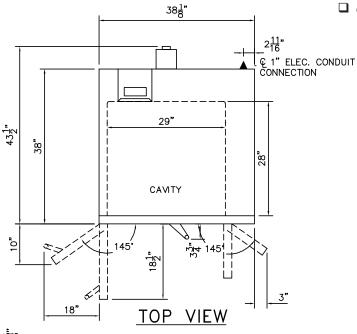
**Depth.** Front, sides, top, door, interior door liners and door gaskets shall be constructed of stainless steel. 20% larger interior cavity than industry standard. Porcelain interior finish, with 6 racks and 13 rack position, and 7/8" coved corners. Unit shall have simultaneously opening doors and 8" angular stainless steel legs with adjustable feet. Two speed blower motor. Unit shall have 65/35 chain driven stainless steel doors with double pane glass in 65 door. Doors shall be mounted on full length solid steel shafts and bronze bushings. Interior lighting to be (2) 50 watt, 115v bulbs. Bottom, sides and back shall be fully insulated with 1-1/2" thick insulation, top to have 3" thick insulation. Units shall have 11 KW input with 1/2 HP, 2-speed blower motor. An ON-OFF-COOL DOWN switch shall be supplied. Unit to be fused to protect against overload. Overall dimensions of unit shall be: 70-1/2" height, including 8" legs, 38" width, depth of 43-1/2" and cavity dimensions of 29"W x 24"H x 28"D.

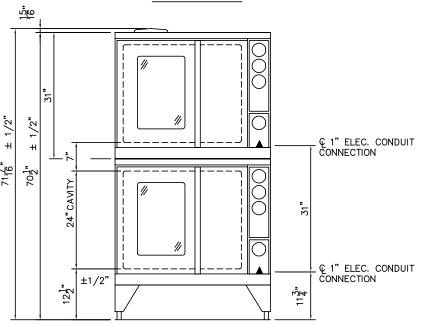
## **DUKE CONVECTION OVENS**

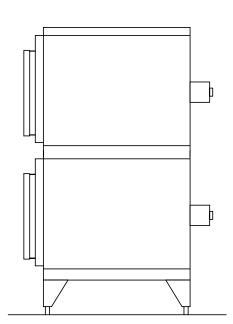
**DOUBLE SECTION - ELECTRIC - DEEP DEPTH** 

□ 613-E4 Double section, deep depth









FRONT VIEW

RIGHT SIDE VIEW

**DIMENSIONS:** 

FREIGHT CLASS: 85

	Depth front view Width		dth	Height top view		Cube ft.	Weight		
Model	in	cm	in.	cm	in.	cm	crated	lbs	kg
613-E4	43-1/2	110.5	38	96.5	70-1/2	179.1	76.5	1020	464.0



DUKE MANUFACTURING CO. 2305 N. Broadway St. Louis, MO 63102

800.735.3853 Toll Free 314.231.5074 Fax www.dukemfg.com



"Your Solutions Partner"

# **Specifications**

F.O.B Sedalia, Missouri 65301



V Control



**ZZ Control** 



XX Control

Approval Stamp(s):

	CT INFORMATION:
ITEM: QUANT	ITY:
MODEL	
	Convection Ovens
	sories and Options
OVEN C	ONTROLS:
	"V" - Basic snap action thermostat (200° - 500°F), 60 minute electric dial timer with continuous sounding buzzer, 2-speed fan
	"XX" - Solid state digital time and temperature controls, 12-hour countdown timer, <b>Cook and Hold</b> feature, 2-speed fan, Pulse fan capability
•	TIONS:
For	Gas and Electric Convection Ovens Stainless steel interior
	Open leg base, stainless steel, w/rack guides
	Stainless steel back enclosure panel Casters
	Field stacking kit
	Extra oven racks - standard and deep depth

## For Gas Ovens Only

lockable clasp

Extended warranty

48" flexible disconnect, with restraining device

Prison package - tamper proof screws, lexan hinged covers with

- Down draft hood
- □ Flue deflector
- Common gas manifold

## For Electric Ovens Only

☐ High voltage - 380/415/440/480

## AGENCY LISTINGS:





DUKE MANUFACTURING CO. 2305 N. Broadway St. Louis, MO 63102

800.735.3853 Toll Free 314-231-1130 In Missouri 314.231.5074 Fax www.dukemfg.com

## SHORT FORM SPECIFICATIONS:

**Duke Convection Ovens - Accessories and Options.** Three (3) control panels for electric 613, 613Q & 59-E series ovens, 2 oven control panels for gas 613 & 613Q series oven. Only "V" oven controls for E101 and E102 series ovens. Baking Station and Baking Centers available with "XX" and "ZZ: control panels. See above for specific options regarding gas and electric convection ovens.

## DUKE CONVECTION OVENS ACCESSORIES AND OPTIONS

## **OVEN CONTROLS:**

- "V" Basic snap action thermostat (200° 500°F), 60 minute electric dial timer with continuous sounding buzzer, 2-speed fan
- "XX" Solid state digital time and temperature controls, 12-hour countdown timer, **Cook and Hold** feature, 2-speed fan, Pulse fan capability
- "ZZ" 10 programmable menu buttons, 5-rack ID timers, computerized digital time and temperature controls, Cook and Hold feature, 2-speed fan, Pulse Fan capacity







**ZZ** Control



XX Control



DUKE MANUFACTURING CO. 2305 N. Broadway St. Louis, MO 63102

800.735.3853 Toll Free 314.231.5074 Fax www.dukemfg.com