

"Your Solutions Partner"

Specifications

F.O.B Sedalia, Missouri 65301



OPTIONS:

- Stainless steel interior
- Stainless steel back enclosure panel
- Seismic feet
- ☐ 48" flexible disconnect, w/restraining device
- Down draft hood
- Common gas manifold
- Double stack shipped assembled
- ☐ Flue deflector
- Casters
- Porcelain drip tray
- Prison package tamper proof screws, lexan hinged cover with lockable clasp
- Extended warranty

AGENCY LISTINGS:



DUKE MANUFACTURING CO. 2305 N. Broadway St. Louis, MO 63102

800.735.3853 Toll Free 314-231-1130 In Missouri 314.231.5074 Fax www.dukemfg.com

Approv	al Stam	p(s):		

PRODUCT I	INFORMATION:	
PROJECT:		
ITEM:		
QUANTITY:		

MODEL:

Duke Convection Ovens Double Section - Standard Depth - Gas

□ **613-G2** Double section, standard depth

STANDARD FEATURES:

- 6 racks/13 rack positions
- Porcelain interior finish
- 65/35 stainless steel doors chain driven
- Double pane glass in 65 door
- 8" angular stainless steel legs/adjustable feet

OVEN SECTION:

- Stainless steel front, sides and top
- 1-1/2" insulation on bottom, sides and back
- 3" insulation on top

OVEN CONTROLS:

- "V" Basic snap action thermostat (200°- 500°F), 60 minute electric dial timer with continuous sound buzzer, 2-speed fan
- "XX" Solid state digital time and temperature controls, 12-hour countdown timer, Cook and Hold feature, 2-speed fan, Pulse fan capability

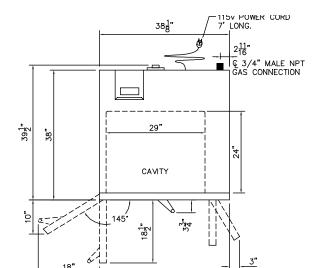
SHORT FORM SPECIFICATIONS:

Duke Convection Ovens - Gas - Double Section - Standard

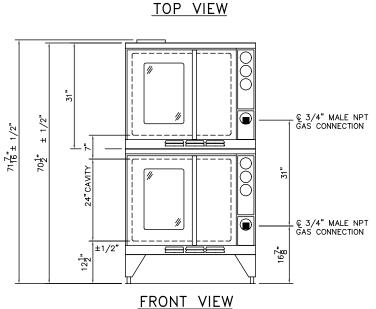
Depth. Front, sides, top, door, interior door liners and door gaskets shall be constructed of stainless steel. 20% larger interior cavity than industry standard. Porcelain interior finish, with 6 racks and 13 rack positions, and 7/8" coved corners. Unit shall have independently opening doors and 8" angular stainless steel legs with adjustable feet. Two speed blower motor. Unit shall have 65/35 stainless steel doors with double pane glass in 65 door. Doors shall be mounted on full length solid steel shafts and bronze bushings. Interior lighting to be (2) 50 watt, 155v bulbs. Bottom, sides and back shall be fully insulated with 1-1/2" thick insulation, top to have 3" thick insulation. Units shall have 40,000 BTU input, electronic pilot relight systems. 1/2 HP two speed blower motor, 115v, ON-OFF-COOL Down switch, manual gas shut-off on control panel. Built-n gas pressure regulator. Overall dimensions of unit shall be: 70-1/2" height, including 8" legs, 38" width, depth of 39-1/2" and cavity dimensions of 29"W x 24"H x 24"D.

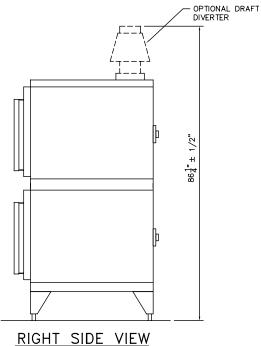
DUKE CONVECTION OVENS DOUBLE SECTION - GAS - STANDARD DEPTH

☐ 613-G2 Double section, standard depth



Gas Specifications				
	BTU/Hour			
613-G2	40,000			
Regulated ga	Regulated gas pressure required 3.5" WC natural /10" WC propane			
Combustible surface clearance - 1" side, 1" rear, 6" floor				
■ - Gas connection				
3/4" Gas connection				
Electrical requirements: 3.5 Amps/ 115V				
Standard 115V units supplied with 5' cord and plug				





DIMENSIONS: FREIGHT CLASS: 85

	Depth Height front view Width top view		•	Cube ft. Weigh		ight			
Model	in	cm	in.	cm	in.	cm	crated	lbs	kg
613-G2	39-1/2	100.3	38	96.5	70-1/2	179.1	69.7	1080	491.0

Specify gas type

Specify altitude over 2000 feet

DUKE MANUFACTURING CO. 2305 N. Broadway St. Louis, MO 63102



800.735.3853 Toll Free 314.231.5074 Fax www.dukemfg.com



"Your Solutions Partner"

Specifications

F.O.B Sedalia, Missouri 65301



V Control



ZZ Control



XX Control

Approval Stamp(s):

	CT INFORMATION:
ITEM: QUANT	ITY:
MODEL	
	Convection Ovens
	sories and Options
OVEN C	ONTROLS:
	"V" - Basic snap action thermostat (200° - 500°F), 60 minute electric dial timer with continuous sounding buzzer, 2-speed fan
	"XX" - Solid state digital time and temperature controls, 12-hour countdown timer, Cook and Hold feature, 2-speed fan, Pulse fan capability
•	TIONS:
For	Gas and Electric Convection Ovens Stainless steel interior
	Open leg base, stainless steel, w/rack guides
	=
	Stainless steel back enclosure panel Casters
	Field stacking kit
	Extra oven racks - standard and deep depth

For Gas Ovens Only

lockable clasp

Extended warranty

48" flexible disconnect, with restraining device

Prison package - tamper proof screws, lexan hinged covers with

- Down draft hood
- □ Flue deflector
- Common gas manifold

For Electric Ovens Only

☐ High voltage - 380/415/440/480

AGENCY LISTINGS:





DUKE MANUFACTURING CO. 2305 N. Broadway St. Louis, MO 63102

800.735.3853 Toll Free 314-231-1130 In Missouri 314.231.5074 Fax www.dukemfg.com

SHORT FORM SPECIFICATIONS:

Duke Convection Ovens - Accessories and Options. Three (3) control panels for electric 613, 613Q & 59-E series ovens, 2 oven control panels for gas 613 & 613Q series oven. Only "V" oven controls for E101 and E102 series ovens. Baking Station and Baking Centers available with "XX" and "ZZ: control panels. See above for specific options regarding gas and electric convection ovens.

DUKE CONVECTION OVENS ACCESSORIES AND OPTIONS

OVEN CONTROLS:

- "V" Basic snap action thermostat (200° 500°F), 60 minute electric dial timer with continuous sounding buzzer, 2-speed fan
- "XX" Solid state digital time and temperature controls, 12-hour countdown timer, **Cook and Hold** feature, 2-speed fan, Pulse fan capability
- "ZZ" 10 programmable menu buttons, 5-rack ID timers, computerized digital time and temperature controls, Cook and Hold feature, 2-speed fan, Pulse Fan capacity







ZZ Control



XX Control



DUKE MANUFACTURING CO. 2305 N. Broadway St. Louis, MO 63102

800.735.3853 Toll Free 314.231.5074 Fax www.dukemfg.com