

"Your Solutions Partner"

Specifications

F.O.B Sedalia, Missouri 65301



DK-HCM36

OPTIONS:

- □ Cabinet base TST-46
- $\hfill\square$ Full front glass, fixed closure

PRODUCT INFORMATION:

Approval Stamp(s):

MODEL:

Hot/Cold Merchandiser

DK-HCM36

GENERAL:

- Drop-in design
- Curved, full glass window
- 180 panoramic view
- Self-contained lighting
- Hot and cold over/under design
- Operator controlled access

HEAT COMPARTMENT:

- Rear door for hot food access
- Convection air flow for even heat distribution
- Menur card holder
- Removable wire shelf

COLD COMPARTMENT:

- Angled display shelf
- Menu card holder
- 8" deep stainless steel liner and brass drain
- Self-contained system, 120 volts, R134A refrigerant

CONTROLS:

- Hot: On-Off switch and thermostat
- Cold: On-Off switch and thermostat

AGENCY LISTINGS:



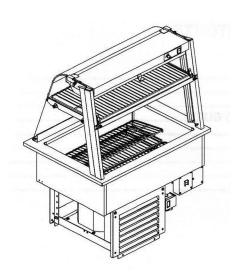
DUKE MANUFACTURING CO. 2305 N. Broadway St. Louis, MO 63102

800.735.3853 Toll Free 314.231-1130 In Missouri 314.231.5074 Fax www.dukemfg.com

SHORT FORM SPECIFICATIONS:

Duke - Hot/Cold Merchandiser Units. Units to have both hot and cold sections. Hot section to have convection air flow system for even heat distribution, with clear panel assembly for ease in merchandising. Hot section to be supplied with thermostat and power switch on operator's side. Rear door for hot food section. Unit shall have angle display shelf in cold section with vents in rear for compressor air flow. Adjustable cold thermostat located on operator's side, with a refrigeration power switch on same side. Menu card holders on both top hot and bottom cold sections. Unit to have lgihts in both sections for product display.

A.I.A. File No. 35-C-13



DUKE HOT/COLD MERCHANDISER

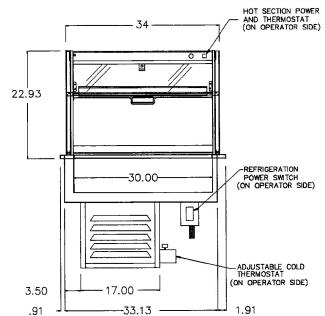
DK-HCM36

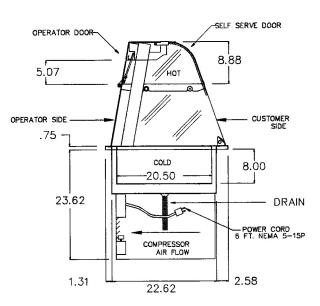
LEGEND
- ELECTRICAL CONNECTION



DUKE DROP-IN HOT/COLD MERCHANDISER

A.I.A. File No. 35-C-13





DIMENSIONS:

	Countertop Length		Countertop Width		Height - from Countertop		Cube ft.	Wei	ght
Model	in.	cm	in.	cm	in.	cm	Crated	lbs.	kg
DK-HCM36	36"	91.4	26-1/2	67.3	23	58.4	35.4	197	89.0

	Heated Compartment				
	Le	ngth	Width		
Model	in.	cm	in.	cm	
DK-HCM36	28	71.1	16	40.6	

ELECTRICAL SPECIFICATIONS:

Model	120Volt w/6' cord
DK-HCM36	11.5 Amps

DUKE MANUFACTURING CO.

2305 N. Broadway St. Louis, MO 63102 800.735.3853 Toll Free

"Your Solutions Partner"

314.231.1130 In Missouri 314.231.5074 Fax www.dukemfg.com

01/07