# Duke **Specifications**

F.O.B. Sedalia, Missouri 65301



ES-7201A

#### OPTIONS:

- Stainless steel feet - ES-SS-FT
- Casters, swivel, two w/locks, 5" diameter, rubber tires CAWT
- Casters, swivel, two w/locks, 5" diameter, polyurethane tires - CAWT
- Cutting board, white polycarbonate
- Special height cutting board

#### AGENCY LISTING:



DUKE MANUFACTURING CO. P. O. Box 5426 St. Louis, MO 63147-0230

800.735.3853 Toll Free 314.231.1130 In Missouri 314.231.5074 Fax www.dukemfg.com



## "Your Solutions Partner"

#### PROJECT INFORMATION:

PROJECT: ITEM:

QUANTITY:

#### MODEL:

#### **Aerohot Worktables Equipment Stands**

ES-7201A	30" top width, S/S top, galv. undershelf, legs & feet
ES-7201A	36" top width, S/S top, galv. undershelf, legs & feet
ES-7202A	30" top width, S/S top, undershelf, legs & feet
ES-7202A	36" top width, S/S top, undershelf, leas & feet

36" top width, S/S top, undershelf, legs & feet ES-7202A

#### TOP:

- 14 gauge, 300 Series stainless steel
- Edges down 1-1/2" at 90° on operator's side 1-1/2" up at 90° on rear & both ends
- Reinforced w/heavy gauge galvanized hat channels full length of top Vinyl cushion between channels and underside of top for sound-deadening

#### LEGS:

- Heavy gauge hat channels
- 1-5/8" OD 16 gauge galvanized OR S/S tubular legs
- Adjustable bullet feet plastic for galv. legs/stainless steel for S/S legs
- Heavy gauge leg sockets

#### CARVING BOARD:

- Hardwood 10" wide x 1-1/8" thick x length of stand
- Heavy duty brackets - 3/4" square tubing
- Removable without use of tools
- 72" or longer carving boards to have center support

### ADJUSTABLE UNDERSHELF:

- Heavy gauge galvanized OR S/S
- Die-formed corners in reinforced castings
- Set screws to lock in place

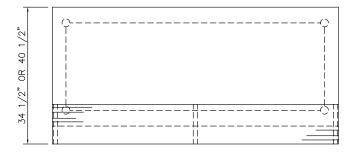
### SHORT FORM SPECIFICATIONS:

Duke Aerohot Worktables - Equipment Stands. Top shall be constructed of 14 gauge, 300 Series stainless steel with edge on operator's side turned down 1-1/2" at 90°. The rear edge and both ends to be turned up 1-1/2" at 90°. Top reinforced with heavy gauge galvanized hat channels running full length of top. Top sound deadened with vinyl cushion between channels and underside of top. Body to have heavy gauge leg sockets welded securely to hat channels and designed to provide maximum rigidity to the 1-5/8" OD, 16 gauge galvanized OR stainless steel tubular legs fitted with adjustable bullet feet of like material. Equipment stands 72" and longer will have six legs. A hardwood carving board 10"W x 1-1/8" thick by length of stand shall be mounted on heavy duty brackets of 3/4" square tubing bolted to top, and flush with end of table. The carving board is removable without the use of tools. 72" or longer carving board to have center support. The adjustable undershelf shall be constructed of heavy gauge galvanized OR heavy gauge stainless steel with dieformed corners to form a tight sanitary contact with legs and lock in place with set screws to any height user desires. If shelf is adjusted to less than 6" from floor, unit will not be NSF approved.



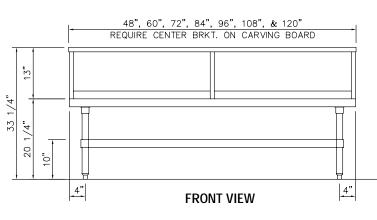
AEROHOT WORKTABLES EQUIPMENT STANDS

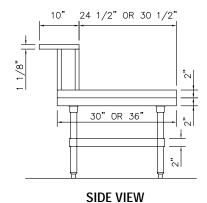
ES-7201A	30" top width, S/S top, galv. undershelf, legs & feet
ES-7201A	36" top width, S/S top, galv. undershelf, legs & feet
ES-7202A	30" top width, S/S top, undershelf, legs & feet
ES-7202A	36" top width, S/S top, undershelf, legs & feet



When specifying, use model number and length + width. Examples: **ES7201A-7230 or ES7202A-6036** 







## DIMENSIONS:

Stainless Top, Galvanized Adjustable Undershelf, Galvanized Legs and Feet.

Model	Top Width		Unit Height		Cube Feet Crated							
No.	in.	cm	in.	cm	48″ 121.9 cm	60" 152.4 cm	72″ 182.9 cm	84" 213.4 cm	96" 243,8 cm	108″ 274.3 cm	120″ 304.8 c m	
ES-7201A	30	76.2	33-1/4	84.5	32.7	40.5	48.4	56.2	64.1	71.9	79.7	
ES-7201A	36	91.4	33-1/4	84.5	38.8	48.1	57.4	66.8	76.1	85.4	94.7	

Stainless Top, Stainless Steel Adjustable Undershelf, Legs and Feet.

Model	Top Width		Unit Height		Cube Feet Crated							
No.	in.	cm	in.	cm	48″ 121.9 cm	60″ 152.4 cm	72″ 182.9 cm	84" 213.4 cm	96" 243,8 cm	108″ 274.3 cm	120″ 304.8 c m	
ES-7202A	30	76.2	33-1/4	84.5	32.7	40.5	48.4	56.2	64.1	71.9	79.7	
ES-7202A	36	91.4	33-1/4	84.5	38.8	48.1	57.4	66.8	76.1	85.4	94.7	

Weight: Approximately 12 lbs. per square foot.



DUKE MANUFACTURING CO. P. O. Box 5426 St. Louis, MO 63147-0230

800.735.3853 Toll Free 314.231.1130 In Missouri 314.231.5074 Fax www.dukemfg.com Freight Class: 70

Freight Class: 70

10/99