
Duke Specifications

F.O.B. St. Louis, Missouri 63102



Wall Rack Shelf

MODIFICATIONS:

- ☐ Drainhole (for both units) **DH-1**
- ☐ Flanged feet (for tables with casters **SK-19**
- ☐ Stainless steel welded lengthwise crossrail (both units) **SK-58**
- Casters (for tables with legs) STC-1

Special modifications may be added; consult the Accessories and Modifications specification sheet.

AGENCY LISTING:



DUKE MANUFACTURING CO. 2305 N. Broadway St. Louis, MO 63102

800.735.3853 Toll Free 314.231.1130 In Missouri 314.231.5074 Fax www.dukemfg.com



PROJECT INFOR	MATION:
PROJECT:	
ITEM:	
QUANTITY:	

MODEL:

Duke Dishtables Rack Shelves

Wall Mounted Rack Shelves

Solid	<u>Tubular</u>	<u>Length</u>
SD-1	□ TD-1	21" length
SD-2	□ TD-2	42" length
SD-3	□ TD-3	63" length
SD-4	□ TD-4	84" length
	□ TD-5	Table Mounted

Solid Shelf -

SHELF:

- 16 gauge, 300 Series stainless steel
- 1-1/4" rolled rim 2" high on rear and sides
- Open corners

WALL BRACKETS:

- 14 gauge stainless steel
- Sloped at 30° angle

Tubular Shelf -

SHELF:

■ 16 gauge stainless steel 1-5/8" OD tubing

WALL BRACKETS:

■ 14 gauge stainless steel

SHORT FORM SPECIFICATIONS:

Duke Aerohot Dishtables - Wall Mounted Rack Shelf.

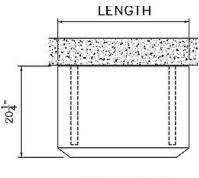
Solid Shelf to be constructed of 16 gauge, 300 Series stainless steel with 1-1/4" rolled rim on front and straight 2" high rim on rear and sides. Open corners on shelf. Brackets to be of 14 gauge stainless steel, sloped at a 30° angle.

Tubular Shelf to be constructed of 16 gauge stainless steel formed into 1-5/8" OD tubing mounted on 14 gauge stainless steel brackets.

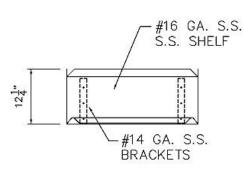


DUKE DISHTABLES
Rack Shelves Wall Mounted Rack Shelves

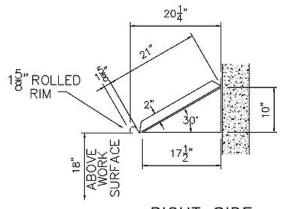
<u>Solid</u>	<u>Tubular</u>	<u>Length</u>
SD-1	□ TD-1	21" length
SD-2	□ TD-2	42" length
SD-3	□ TD-3	63" length
SD-4	□ TD-4	84" length
	□ TD-5	Table Mounted



TOP VIEW



FRONT VIEW



RIGHT SIDE

Wall Mounted Rack Shelves

SOLID DESIGN					TUBULAR DESIGN						
Model	Length W		Wei	eight Cube			Length		Weight		Cube
	in.	cm	lbs.	kg	ft. crated	Model	in.	cm	lbs.	kg	ft. crated
SD-1	48	121.9	80	36.3	1.0	TD-1	21	53.3	15	6.8	1.0
SD-2	60	152.4	95	43.1	2.0	TD-2	42	106.7	23	10.5	2.0
SD-3	72	182.9	110	49.9	4.0	TD-3	63	160.0	30	13.6	4.0
SD-4	96	243.8	140	63.5	5.0	TD-4	84	213.4	38	17.3	5.0
				TD-5	Table	Mounted					



DUKE MANUFACTURING CO. 2305 N. Broadway St. Louis, MO 63102

800.735.3853 Toll Free 314.231.1130 In Missouri 314.231.5074 Fax www.dukemfg.com 8/00