Spec-Bar[®] Two-Compartment Sinks



Specification Sheet

Short Form Specifications

Eagle Spec-Bar® Two Compartment Bar Sink, model ______. Heavy gauge type 304 stainless steel sink bowls, body, legs, leg channels and cross rails. Two 10" x 14" x 9½" deep stainless steel drawn sink bowls with drains and standpipe overflows. T&S splash-mounted faucet. Stainless steel adjustable bullet feet.



#B2-2-19 sink

Options / Accessories

EAGLE GROUP 100 Industrial Boulevard, Clayton, DE 19938-8903 USA Phone: 302-653-3000 • Fax: 302-653-2065 www.eaglegrp.com

Foodservice Division: Phone 800-441-8440 MHC/Retail Display Divisions: Phone 800-637-5100

For custom configuration or fabrication needs, contact our **SpecFAB® Division**. Phone: 302-653-3000 • Fax: 302-653-3091 • e-mail: specfab@eaglegrp.com

EG40.37	Rev.	04/11

AUTOQUOTES

Project No.: .	
, S.I.S. No.: .	
0	

Spec-Bar[®] Two-Compartment Sinks

MODELS: Description: Description: Description: MODELS: Description: MODELS: Description: MODELS: Description: Descript

Item No.: ____

Design and Construction Features

- Body, legs and crossbracing constructed of type 304 stainless steel for strength and corrosion resistance.
- Back, backsplash, sides, bottom, front panel and bowls are constructed of 20 gauge stainless steel.
- Leg channels, legs and crossbracing are 16 gauge stainless steel.
- Legs are 1%" (41mm)-diameter, with stainless steel adjustable bullet feet.
- Sink bowl is 10" x 14" x 9½" (254 x 356 x 241mm) deep.
- Both models have splash-mounted T&S faucet on 4" (102mm) centers, with ½" (13mm) NPT inlet.
- Hot and cold water connections required.

Certifications / Approvals

NSF

• Drains are 1½" (38mm) I.P.S. threaded with nut and washer.

Eagle Foodservice Equipment, Eagle MHC, SpecFAB®, and Retail Display are divisions of Eagle Group. ©2011 by the Eagle Group

Spec sheets available for viewing, printing or downloading from our online literature library at www.eaglegrp.com

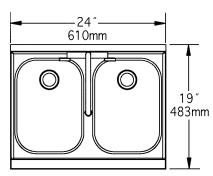
Spec-Bar® Two-Compartment Sinks



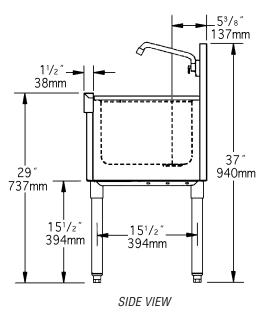
Item No.:	
Project No.:	
S.I.S. No.:	

Spec-Bar® Two-Compartment Sinks

19" (483mm)-wide Sink



TOP VIEW



	width	length	weight
model #	in. mm	in. mm	lbs. kg
B2-2-19	19″ 483	24″ 610	50 22.7

EAGLE GROUP

100 Industrial Boulevard, Clayton, DE 19938-8903 USA Phone: 302-653-3000 • Fax: 302-653-2065 www.eaglegrp.com

Foodservice Division: Phone 800-441-8440 MHC/Retail Display Divisions: Phone 800-637-5100

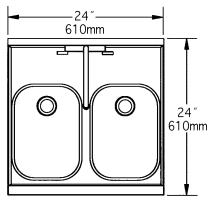
	Prin	ted	in	U.S.A.
		_		-



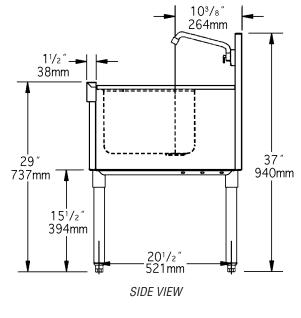
Spec sheets available for viewing, printing or downloading from our online literature library at www.eaglegrp.com

Although every attempt has been made to ensure the accuracy of the information provided, we cannot be held responsible for typographical or printing errors. Information and specifications are subject to change without notice. Please confirm at time of order.

24" (610mm)-wide Sink



TOP VIEW



	width	length	weight	
model #	in. mm	in. mm	lbs. kg	
B2-2-24	24″ 610	24″ 610	55 24.9	