2200 Series Cocktail Units



# **Specification Sheet**

## **Short Form Specifications**

Eagle 2200 Series Cocktail Unit, model

Top, front, backsplash and ice bin to be heavy gauge type 304 stainless steel. Fabricated ice bin is fully insulated, with 1% drain and plastic bottle holders. 1% O.D. galvanized tubular legs with adjustable bullet feet.

Eagle 2200 Series Cocktail Unit with Sealed-In Cold Plate, model \_\_\_\_\_\_. Top, front, backsplash and ice bin to be heavy gauge type 304 stainless steel. Fabricated ice bin is fully insulated, with sealed-in 7-circuit cold plate and 1%" drain. 1%" O.D. galvanized tubular legs with adjustable bullet feet.



model #B2CT-22 cocktail unit

### **Options / Accessories**

□ Stainless steel leg kits (see below)

Item No.:	
Project No.:	
S.I.S. No.:	

# 2200 Series Cocktail Units

MODELS:		
□ <i>B2CT-22</i>	□ <i>B3CT-22</i>	□ <i>B40CT-22</i>
□ <i>B2CT-22-7</i>	□ <i>B3CT-22-7</i>	□ <i>B40CT-22-7</i>
□ <i>B2CT-12D-22</i>	□ <i>B3CT-12D-22</i>	□ <i>B40CT-12D-22</i>
□ <i>B2CT-12D-22-7</i>	□ <i>B3CT-12D-22-7</i>	□ <i>B40CT-12D-22-7</i>
□ <i>B2CT-16D-22</i>	□ <i>B3CT-16D-22</i>	□ <i>B40CT-16D-22</i>
□ <i>B2CT-16D-22-7</i>	□ <i>B3CT-16D-22-7</i>	□ <i>B40CT-16D-22-7</i>

### **Design and Construction Features**

- Bullnose front edge.
- All units are modular, allowing for custom configurations using standard components.
- Type 304 stainless steel front.
- Insulated fabricated ice bins.
- Ice bins are 8", 12", or 16" deep (203, 305, or 406mm) .
- Bottom, back panels, and ends are galvanized steel.
  Six-bottle capacity on B2CT models;
- Eight-bottle capacity on B3CT and B40 models.
- 1½" (38mm) NPT drain.
- B3 and B40 models are NSF-approved.
- Post-mix cold plates: aluminum casting with seven stainless steel beverage grade tubing circuits. Post-mix cold plates are mounted flush with interior bottom of bowl for easy cleaning and maximum efficiency. Drain is ½" (13mm) NPT and located in center of post-mix cold plate. ¼" (6mm) 0.D. tubing beverage connection provided. Foam insulation provides support for cold plates.
- Front-to-back is 24" (610mm).

NSF

Optional Stainless Steel Leg Kits for Cocktail Units						
add suffix #	description					
-SL	stainless steel leg assemblies					
-SLF	stainless steel leg assemblies & stainless steel feet					
-SLG	stainless steel leg assemblies & stainless steel gussets					
-SLGF	stainless steel leg assemblies, stainless steel feet & gussets					

### EAGLE GROUP

100 Industrial Boulevard, Clayton, DE 19938-8903 USA Phone: 302-653-3000 • Fax: 302-653-2065 www.eaglegrp.com

Foodservice Division: Phone 800-441-8440 MHC/Retail Display Divisions: Phone 800-637-5100

For custom configuration or fabrication needs, contact our **SpecFAB® Division**. Phone: 302-653-3000 • Fax: 302-653-3091 • e-mail: quotes@eaglegrp.com

Certifications / Approvals **AUTOQUOTES** 



EG40.09 Rev. 02/13

Spec sheets available for viewing, printing or downloading from our online literature library at www.eaglegrp.com

Eagle Foodservice Equipment, Eagle MHC, SpecFAB®, and Retail Display are divisions of Eagle Group. ©2013 by the Eagle Group

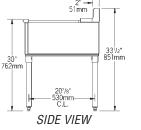
**2200 Series Cocktail Units** 

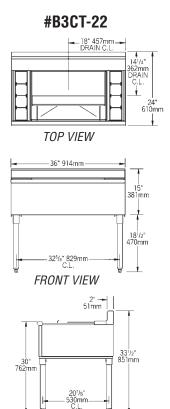


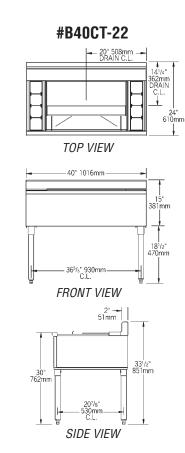
Item No.:	
Project No.:	
S.I.S. No.:	

# 2200 Series Cocktail Units

**#B2CT-22** 







Units wit Cold Pla	ate ship	oping ght *	Units w Post-Mix Co	ld Pl ship	ate* oping ight *	wi	dth	len	gth		bin		ce acity
model #	lbs.	kg	model #	lbs.	kg	in.	mm	in.	mm	in.	mm	lbs.	kg
B2CT-22	56	25.4	B2CT-22-7	133	60.3	24″	610	24″	610	8″	203	63	28.6
B2CT-12D-22	59	26.8	B2CT-12D-22-7	137	62.1	24″	610	24″	610	12″	305	94	42.6
B2CT-16D-22	61	27.7	B2CT-16D-22-7	141	64.0	24″	610	24″	610	16″	406	125	56.7
B3CT-22**	71	32.2	B3CT-22-7**	153	69.4	24″	610	36″	914	8″	203	63	28.6
B3CT-12D-22**	75	34.0	B3CT-12D-22-7**	159	72.1	24″	610	36″	914	12″	305	94	42.6
B3CT-16D-22**	78	35.4	B3CT-16D-22-7**	163	73.9	24″	610	36″	914	16″	406	125	56.7
B40CT-22**	88	39.9	B40CT-22-7**	173	78.3	24″	610	40″	1016	8″	203	74	33.6
B40CT-12D-22**	92	41.7	B40CT-12D-22-7**	177	80.3	24″	610	40″	1016	12″	305	110	49.9
B40CT-16D-22**	95	43.1	B40CT-16D-22-7**	181	82.1	24″	610	40″	1016	16″	406	146	66.2

SIDE VIEW

\* Units with cold plate shipped wooden-crated.

\*\* Includes stainless steel sliding cover.

#### EAGLE GROUP

100 Industrial Boulevard, Clayton, DE 19938-8903 USA Phone: 302-653-3000 • Fax: 302-653-2065 www.eaglegrp.com

Foodservice Division: Phone 800-441-8440 MHC/Retail Display Divisions: Phone 800-637-5100 Printed in U.S.A. ©2013 by Eagle Group **Rev. 02/13** 

Spec sheets available for viewing, printing or downloading from our online literature library at www.eaglegrp.com

Although every attempt has been made to ensure the accuracy of the information provided, we cannot be held responsible for typographical or printing errors. Information and specifications are subject to change without notice. Please confirm at time of order.